Reel Catalog Hose, cord and cable reels





reelcraft.com



Why use hose reels?

Why use hose reels? Because they make hose handling more efficient and safer. Your hoses, cables and cords will last up to five times longer. You will improve hose management, which decreases labor costs. Your chances of injuries from tripping hazards will decrease, which saves lost work time, medical bills and higher insurance. You also save the expense and time to replace expensive hoses, cables and cords that get run over by fork lifts and other vehicles.



Five reasons why hose reels add value



Improve efficiency Hoses, cable and cords are where you want/need them.



Increase safety Reduce tripping accidents and lost work time.



Minimize leakages Reduce costs of air and water leakages.



Reduce hose wear Hose and cord on reels can last up to five times longer.



Increase productivity No more tangled hoses improves efficiency.



Series 9000 - Photo courtesy of Neal Asphalt Sealcoating Equipment



Series 30000 - Photo courtesy of 1st Attack Engineering

OSHA says reduce your trips and falls

"There are many situations that may cause slips, trips and falls. The controls needed to prevent these hazards are usually obvious, but too often ignored, such as... coiling up extension cords, lines and hoses when not in use and keeping electrical and other wires out of the way." OSHA's "Fall Prevention Tips" include, "Practice good housekeeping. Keep cords, welding leads and air hoses out of walkways or adjacent work areas."

Source: www.osha.gov

Same-day quick ship program offers fastest service

Because we are centrally located in the US and have three North American warehouses, upon request, we can quickly ship our standard products the same day for domestic orders of ten or fewer standard models. Orders must be received by 11:30 am Eastern Time. Look for the shipping icons in this catalog for designated models. For the most current list of Quick Ship reels, please visit <u>www.reelcraft.com</u>.



Two Year Limited Warranty and Return Policy

Reelcraft now offers a <u>two</u>-year limited warranty. All reels manufactured by Reelcraft Industries, Inc. are warranted to be free of defects due to faulty material or workmanship for 24 months from date of shipment. Exception: LD, LG, LH cord reels - 1 year; hose and light bulbs - 6 months. Normal wear and tear is not considered a defect in material or workmanship. For complete warranty information, online warranty registration and return information please visit www.reelcraft.com or call Reelcraft's Customer Service Department toll-free at 1-855-634-9109.

*Please refer to the online catalog for the most current and up-to-date product information.



Reelcraft: Better by Design

Reelcraft's reels are better by design because of our lasting commitment to excellence. Our engineering team is well known for designing durable, high quality products. Our standard features include durable, corrosion-resistant powder coat paint, multi-position guide arms for versatile mounting options and heavy-duty, reinforced steel stampings for

Ó

to

increased strength. Our reels are permanently factory-lubricated for a long, trouble-free service life. All of these features, and many more, add up to make "The Reelcraft Difference."

Reinforced Steel

The steel-stamped guide arm is reinforced to reduce bending due to angular pull.

Improved Connection

The elongated brass connector and proprietary adhesion process provide a better crimp to the hose.

Stress-Free Swivel

Our full-flow design combines the highest grade seal design with supporting bearing surfaces to insure the longest possible life.

Corrosion-Resistant

Steel components are individually powder coated to virtually eliminate corrosion.

Long Service Life

Field-proven swivel assures long service life.

Kinkless Hose

High quality PVC hose is specially blended for use on reels

Sealed Connection Points

Swivel and hose inlet connections seal against leaks

Adjustable Guide Arm

Multiple guide arm positions provide versatile uses and easier field adjustment

Trouble-Free Performance

Fewer components increase the service life of the reel and improve performance

Additional Considerations:

A flexible connection between the reel and the source of supply is required to prevent possible misalignment and binding. Non-flexible connections will void_ the warranty. The pressure rating of inlet hose must be equal or greater than the rating of the reel.

Shown: 7850 OLP

for protection against the

Long Life Drive Spring

Drive mechanism is enclosed

environment. Declutching arbor virtually eliminates possibility of spring damage due to reverse winding of reel spool.

Robust Latch

Wide profile combined with special spring assures maximum service life.

Structural Strength

Welded heavy gauge steel frame includes a robotically welded base with stiffening ribs for lighter weight, yet stronger components for ease of handling and installation.

Easy to Mount

Attaches to most structurally sound surfaces. Edges are curved for safety.

Finish with Quality

Our components undergo a special fivestage cleaning process and are individually powder-coated for the highest quality paint adhesion. Excess powder is reclaimed to be environmentally friendly.

To place an order, please advise:

- 1. Model number.
- 2. Product to be handled such as air, oil, water, etc.
- 3. Maximum operating pressure in P.S.I.
- 4. Maximum operating temperature in degrees Fahrenheit.
- 5. Hose inside and outside diameters and length.

COPYRIGHT NOTICE

All rights reserved. No part of the material protected by this copyright may be reproduced or utilized in any form or by any means, electronic or mechanical, including photocopying, recording, broadcastling or by any other information storage and retrieval Installation height, especially if more than 16 feet.

system without written permission from Reelcraft Industries. Inc.

Reelcraft, Work Smarter, Nordic, Hose Boss, Safe-T-Reel, Better

by Design, Built Better to Perform Better and Rely on Reelcraft

are the trademarks and service marks of Beelcraft Industries. Inc

registered in the United States and/or other jurisdictions. You shall

6.

 Desired guide arm position by adding one of the suffixes to the model number. Example: 5635 OLP<u>SW</u> for side wind.

> not display, disparage, dilute or taint our trademarks and service marks, or use our marks in such a way that would misrepresent the identity of the owner.

> All other trademarks, service marks or registered trademarks appearing on these pages are the trademarks or service marks of

Accessories

Reels ordered with hose and bumper are assembled complete and ready to install. Order bumpers separately for reels without hoses.

Additional questions? Please visit our website or call for assistance. For more than 40 years, our specialty is offering hose handling solutions.

their respective owners. Super Swivel, Full Circle swivel, Viton, Quiet Speed, Buna, Push Lok, Stubby and Stubby II are not owned by Reelcraft Industries, Inc.



Table of Contents

Reel Series		Page	Reel Series		Page
Series RT	1/4", 3/8", 1/2" I.D.	8	Fuel & Grounding Reels	3/4", 1", 1 ¹ /4", 1 ¹ /2" I.D.	18
Series 4000, 5000 & 5005	1/4", 3/8", 1/2" I.D.	9	Stainless Steel Reels	1/4", 3/8", 1/2", 3/4", 1" I.D.	19
Series 7000	1/4", 3/8", 1/2", 3/4" I.D.	10	Pre-Rinse, Potable Water Reels	3/8", 1/2" I.D.	20
Series DP5000 & DP7000	1/4", 3/8", 1/2" I.D.	11	Series S	1/4", 3/8", 1/2", 5/8" I.D.	21
Series HD70000	3/8", 1/2", 3/4" I.D.	12	Pressure Wash Reels	1/4", 3/8", 1/2" I.D.	22
Series 80000 & D80000	3/8", 1/2", 3/4", 1" I.D.	13	Series CU, CT & CM	3/8", 1/2" I.D.	23
Series SD10000	3/4", 1" I.D.	14	Series H	3/8", 1/2", 3/4" I.D.	24
Series 9000	1/2", 3/4", 1", 1 ¹ /4", 1 ¹ /2" I.D.	15	Series 30000	1/2", 3/4", 1" I.D.	24-26
Series 3100 & 4800	1/2", 3/4", 1", 1 ¹ /4", 1 ¹ /2" I.D.	16	Guide Arm Posi The suffix codes (as indi must be added after the r specify desired guide arr example, 5635 OLP <u>SW</u> c guide arm position. NOT	model number to tion. All oth the TW pos designates side wind Series 4000	10 is shipped in the SW posi- er series reels are shipped in ition unless otherwise specified) and 5000 reels ordered in the n are available in constant
Series TH	1/4", 3/8", 1/2" I.D.	17	reels are shipped in the I		

Customer Service: 1.855.634.9109 All Other Calls: 1.800.444.3134

Table of Contents

Reel Series		Page
Series 1200	1/2", 3/4", 1" I.D.	29
Series 2400	1/2", 3/4", 1" I.D.	30
Series 3900	1", 1 ¹ /4", 1 ³ /8", 1 ¹ /2" I.D.	31
Liquid Propane Reels	1/2", 3/4", 1", 1 ¹ /4", 1 ¹ /2", 2" I.D.	32
Series 3700 & 5900	1 ¹ /2", 2", 2 ¹ /2", 3", 4" I.D.	33
Series 3800	1 ¹ /4", 1 ³ /8", 1 ¹ /2", 2" I.D.	34
universal brackets	op display	

	REELCRAFT
1	
L	Eight reel display stand S602037-1



Three reel tabletop display stand S602155

Reel Series		Page	
Series 6000	1 ³ /8", 1 ¹ /2", 2", 2 ¹ /2", 3" I.D.	35	
Series LD, LG & LH	Light and medium duty cord reels	36	
Series L 4000, L 5000, L 7000 & L 70000	Heavy duty cord reels	37-39	
Series CR	High capacity cable reels	40	
Series 30000	Heavy duty cord and cable reels	41	
Series TW & BA	Welding hose reels	42-43	
Series WC & CEA	Welding cable reels	44	S
Safe-T-Reels	Multiple configurations	- 45	
Series TB & TBL	Tool balancers	46	
Parts & Accessories	Brackets, motors, hose assemblies, etc.	47-50	Ş

Custom Built Reels

Custom Built Reels

Reelcraft's engineered products group custom builds reels to your specifications. Our special engineered products are developed for demanding applications in areas such as marine, military, aviation, hydroseeding, sewer and well cleaning, offshore oil rigs, robotic cable and much

more. We offer flexibility, competitive pricing and a lasting committment to excellence. For more than 25 years, Reelcraft's engineered products group has produced custom products to meet individualized requirements.



Reelcraft's Capabilities

Very few size and weight constraints

We build to meet most extreme size and weight constraints.

Special finishes/paint options

Options include CARC paint, marine grade epoxy, stainless steel, liquid enamel coat paint and powder coat paint in any color.

Various drive types

Manual crank, motorized, spring driven, hand-over-hand and more.

Wide range of pressures

A wide variety of pressure ranges available from 50 to 10,000.

Unique options

Hose Boss rewind assist, tensioning bars, multiple fluid paths, level rewinds and much more.

No minimum quantities

Order from 1 to as many as you need.















Marine grade epoxy

6

Multiple spools

Turn-key solutions

Stainless steel

Multiple fluid paths

Fiber optic cable

Sewer/jetter



Reelcraft's product quality starts with modern engineering techniques for maximum strength through better design, better materials and tested and proven products. We are committed to superior manufacturing processes by producing our steel components from hard tooling (dies) that increase product strength and reliability compared with simply bending metal in press breaks. In addition, we offer more levels of industrial products: Good, Better, Best and Ultimate. Our customers report that superior value is why they choose Reelcraft reels. All of these qualities and more add up to make "The Reelcraft Difference."

Special Powder Coat Paint Colors

Special Powder Coat Paint Colors Customize your reel color with special paint options

Reelcraft is most well-known for its bright red reels, but we also paint secondary colors and special order colors. Reelcraft uses a rigorous cleaning process on raw parts prior to paint. After this process is complete, parts are then coated with a high quality, durable polyester powder coat paint for a uniform, corrosion resistant finish that will last through years of service.

Reelcraft frequently paints secondary colors - white, black, blue and gray. There is no set-up charge for secondary colors, only a variable per unit charge. We thoroughly clean our booths and tools prior to painting special order colors therefore require a one-time set-up charge in addition to the variable per unit charge.



Special Order Colors

We thoroughly clean our booths/tools prior to painting special order colors and thus require a set-up charge in addition to the variable per unit charge. We will gladly paint any color of your choosing. Paint sample match is available. Be aware that special paint may add to lead time.

Large	e Frame R	leels
Gray Primer 26GY	Sunshine Yellow 42YE RAL 1023	Bronze 47BZ
Hunter Green 45GN RAL 6005	Yellow (G) 46YE RAL 1005	Forrest Green 48GN RAL 6008
High Gloss Black 43BK RAL 9005	Burgundy 12BG RAL 3003	Green 20GN

Small Frame Reels



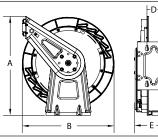


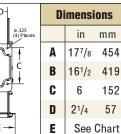
Lightweight, Economical Reels | Series RT



Medium Duty Spring Retractable Reels Air/Water/Oil/Grease - 1/4", 3/8", 1/2" I.D.

Series RT is an economical choice for a medium duty, light weight, spring-driven hose reel for applications that are less demanding, yet require a product that can withstand industrial and commercial use. The industrial-grade drive spring is protected from the environment in a polypropylene spool for longer service life. Guide arm adjusts to seven positions.





mm

454

419

152

57

Nitrogen Reels

RT650-OLPG-20GN



	Model with Hose	Ship We	ping ight	Ho I.I		Hos O.D		Ho Len		**M Press		NPT(M) Hose Outlet	NPT(F) Reel Inlet	Model without hose	Ship We	ping ight	Press	sure		E
		lbs	kg	in	mm	in n	nm	ft	m	psi	bar	in	in	or bumper	lbs	kg	psi	bar	in	mm
	Low Pressure	Air/W	ater	Reels	5 N	laximu	m Te	mper	ature	150 °F	(65°	C) **Maximu	ım working p	pressure at 70 °F	(20 °	°C)				
	RT425-OLP	19	9	1/4	6	.475	12	25	8	300	21	1/4	3/8	RT402-OLP	19	9	300	21	5 ³ /4	146
🔹 💽	RT435-OLP	21	10	1/4	6	.475	12	35	11	300	21	1/4	3/8	RT403-OLP	19	9	300	21	5 ³ /4	146
	RT450-OLP	24	11	1/4	6	.475	12	50	15	300	21	1/4	3/8	RT405-OLP	21	10	300	21	5 ³ /4	146
	RT465-OLP	25	11	1/4	6	.475	12	65	20	300	21	1/4	3/8	RT406-OLP	21	10	300	21	5 ³ /4	146
OS)	RT625-OLP	20	9	3/8	10	.600	15	25	8	300	21	1/4	3/8	RT602-OLP	19	9	300	21	5 ³ /4	146
🔹 💽	RT635-OLP	21	10	3/8	10	.600	15	35	11	300	21	1/4	3/8	RT603-OLP	19	9	300	21	5 ³ /4	146
05	RT650-OLP	27	12	3/8	10	.600	15	50	15	300	21	1/4	1/2	RT605-OLP 🕮	22	10	300	21	61/4	159
QS)	RT825-OLP	26	12	1/2	13	.750	19	25	8	300	21	1/2	1/2	RT802-OLP	23	10	300	21	61/4	159
QS	RT835-OLP	27	12	1/2	13	.750	19	35	11	300	21	1/2	1/2	RT803-OLP	23	10	300	21	61/4	159
- OS	RT850-OLP	37	17	1/2	13	.750	19	50	15	300	21	1/2	1/2	RT805-OLP	25	11	300	21	7 ³ /4	197
	Medium Pressure Oil Reels Maximum Temperature 150 °F (65 °C)																			
[RT625-OMP	27	12	3/8	10	.710	18	25	8	1000	69	3/8	3/8	RT602-OMP	22	10	1000	69	5 ³ /4	146
	RT635-OMP	30	14	3/8	10	.710	18	35	11	1000	69	3/8	3/8	RT603-OMP	22	10	1000	69	5 ³ /4	146
	RT650-OMP	35	16	3/8	10	.710	18	50	15	1000	69	3/8	1/2	RT605-OMP	25	11	1000	69	7 ³ /4	197
	RT825-OMP	31	14	1/2	13	.820	21	25	8	1000	69	1/2	1/2	RT802-OMP	23	10	1000	69	61/4	159
	RT835-OMP	32	15	1/2	13	.820	21	35	11	1000	69	1/2	1/2	RT803-OMP	23	10	1000	69	61/4	159
	High Pressure	Grea	se Re	els	Ma	ximum	Tem	perati	ure 1	50 °F (6	5 °C)									
	RT425-OHP	28	13	1/4	6	.580	15	25	8	5000	345	1/4	3/8	RT402-OHP	22	10	5000	345	5 ³ /4	146
	RT435-OHP	30	14	1/4	6	.580	15	35	11	5000	345	1/4	3/8	RT403-OHP	22	10	5000	345	5 ³ /4	146
	RT625-OHP	30	14	3/8	10	.730	19	25	8	4800	331	3/8	3/8	RT602-OHP	22	10	5000	345	5 ³ /4	146
	RT635-OHP	34	15	3/8	10	.730	19	35	11	4800	331	3/8	1/2	RT603-OHP	22	10	5000	345	6 ¹ /4	159
	RT650-OHP	46	21	3/8	10	.730	19	50	15	4800	331	3/8	1/2	RT605-OHP	25	11	5000	345	7 ³ /4	197
	Low pressure reels furnished standard with PVC hose. Medium pressure reels furnished standard with S.A.E. 100 R1T one wire braid hose or equivalent. High pressure reels furnished standard with S.A.E. 100 R2T two wire braid hose. Reference page 4 for guide arm positions.																			

Available Options









Models listed with an icon can ship same day upon request when the order is received by 11:30 AM Eastern Time for quantities of 10 or fewer.

Indiana Warehouse

🕦 Indiana & California Warehouses

California Warehouse

🝁 Canadian Warehouse

Premium Duty Spring Retractable Reels Air/Water/Oil/Grease - 1/4", 3/8", 1/2" I.D.

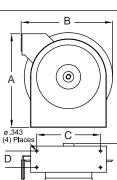
Series 4000, 5000 and 5005 reels are all-steel construction and compact for a wide range of applications with critical space requirements. A full flow shaft and swivel assures maximum product delivery. Guide arm adjusts to two positions.





Air Vend Reels AV4425 OLPBWR

Enclosed Models: Series 5000 E reels are the same as 5000 O reels except E Series reels are fully enclosed. To order, change the model number suffix letter O to E, Example: 5430 OHP becomes 5430 EHP. Add 8 lbs. to open reel weight. Enclosed version is only available for Series 5000 reels (size index 2 reels). Refer to reelcraft.com for dimensional information.



Made

in IIS/

Dimensions - Size Index 2 3 1 4 in mm in mm in mm in mm 127/8 327 143/8 365 175/8 448 175/8 A B 125/8 321 14¹/₄ 362 16³/4 425 16³/4 C 8 203 **9**³/₄ 248 **9**³/₄ 248 9³/4 D **2**¹/₂ 64 **2**¹/₂ 64 **2**¹/₂ 64 **2**¹/₂ E 71/4

448

425

248

64

184



NOTE: See operating instructions for optimum mounting configuration.

Ε 55/8 143 **6**¹/8 156 57/8 149

	Quiet latch with	Ratchet latch with	Ship We	ping ight	Hos I.D		Hos 0.0		Ho Len	se gth	**M Press		NPT(M) Hose Outlet	NPT(F) Reel Inlet	Quiet latch without hose	Ship Wei		Press	sure	Size Index
	Hose	Hose	lbs	kg	in r	nm	in r	nm	ft	m	psi	bar	in	in	or bumper	lbs	kg	psi	bar	#
		e Air/Water Re	els	Ma	ximur	m Te	mpera	ture	150	°F (6	5 °C)	**Ma	aximum work	ing pressu	ire at 70 °F (20 °	C)				
QS	4420 OLP		18	8	1/4	6	.475	12	20	6	300	21	1/4	3/8	4400 OLP ┿ 📖	17	8	500	35	1
	4425 OLP	B4425 OLP	19	9	1/4	6	.475	12	25	8	300	21	1/4	3/8	4400 OLP ┿ 📖	17	8	500	35	1
05	4435 OLP	B4435 OLP	19	9	1/4	6	.475	12	35	11	300	21	1/4	3/8	4400 OLP ┿ 📖	17	8	500	35	1
os	5450 OLP	B5450 OLP	26	12	1/4	6	.475	12	50	15	300	21	1/4	3/8	5400 OLP ┿ 📖	20	9	500	35	2
	4617 OLP		19	9	3/8	10	.600	15	17	5	300	21	1/4	3/8	4600 OLP ┿ 斗	17	8	500	35	1
os	4625 OLP	B4625 OLP	20	9	3/8	10	.600	15	25	8	300	21	1/4	3/8	4600 OLP ┿ 🛤	17	8	500	35	1
OS)	5635 OLP	B5635 OLP	25	11	3/8	10	.600	15	35	11	300	21	1/4	3/8	5600 OLP 🏻 🛤	21	10	500	35	2
QS)	5650 OLP	B5650 OLP	36	16	3/8	10	.600	15	50	15	300	21	1/4	3/8	5605 OLP ┿ 🕮	31	14	500	35	3
QS)	A5825 OLP	B5825 OLP	27	12	1/2	13	.750	19	25	8	300	21	1/2	3/8	A5800 OLP	22	10	500	35	2
os`	A5835 OLP	B5835 OLP	39	18	1/2	13	.750	19	35	11	300	21	1/2	3/8	A5805 OLP	32	15	500	35	3
QS	A5850 OLP	B5850 OLP	41	19	1/2	13	.750	19	50	15	300	21	1/2	3/8	A5806 OLP	35	16	500	35	4
	Medium Pres	sure Oil Reels	s N	laxin	1um T	Temp	peratur	e 210)°F	(99 °	C)									
	5435 OMP	B5435 OMP	31	14	1/4	6	.530	13	35	11	2750	190	1/4	3/8	5400 OMP	23	10	3000	207	2
	5630 OMP	B5630 OMP	31	14	3/8	10	.690	18	30	9	2600	179	3/8	3/8	5600 OMP 🤒	24	11	3000	207	2
	A5825 OMP*	B5825 OMP*	34	15	1/2	13	.820	21	25	8	3250	224	1/2	3/8	A5800 OMP	24	11	3250	224	2
	A5835 OMP	B5835 OMP	42	19	1/2	13	.820	21	35	11	3250	224	1/2	3/8	A5805 OMP	32	15	3250	224	3
	High Pressure Grease Reels Maximum Temperature 210 °F (99 °C)																			
	5430 OHP		30	14	1/4	6	.580	15	30	9	5000	345	1/4	1/4	5400 OHP	23	10	5000	345	2
	5435 OHP	B5435 OHP	39	18	1/4	6	.580	15	35	11	5000	345	1/4	1/4	5405 OHP	33	15	5000	345	3
	5625 OHP	B5625 OHP	32	15	3/8	10	.730	19	25	8	4800	331	1/4	1/4	5600 OHP	26	12	5000	345	2
	*Floor tank mount only - do not mount on ceiling. Low pressure reels furnished standard with PVC hose. Compressed air hoses should not be converted to oxygen service - may cause explosion when 0, mixes with fuel. Medium pressure reels furnished standard with S.A.E. 100 R1T one wire braid hose. High pressure reels furnished standard with S.A.E. 100 R2T two wire braid hose. High pressure reels furnished standard with S.A.E. 100 R1T one wire braid hose. High pressure reels furnished standard with S.A.E. 100 R2T two wire braid hose.																			

hose. Reference page 4 for guide arm positions.



Customer Service: 1.855.634.9109

All Other Calls: 1.800.444.3134





Models listed with an icon can ship same day upon request when the order is received by 11:30 AM Eastern Time for quantities of 10 or fewer. California Warehouse

Indiana Warehouse

Available

Options

Findiana & California Warehouses

Mounting

Brackets

See page 47

🝁 Canadian Warehouse



Heavy Duty Hose Reels | Series 7000



Heavy Duty Spring Retractable Hose Reels

Air/Water/Oil/Grease - 1/4", 3/8", 1/2", 3/4" I.D.

Series 7000 is very robust and ideal for the most demanding applications. The reel's base and guide arm are formed from highgrade steel and engineered with structural forms and gussets to yield the greatest amount of strength. The standard low pressure hose is for air or water service only. The basic reel without hose can be used for air, water or oil. Consult Reelcraft for other products and hoses. Guide arm adjusts to 3 positions.

		Di	mensi	ions	
		700	700	0 E	
		in	mm	in	mm
	A	201/4	514	207/8	530
	B	19 ³ /4	502	211/8	537
Ø.516	C	7 ¹³ /16	198	7 ¹³ /16	198
	D	37/8	98	37/8	98
	E	7	178	75/8	194

For all metric thread connections over 1/2" add the suffix number 70 to indicate BSPT threads - example 7900 OLP70.

Applications

- Industrial
- Automotive service centers
- Transmission shops
- Fleet maintenance facilities
- Pneumatic tools
- Aircraft maintenance
- Tire stores
- Agriculture
- Service trucks
- Wash down



Series 7000 E reels are the same as 7000 O reels except **E Series reels are fully enclosed.** To order, change the model number suffix letter 0 to E. Example, 7650 OHP becomes 7650 EHP. Add 17 lbs. to open reel weight.

	Model with Hose		ping ight	Ho: I.I		Hos O.D	-		se gth	**N Pres		NPT(M) Hose Outlet	NPT(F) Reel Inlet	Model without hose	Ship Wei	ping ight	Press	sure
	willi huse	lbs	kg	in	mm	in n	nm	ft	m	psi	bar	in	in	& bumper	lbs	kg	psi	bar
	Low Pressure Air/Water Reels Maximum Temperature 150 °F (65 °C) ** Maximum working pressure at 70 °F (20 °C)																	
	7650 OLP	43	20	3/8	10	.600	15	50	15	300	21	1/4	1/2	7600 OLP 🔶 🕮	40	18	500	35
QS	7670 OLP	47	21	3/8	10	.600	15	70	22	300	21	1/4	1/2	7607 OLP	40	18	500	35
05	7850 OLP	47	21	1/2	13	.750	19	50	15	300	21	3/8	1/2	7800 OLP 🔶 🕮	41	19	500	35
05	7850 OLP121	47	21	1/2	13	.750	19	50	15	300	21	1/2	1/2	7800 OLP 🔶 🕮	41	19	500	35
05	7850 OLPSW57	47	21	1/2	13	.750	19	50	15	300	21	3/4 NH	1/2	7800 OLP 🔶 🕮	41	19	500	35
QS	7925 OLP	47	21	3/4	19	1.075	27	25	8	250	17	3/4	3/4	7900 OLP 💵	44	20	500	35
QS	F7925 OLP*	47	21	3/4	19	1.075	27	25	8	50	3	3/4	3/4	F7900 OLP 斗	45	20	500	35
	Medium Pressure Oil Reels Maximum Temperature 210 °F (99 °C)																	
	7650 OMP	55	25	3/8	10	.690	18	50	15	2600	179	3/8	1/2	7600 OMP 🛛 🌞	43	20	3000	207
- QS	7850 OMP	57	26	1/2	13	.820	21	50	15	3250	224	1/2	1/2	7800 OMP 🔶 🕮	43	20	3250	224
	High Pressure G	ease	Reels	s Ma	aximu	ım Temp	eratu	re 21() °F (9	99 °C)								
CA	7450 OHP	55	25	1/4	6	.580	15	50	15	5000	345	1/4	1/2	7400 OHP	43	20	5000	345
QS	7650 OHP	60	27	3/8	10	.730	19	50	15	4800	331	1/4	1/2	7600 OHP 🛛 🥵	46	21	5000	345
	Low pressure reels furnished standard with PVC hose. Medium pressure reels furnished standard with S.A.E. 100 R1T one wire braid hose. High pressure reels furnished standard with S.A.E. 100 R2T two wire braid hose. For hydraulic or other applications please consult manufacturer. *Series F7925 OLP supplied with UL330 and UCL approved fuel grade hose with a 250 psi (17 bar) minimum burst. Reference page 4 for guide arm positions.																	

Available Options









Models listed with an icon can ship same day upon request when the order is received by 11:30 AM Eastern Time for quantities of 10 or fewer.

Indiana Warehouse

Indiana & California Warehouses California Warehouse 🔶 Canadia

🝁 Canadian Warehouse

Compact, Dual Pedestal Reels | Series DP5000 / DP7000

Heavy Duty Spring Retractable Hose Reels Air/Water/Oil/Grease - 1/4", 3/8", 1/2" I.D.

Reelcraft's new compact dual pedestal Series DP5000 and DP7000 feature an innovative, non-welded, interlocking base. Independent testing to military standards has proven the reel stand up to heavy vibration, which makes them especially strong and ideal for truck-mounted applications. Superbly engineered dual pedestal base and guide arm are structurally reinforced. All-steel construction and a baked-on powder coat finish combine to produce a rugged corrosion-resistant product suitable for a wide variety of heavy duty applications.



Meets or exceeds military vibration for **Truck Transport test** MIL-STD-810F

500,000 mile equivalent

DP7850 OLP

Made

in IISA

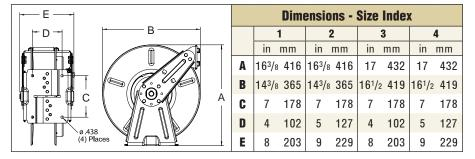
DP5835 OLP

✓ Superior corrosion-resistance

A double adhesive gasket seals the spring case. Steel parts are powder coated to provide excellent protection against weathering.

\checkmark Ease of operation

The latch pawl is mounted on the guide arm to prevent latch out at full extension. The high impact, nylon-filled guide rollers make retraction and pay out nearly effortless.



	Model with Hose	Ship Wei		Ho I.I		Hos O.D	-	Ho: Len		**M Press		NPT(M) Hose Outlet	NPT(F) Reel Inlet	Model without hose		ping ight	Press	sure	Size Index
	WITH HOSE	lbs	kg	in	mm	in n	۱m	ft	m	psi	bar	in	in	& bumper	lbs			bar	#
	Low Pressure Air	Wate	r Ree	Is N	laxim	um Ten	perat	ture 1	50 °F	(65 °C)	w/hos	e / 210 °F (99 °	C) w/o hose	**Maximum wo	orking	press	ure at 7	0 °F (2	(0°C)
	DP5435 OLP	34	15	1/4	6	.475	12	35	11	300	21	1/4	1/2	DP5400 OLP	29	13	500	35	1
	DP5450 OLP	37	17	1/4	6	.475	12	50	15	300	21	1/4	1/2	DP5400 OLP	29	13	500	35	1
	DP7450 OLP	46	21	1/4	6	.475	12	50	15	300	21	1/4	1/2	DP7400 OLP	44	20	500	35	3
	DP5635 OLP	41	19	3/8	10	.600	15	35	11	300	21	1/4	1/2	DP5600 OLP	37	17	500	35	1
QS.	DP5650 OLP	44	20	3/8	10	.600	15	50	15	300	21	1/4	1/2	DP5605 OLP	38	17	500	35	2
QS	DP7650 OLP	50	23	3/8	10	.600	15	50	15	300	21	1/4	1/2	DP7600 OLP	44	20	500	35	3
	DP5835 OLP	52	24	1/2	13	.750	19	35	11	300	21	3/8	1/2	DP5800 OLP	38	17	500	35	2
05	DP7850 OLP	53	24	1/2	13	.750	19	50	15	300	21	3/8	1/2	DP7800 OLP	45	20	500	35	4
	DP7850 OLP121	53	24	1/2	13	.750	19	50	15	300	21	1/2	1/2	DP7800 OLP	45	20	500	35	4
	Medium Pressure Oil Reels Maximum Temperature 210 °F (99 °C)																		
ĺ	DP7650 OMP	55	25	3/8	10	.690	18	50	15	2600	179	3/8	1/2	DP7600 OMP	45	20	3000	207	3
	DP5835 OMP	54	24	1/2	13	.820	21	35	11	3250	224	1/2	1/2	DP5800 OMP	40	18	3250	224	2
QS	DP7850 OMP	64	29	1/2	13	.820	21	50	15	3250	224	1/2	1/2	DP7800 OMP	45	20	3250	224	4
	High Pressure Gro	ease	Reels	Ma	ximu	m Tem	perat	ure 2	10 °F	(99 °C)								
ĺ	DP7450 OHP	59	27	1/4	6	.580	15	50	15	5000	345	1/4	1/2	DP7400 OHP	44	20	5000	345	3
	DP5635 OHP	43	20	3/8	10	.730	19	35	11	4800	331	3/8	1/2	DP5600 OHP	40	18	5000	345	2
CA	DP7650 OHP	65	29	3/8	10	.730	19	50	15	4800	331	1/4	1/2	DP7600 OHP	46	21	5000	345	3
	Low pressure reels furnis R2T two wire braid hose.							e reels	furnish	ed standa	rd with	S.A.E. 100 R1T one	e wire braid hose	e. High pressure reel:	s furnis	shed sta	ndard wit	h S.A.E.	100
	Available		Moun					et Hose		\frown		Replaceme	ent 👝	Replacem	ent				

Models listed with an icon can ship same day upon request when the order is received by 11:30 AM Eastern Time for quantities of 10 or fewer. California Warehouse

Assemblies

See page 49

Indiana Warehouse

Options

🕦 Indiana & California Warehouses

Brackets

See page 47

🝁 Canadian Warehouse

Bumpers

See page 49

Replacement Hoses See page 50

Customer Service: 1.855.634.9109 All Other Calls: 1.800.444.3134



Heavy Duty Mobile Base Hose Reels | Series HD70000



Heavy Duty Spring Retractable Reels Air/Water/Oil/Grease - 1/4", 3/8", 1/2", 3/4" I.D.

Reelcraft's new Series HD70000 hose reels are designed to accommodate up to 100' of 3/8" I.D. hose or 75' of 1/2" I.D. hose. The heavy duty base design, all steel construction and a baked-on powder coat finish combine to produce a rugged, corrosion-resistant product. A newly redesigned latching mechanism provides longer service life of the latch components. The one piece guide roller design and stainless steel pins offer greater strength and easier serviceability. The high quality, die cast aluminum hub and two sealed ball bearings produce a smoother spool rotation and easier operation

	1	Dimensi	ions -	Size In	dex
		1	l	2	2
		in	mm	in	mm
	A	20 ¹ /4	514	20 ¹ /4	514
	B	19 ³ /4	502	19 ³ /4	502
Ø .516 (4) PLACES C -	C	7 ¹³ /16	198	7 ¹³ /16	198
	D	37/8	98	37/8	98
	E	7	178	81/4	210

- Compact design Reels are 25% smaller than our heavy duty Series 80000 reels.
- Drive spring The containerized drive spring offers easier handling during maintenance (Size index 2 models only).
- Versatility The guide arm adjusts to seven different positions for versatile mounting and a wide range of applications (Size index 2 models only). i

Made	
n USA	

	Model with Hose		ping ight	Ho: I.I		Hos O.D	-	Ho: Len		**N Pres	Max sure	NPT(M) Hose Outlet	NPT(F) Reel Inlet	Model without hose		oping ight	Press	sure	Size Index
	WILLI HUSE	lbs	kg	in ı	mm	in n	nm	ft	m	psi	bar	in	in	& bumper	lbs	kg	psi	bar	#
	Low Pressure A	ir/Wa	ter Re	eels	Max	mum T	empe	rature	150 °	°F (65 °C	C) w/hos	e / 210 °F (99 °	°C) w/o hose	**Maximum wor	king p	oressu	re at 70	°F (20)°C)
	HD76050 OLP	45	20	3/8	10	.600	15	50	15	300	21	1/4	1/2	HD76000 OLP	42	19	500	35	1
	HD76070 OLP	49	22	3/8	10	.600	15	70	21	300	21	1/4	1/2	HD76000 OLP	42	19	500	35	1
05	HD76075 OLP	65	29	3/8	10	.600	15	75	23	300	21	1/4	1/2	HD76005 OLP	56	25	500	35	2
QS.	HD76100 OLP	75	34	3/8	10	.600	15	100	30	300	21	1/4	1/2	HD76005 OLP	56	25	500	35	2
	HD78050 OLP	49	22	1/2	13	.750	19	50	15	300	21	3/8	1/2	HD78000 OLP	43	20	500	35	1
05	HD78075 OLP	73	33	1/2	13	.750	19	75	23	300	21	3/8	1/2	HD78005 OLP	58	26	500	35	2
	HD79025 OLP	49	27	3/4	19	1.075	27	25	8	250	17	3/4	3/4	HD79000 OLP	46	21	500	35	1
	Medium Pressu	re Oi	Reel	s M	laxim	um Ter	npera	ature	210 °	F (99 °	C)			,					
ĺ	HD76050 OMP	57	26	3/8	10	.690	18	50	15	2600	179	3/8	1/2	HD76000 OMP	45	20	3000	207	1
	HD76075 OMP	85	39	3/8	10	.690	18	75	23	2600	179	3/8	1/2	HD76005 OMP	60	27	3000	207	2
	HD78050 OMP	59	27	1/2	13	.820	21	50	15	3250	224	1/2	1/2	HD78000 OMP	43	20	3250	224	1
	HD78065 OMP	78	35	1/2	13	.820	21	65	20	3250	224	1/2	1/2	HD78005 OMP	60	27	3250	224	2
	High Pressure (Greas	e Ree	Is N	/ axin	ium Te	mper	ature	210	°F (99 °	°C)								
	HD74050 OHP	57	26	1/4	6	.580	15	50	15	5000	345	1/4	1/2	HD74000 OHP	45	20	5000	345	1
	HD74075 OHP	80	36	1/4	6	.580	15	75	23	5000	345	1/4	1/2	HD74005 OHP	60	27	5000	345	2
	HD74100 OHP	86	39	1/4	6	.580	15	100	30	5000	345	1/4	1/2	HD74005 OHP	60	27	5000	345	2
	HD76050 OHP	62	28	3/8	10	.730	19	50	15	4800	331	1/4	1/2	HD76000 OHP	48	22	5000	345	1
	HD76075 OHP	90	41	3/8	10	.730	19	75	23	4800	331	1/4	1/2	HD76005 OHP	60	27	5000	345	2
	Low pressure reels fur R2T two wire braid hos							sure ree	ls furn	ished stan	idard with	S.A.E. 100 R1T on	e wire braid hos	e. High pressure reels	furnish	ed stand	dard with	S.A.E. 1	100

Available Options









Models listed with an icon can ship same day upon request when the order is received by 11:30 AM Eastern Time for quantities of 10 or fewer.

Indiana Warehouse

🕦 Indiana & California Warehouses

California Warehouse

Heavy Duty Spring Retractable Reels Air/Water/Oil/Grease - 3/8", 1/2", 3/4", 1" I.D.

Reelcraft's Series 80000 and D80000 spring retractable reels incorporate the most current design and manufacturing techniques to increase service life and performance. The allsteel construction and a baked-on powder coat finish combine to produce a rugged, corrosion-resistant product suitable for a wide variety of heavy duty applications. Series D80000 reels are also supplied with Reelcraft's ball-bearing style swivel.

FEATURES

- ✓ Hose anti latch-out feature ensures hose retracts every time.
- Guide arm is field adjustable for wall, ceiling, or truck \checkmark mounting positions.
- Dual pedestal base and guide arm design are structurally \checkmark reinforced.
- Five-in-one, heat-treated aluminium casting incorporates \checkmark main shaft, ratchet, spring arbor and inlet/outlet plumbing in one-piece casting.
- ✓ Containerized spring assembly provides safer and easier handling during maintenance.
- ✓ Two sealed ball bearings for smooth rotation of main shaft.



Dimensions - Size Index В 2 3 1 mm in $\mathsf{m}\mathsf{m}$ in in $\mathsf{m}\mathsf{m}$ A 25³/8 645 25³/8 645 25³/8 645 B 24 610 24 610 24 610 C **10**¹/₂ 267 10¹/2 267 10 254 ø .516 (4) Places D 6 152 77/8 200 77/8 200 Ε **10**¹/₂ 267 13 330 153/4 400 E F 103/8 264 **8**¹/8 206 103/8 264

	Model with Hose	Ship Wei		Ho I.I		Hos O.D		Ho Len		**N Pres		NPT(M) Hose Outlet	NPT(F) Reel Inlet	Model without hose		ping ight	Pres	sure	Size Index
	WILLI HUSE	lbs	kg	in	mm	in r	nm	ft	m	psi	bar	in	in	& bumper	lbs	kg	psi	bar	#
	Low Pressure	Air/W	later	Reels	s Ma	aximum	Temp	erature	e 150 °	°F (65 °C	C) w/h	ose / 210 °F (99	9 °C) w/o hos	se **Maximum wo	orking	press	ure at 7	0 °F (2	(0°0)
es 🖌	81100 OLP	82	37	3/8	10	.600	15	100	30	300	21	3/8	1/2	81000 OLP	77	35	500	35	1
QS.	82075 OLP	87	39	1/2	13	.750	19	75	23	300	21	1/2	1/2	82000 OLP 🍁 羄	82	37	500	35	1
es os	82100 OLP	95	43	1/2	13	.750	19	100	30	300	21	1/2	1/2	82000 OLP 🔶 🐺	82	37	500	35	1
	83050 OLP	88	40	3/4	19	1.075	27	50	15	250	17	3/4	3/4	83000 OLP ┿ 🕮	77	35	500	35	1
CA	F83050 OLP*	89	41	3/4	19	1.075	27	50	15	50	3	3/4	3/4	F83000 OLP 🎮	74	34	500	35	1
QS	D83075 OLP	102	46	3/4	19	1.075	27	75	23	250	17	3/4	3/4	D83000 OLP	83	38	500	35	2
🔶 QS	D84050 OLP	103	47	1	25	1.375	35	50	15	250	17	3/4	1	D84000 OLP 🔶	91	41	500	35	3
[Medium Press	sure ()il Re	els	Maxi	imum Te	empe	rature	210 °	°F (99	C)								
QS	82075 OMP	101	46	1/2	13	.850	22	75	23	2000	138	1/2	1/2	82000 OMP 🏻 🛤	82	37	2000	138	1
	83050 OMP	98	44	3/4	19	1.188	30	50	15	1250	86	3/4	3/4	83000 OMP	84	38	1500	104	1
	High Pressure	e Grea	ise R	eels	Мах	kimum T	emp	erature	e 210	°F (99 '	°C)						-		
	81075 OHP	111	50	3/8	10	.730	19	75	23	4800	331	3/8	3/8	81000 OHP 🏻 🛤	85	39	5000	345	1
	81100 OHP	127	58	3/8	10	.730	19	100	30	4800	331	3/8	3/8	81000 OHP 🛛 🕵	85	39	5000	345	1
	BSPT threads - exan	nple 83 dard wit	050 OL h SAE	.P70. Lo 100 R21	w press F two w	sure reels f ire braid h	urnish	ed stand	ard with	PVC hos	e. Medi	um pressure reels a	are furnished st	connections over 1/2" a andard with S.A.E. 100 and diesel fuel. To orde	R1T on	e wire b	raid hose	. High p	ressure
	Available Options		E	Nountir Bracke Gee page	ts	H		iniet H Assen See pag	blies)	Replace Bumper See page	s 🍘	Replacen Hoses See page 5		Ş			
I	Nodels listed with an	icon ca	n ship	same da	ay upon	request w	hen the	order is	receive	d by 11:3	D AM Ea	astern Time for qua	ntities of 10 or f	fewer.					

Customer Service: 1.855.634.9109

All Other Calls: 1.800.444.3134

California Warehouse

Indiana Warehouse

Findiana & California Warehouses

🝁 Canadian Warehouse

Low Profile Hose Reels | Series SD10000



SPECIFICATIONS

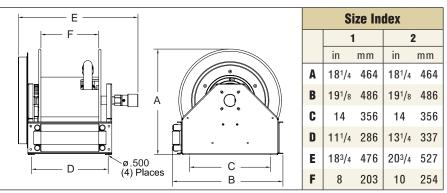
- High impact UHMW guide rollers
- Corrosion resistant powder coat paint
- 13/8" solid main shaft
- Four 5/8" tie rods maintain reel integrity and provide added support
- Containerized external drive spring assembly is easily and safely serviced
- Ultra low profile design for mounting in cabinetry
- Ductile iron fluid path parts
- Stainless latch spring and widened aluminum ratchet/pawl
- Torsion spring for longer service life

Spring Retractable Low Profile Reels Air/Water/Oil/Vacuum Recovery - 3/4", 1" I.D.

Series SD10000 hose reels are designed to facilitate larger diameter 3/4" and 1" hose up to 50 ft. They feature a high quality external drive spring and a heavy gauge all-bolted together frame. This is the most compact reel in its class, making it ideal for mounting in truck cabinets or other areas where space is limited.

FEATURES

- ✓ Reel features extreme space saving design, ideal for applications with minimal space constraints.
- Reel is built with high quality industrial grade components for superior strength and design.



All models are bottom wind unless otherwise specified. Additional bracket required for other guide arm positions.

Model with Hose	Shipp Weig		Ho I.I		Hos O.D	-		se Igth	**M Press		NPT(M) Hose Outlet	NPT(F) Reel Inlet	Model without hose	Ship We	ping ight	Press	sure	Size Index
WILLI NUSC	lbs	kg	in	mm	in m	nm	ft	m	psi	bar	in	in	& bumper	lbs	kg	psi	bar	#
Low Pressure A	lir/Wa	ter F	Reels	Ma	ximum	Tem	perat	ure 1	50 °F (65	°C) *	*Maximum w	orking pres	sure at 70 °F (20 °	°C)				
SD13035 OLP	95	43	3/4	19	1.188	30	35	11	250	17	3/4	1	SD13000 OLP	85	39	500	35	1
SD13050 OLP	105	48	3/4	19	1.188	30	50	15	250	17	3/4	1	SD13000 OLP	85	39	500	35	1
SD14035 OLP	102	46	1	25	1.375	35	35	11	250	17	3/4	1	SD14000 OLP	85	39	500	35	1
SD14050 OLP	125	57	1	25	1.375	35	50	15	250	17	3/4	1	SD14005 OLP	92	42	500	35	2
Medium Pressu	ire Oil	Ree	els	Maxir	num Te	mper	ature	210	°F (99 °C	;)								
SD13035 OMP	95	43	3/4	19	1.188	30	35	11	1250	86	3/4	1	SD13000 OMP	85	39	3000	207	1
SD13050 OMP	105	48	3/4	19	1.188	30	50	15	1250	86	3/4	1	SD13000 OMP	85	39	3000	207	1
Vacuum Recove	ery Re	els	Ma	ximuı	n Temp	eratu	re 21	0°F	(99 °C)									
SD13035 OVP	95	43	3/4	19	1.260	32	35	11	28 Hg~3	800 psi	3/4	1	SD13000 OVP	85	39	28 Hg~3	300 psi	1
SD13050 OVP	105	48	3/4	19	1.260	32	50	15	28 Hg~3	800 psi	3/4	1	SD13000 OVP	85	39	28 Hg~3	300 psi	1
SD14035 OVP	102	46	1	25	1.496	38	35	11	28 Hg~2	250 psi	1	1	SD14000 OVP	85	39	28 Hg~3	300 psi	1
SD14050 OVP	125	57	1	25	1.496	38	50	15	28 Hg~2	250 psi	1	1	SD14005 OVP	92	42	28 Hg~3	300 psi	2
NOTE: Vacuum Recov	ery Reel	capac	cities ba	sed on	using SAE	100 F	4 hose	e or equ	uivelant. Mir	iimum bei	nd radius is 8", ma	x O.D. 1.500".						

Made

Available Options









Models listed with an icon can ship same day upon request when the order is received by 11:30 AM Eastern Time for quantities of 10 or fewer.

💵 Indiana Warehouse

Indiana & California Warehouses

🕬 California Warehouse 🛛 🌞 Cana

🝁 Canadian Warehouse

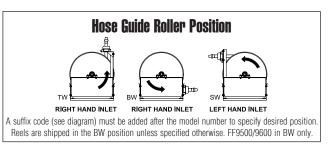
Vehicle-Mount Hose Reels | Series 9000

Ultimate Duty Spring Retractable Reels Air/Water/Oil/Grease - 3/8", 1/2", 3/4", 1", 11/4", 11/2" I.D.

Series 9000 mobile base reels offer the greatest amount of stability for high volume air, water, diesel fuel and gasoline. Ideal for portable service trucks, permanent service or plant work areas. A durable baked-on powder coat finish produces a rugged corrosion resistant product suitable for a wide variety of heavy duty applications. Basic reels without hose will handle air, water or oil; consult Reelcraft for other applications.

B		D	imensi	ions - S	Size In	dex	
		1		2	2	(*)	3
		in	mm	in	mm	in	mm
	A	26 ³ /8	670	26 ³ /8	670	26 ³ /8	670
	B	26 ¹ /4	667	26 ¹ /4	667	26 ¹ /4	667
	C	22 ¹ /4	565	22 ¹ /4	565	22 ¹ /4	565
	D	7 ³ /4	197	13 ¹ /2	343	7 ³ /4	197
	E	12	305	17 ³ /4	451	13 ³ /8	340
	F	241/8	613	241/8	613	241/8	613
	G	4 ³ / ₄	121	37/8	98	4 ¹ /2	114





Model with Hose	Ship Wei		Ho: I.I		Hos O.D	-	Ho Len		**M Press		NPT(M) Hose Outlet	NPT(F) Reel Inlet	Model without hose	Ship Wei		Press	sure	Size Index
with nose	lbs	kg	in	mm	in r	nm	ft	m	psi	bar	in	in	& bumper	lbs	kg	psi	bar	#
Low Pressure A	lir/Wa	ter Re	els	Maxi	mum Te	mpera	ture 1	50 °F	(65 °C)	**N	laximum worl	king pressu	re at 70 °F (20 °C)					
D9275 OLP	122	55	1/2	13	.750	19	75	23	300	21	1/2	1/2	D9200 OLP	115	52	500	35	1
D9299 OLP	127	58	1/2	13	.750	19	100	30	300	21	1/2	1/2	D9200 OLP	115	52	500	35	1
D9350 OLP	140	64	3/4	19	1.075	27	50	15	250	17	3/4	3/4	D9300 OLP	115	52	500	35	1
D9375 OLP	152	69	3/4	19	1.075	27	75	23	250	17	3/4	3/4	D9300 OLP	115	52	500	35	1
D9399 OLPBW	143	65	3/4	19	1.075	27	100	30	250	17	3/4	3/4	D9305 OLPBW	115	52	500	35	3
D9450 OLP	157	71	1	25	1.375	35	50	15	250	17	3/4	1	D9400 OLP	115	52	500	35	1
D9465 OLPBW	164	74	1	25	1.375	35	65	20	250	17	3/4	1	D9405 OLPBW	115	52	500	35	3
Not available v	with ho	ose	1 1/4	32	1.750	44	50	15				1 1/2	FF9500 OLPBW 🐖	125	57	600	41	2
Not available v	with ho	ose	1 1/2	38	2.000	51	50	15				1 1/2	FF9600 OLPBW 🕮	135	61	600	41	2
Medium Pressu	ıre Oil	Reel	s Ma	aximu	ım Temp	eratur	e 210	°F (9	9 °C)				<u>`</u>					
D9275 OMP	131	59	1/2	13	.820	21	75	23	3250	224	1/2	1/2	D9200 OMP	117	53	3250	224	1
D9350 OMP	142	64	3/4	19	1.188	30	50	15	1250	86	3/4	3/4	D9300 OMP	117	53	3000	207	1
E9450 OMP	160	73	1	25	1.480	38	50	15	3250	224	1	1	E9400 OMP	120	54	3250	224	1
High Pressure	Grease	e Ree	Is M	laxim	um Temj	peratu	re 210) °F (9	9°C)				` `					
D9175 OHP	153	69	3/8	10	.730	19	75	23	4800	331	3/8	1/2	D9100 OHP	118	54	5000	345	1
wire braid hose. For a	II metric	thread of	connectio	ons ove	r 1/2" add t	he suffix	k numbe	r 70 to	indicate B	SPT thre	ads - example D9	300 OLP70. FF9	e. High pressure reels furn 9500 and FF9600 models v available on FF9500 or	vill have	BSPP t	hreads. <u>N</u>	<u>ote:</u> Ch	ange
													page 4 for guide arm posit					
Available Options			nal r Guide age 47	s 🐔		Asse	Hose emblies bage 49	\langle	$\overline{)}$		Replacement Bumpers See page 49	•	Replacement Hoses See page 50	0				

Models listed with an icon can ship same day upon request when the order is received by 11:30 AM Eastern Time for quantities of 10 or fewer. Indiana Warehouse Findiana & California SA) California Warehouse 🝁 Canadian Warehouse

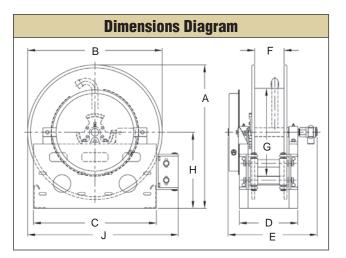
Warehouses



Large Frame Hose Reels | Series 3100 / 4800



Series 4800



Spring Driven Large Frame Reels Nordic Series 3100 & 4800

1/2", 3/4", 1" or 11/2" Fluid Path for 1/2" through 11/2" I.D. Hose

Inlet: 1/2" up to 1" female/male NPT 90° swivel joint.

Gooseneck: 1/2" up to 1" female/male NPT. Series 3100 reels handle hose from 1/4" through 1" I.D. Series 4830 reels handle hose from 1/2" through 1" I.D. Inlet is 1/2" up to 1" female/male NPT 90° swivel joint. Gooseneck is 1/2" up to 1" female/male NPT. Series 4800 reels handle hose from 1" through $1^{1}/2^{"}$ I.D. 2" straight grooved fitting x $1^{1}/2^{"}$ NPT female inlet is standard. Gooseneck is $1^{"}$ to $1^{1}/2^{"}$ female/male NPT.

Roller position: You must specify roller position BW, SW or TW. If roller position is not specified, reels will be shipped with rollers in position BW, see page 15.

Series 3100 / 4830 product temperatures from -50 °F to +225 °F and standard pressures to 3000 psi. Series 4800 product temperatures from -50 °F to +225 °F at standard pressures to 300 psi for 2" and 600 psi for 11/2" I.D. hose. Reels to operate at other temperatures or pressures can be furnished at extra cost. Consult manufacturer. The standard color for this series is red or gray.

Hose stop: A hose stop should be used to prevent damage to rollers and nozzles and to permit adjustment of free hose length. See description on page 49. Hose stops are available at extra cost. **Note:** Other sizes and/or threads can be furnished for gooseneck when specified.

Hose I.D.	in mm	1/2 13	3/4 19	1 25	1 1/4 32	1 1/2 38		Sp	ecifica	tion -	Hose C	apacit	y and I	Reel Di	mensio	ons	
Hose O.D.	in mm	7/8 22	1 9/32 33	1 9/16 40	1 13/16 46	2 1/16 52		*20	' (508 mn	n) diamete	er drum o	n Model #	₽4830-31-	-10 for ½	" and ¾" I	nose	
Model			Hose	Length			Est. Weight		A	B	C	D	E	F	G	H	J
3101-19-4	ft m	30 9	25 8	15 5			90 LB 41 KG	in mm	22.5 572	19 483	21 533	9 229	15.5 394	4 102	11.25 286	13 330	25 635
3101-23-4	ft m	60 18	40 12	25 8			93 LB 42 KG	in mm	24.5 622	23 584	21 533	9 229	15.5 394	4 102	11.25 286	13 330	26 660
3101-23-6	ft m	100 30	65 20	60 18			95 LB 43 KG	in mm	24.5 622	23 584	21 533	11 279	17.5 445	6 152	11.25 286	13 330	26 660
3101-23-8	ft m	100 30	65 20	60 18			97 LB 44 KG	in mm	24.5 622	23 584	21 533	13 330	19.5 495	8 203	11.25 286	13 330	26 660
4830-31-5X	ft m	75 23	75 23	65 20			122 LB 55 KG	in mm	33 838	31 787	30 762	10.44 265	17 432	5.5 140	20 508	17.5 445	34.5 876
4830-31-8	ft m	80 24	80 24	90 27			125 LB 57 KG	in mm	33 838	31 787	30 762	13.44 341	19.5 495	8 203	15 381	17.5 445	34.5 876
4830-31-10	ft m	*90 *27	*100 *30	100 30			128 LB 58 KG	in mm	33 838	31 787	30 762	15.44 392	21.5 546	10 254	*15 *381	17.5 445	34.5 876
4800-31-6	ft m			70 21	50 15	40 12	122 LB 55 KG	in mm	33 838	31 787	30 762	11.44 291	17 432	6 152	11.25 286	17.5 445	34.5 876
4800-31-8	ft m			75 23	75 23	50 15	125 LB 57 KG	in mm	33 838	31 787	30 762	13.44 341	19 483	8 203	11.25 286	17.5 445	34.5 876

Twin Hydraulic Hose Reels | Series TH

Twin Hose, Spring Retractable Reels Dual Hydraulic - 1/4", 3/8", 1/2" I.D.

Reelcraft's hydraulic reels are used for medium pressure dual hydraulic hose applications and are ideal for operating hydraulic cylinders, tools and equipment. All twin hydraulic models include a full flow, high volume swivel for maximum product delivery. Series TH reels incorporate contemporary engineering and manufacturing techniques for high quality performance. Reels are all-steel construction and compact for applications with critical space requirements.

Applications

• Hydraulic cylinders

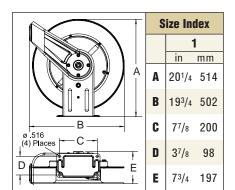
Railroad maintenance tools

• Tree cutters

Digger derricks



TH7445 OMP



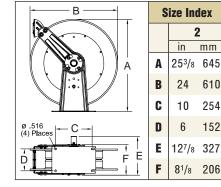
Cranes

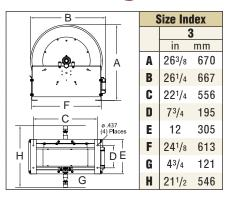
Construction equipment

Vehicle extraction tools

Hydraulic tools

Aerial device





	Model with Hose	Ship Wei		Ho I.I		Hos O.I		-	se gth	Press	sure	NPT(M) Hose Outlet	NPT(F) Reel Inlet	Model without hose	Ship Wei		Press	sure	Size Index
	willi nuse	lbs	kg	in	mm	in ı	mm	ft	m	psi	bar	in	in	& bumper	lbs	kg	psi	bar	#
	Medium Pressure	e Hyd	Iraul	ic Ho	ose R	leels	Ma	ximu	m Te	mperat	ture 2 ⁻	10 °F (99 °C)							
	TH5425 OMP	34	15	1/4	6	.530	13	25	8	2000	138	1/4	1/4	TH5400 OMP	24	11	3000	207	pg. 9
	TH7445 OMP	60	27	1/4	6	.530	13	45	14	2000	138	1/4	1/4	TH7400 OMP	44	20	3000	207	1
	THA7630 OMP	53	24	3/8	10	.660	17	30	9	2000	138	3/8	3/8	THA7600 OMP	44	20	3000	207	1
	TH86050 OMP	99	45	3/8	10	.710	18	50	15	2000	138	3/8	3/8	TH86000 OMP	88	40	3000	207	2
	THA7825 OMP	57	26	1/2	13	.850	22	25	8	2000	138	1/2	1/2	THA7800 OMP	50	23	3000	207	1
÷	TH88050 OMP	104	47	1/2	13	.850	22	50	15	2000	138	1/2	1/2	TH88000 OMP ┿ 🕮	88	40	3000	207	2
	TH9265 OMPBW	155	70	1/2	13	.910	24	65	20	2000	138	1/2	1/2	TH9200 OMPBW	120	54	3000	207	3
	Reference page 4 for gui	de arm	positi	ons.															
												-							



Models listed with an icon can ship same day upon request when the order is received by 11:30 AM Eastern Time for quantities of 10 or fewer. 🕦 Indiana & California Indiana Warehouse California Warehouse 🝁 Canadian Warehouse

Warehouses





Spring Retractable Fuel Reels F7000 - 3/4" I.D. / FF9000 - 11/4", 11/2" I.D. FE9000, FD9000 - 3/4", 1" I.D. F80000, FD80000 - 3/4", 1" I.D. FSD10000 - 3/4", 1" I.D.

Reelcraft's spring retractable fuel delivery reels, equipped with fuel compatible seals, incorporate metal forms to insure the greatest possible strength and are ideal for mobile and permanent-mount applications. These rugged, corrosion-resistant reels are suitable for a wide variety of fuel applications including E85. Series F/FD/FE/FSD reels are all supplied with our ball-bearing style swivel.

	Model with Hose	Ship Wei		Hos I.D		Hose O.D	-	Ho Len		Pres	sure	NPT(M) Hose Outlet	NPT(F) Reel Inlet	Model without hose	Ship Wei	ping ght	Press	sure	Size Index	Size Index
	WILLI NUSC	lbs	kg	in ı	mm	in m	nm	ft	m	psi	bar	in	in	& bumper	lbs	kg	psi	bar	Page	#
	Low Pressure	Fuel F	Reels	Ma	ximu	m Temp	erat	ure 1	50°	F (65	°C) v	w/hose / 210	°F (99 °C) v	v/o hose						
QS	F7925 OLP	47	21	3/4	19	1.188	30	25	8	*50	3	3/4	3/4	F7900 OLP 🛛 斗	45	20	500	35	10	
CA	F83050 OLP	89	40	3/4	19	1.188	30	50	15	*50	3	3/4	3/4	F83000 OLP 🦷 👫	74	34	500	35	13	1
	FD83075 OLP	115	52	3/4	19	1.188	30	75	23	*50	3	3/4	3/4	FD83000 OLP 🥦	82	37	500	35	13	2
	FD84035 OLP	94	43	1	25	1.500	38	35	11	*50	3	1	1	FD84000 OLP 🍁 🕮	84	38	500	35	13	3
QS)	FD84050 OLP	115	52	1	25	1.500	38	50	15	*50	3	1	1	FD84000 OLP 🍁 🕮	84	38	500	35	13	3
	FE9350 OLP	140	64	3/4	19	1.188	30	50	15	*50	3	3/4	3/4	FE9300 OLP	115	52	500	35	15	1
	FE9450 OLP	157	71	1	25	1.500	38	50	15	*50	3	1	1	FE9400 OLP	115	52	500	35	15	1
	FD9350 OLP	140	64	3/4	19	1.188	30	50	15	*50	3	3/4	3/4	FD9300 OLP	114	52	500	35	15	1
CA	FD9450 OLP	157	71	1	25	1.500	38	50	15	*50	3	1	1	FD9400 OLP 🦷 🎮	113	51	500	35	15	1
	Not available w	/ith ho	ose	1 1/4	32	1.750	44	50	15			1 1/4	1 1/2	FF9500 OLPBW 🕬	125	57	600	41	15	2
	Not available w	ith ho	ose	1 1/2	38	2.000	51	50	15			1 1/2	1 1/2	FF9600 OLPBW 🕮	135	61	600	41	15	2
	FSD13035 OLP	102	46	3/4	19	1.188	30	35	11	*50	3	3/4	1	FSD13000 OLP	85	39	500	35	14	1
	FSD13050 OLP	110	50	3/4	19	1.188	30	50	15	*50	3	3/4	1	FSD13000 OLP	85	39	500	35	14	1
	FSD14035 OLP	105	48	1	25	1.500	38	35	11	*50	3	1	1	FSD14000 OLP	85	39	500	35	14	1
	FSD14050 OLP	127	58	1	25	1.500	38	50	15	*50	3	1	1	FSD14005 OLP	92	42	500	35	14	2

*Models equipped with UL330 and ULC approved fuel grade hose. 250 psi minimum burst (17 Bar). For all metric thread connections 1" and under add the suffix number 70 to indicate BSPT threads, example FD80000 0LP70. For all metric threads above 1" add 118 for BSPP threads. FF Models supplied with 11/2" inlet. Flow rates of fuel hose are reduced by 30% with addition of internal spring type bend restrictors. For example, flow rate of F7925 0LP with internal bend restrictors is 9.0 GPM at 40 psi; flow without internal bend restrictors is 13.0 GPM at 40 psi. Reference page 4 for guide arm positions.



Static Discharge / Grounding Reels Series G 3000

Static discharge reels are used to ground equipment operating in hazardous atmospheres. When properly clamped to ground, the static discharge reel dissipates static electrical buildup, reducing the chances of sparking and the potential for explosion.

	Model	Cal Exte		Clamp Rating	Ma Tei		Cable Notes	Ship Wei	
		ft	m	natiliy	°F	°C		lbs	kg
os*	G 3050	50	15	100 AMP	150	66	Single 7 x 7 stranded steel*	12	5
	G 3050 Y	50	15	100 AMP	150	66	35' (9.2m) plus dual 15' (4.6m) for Y* Total extension 50' (15m)	12	5
QS	G 3050 N	50	15	100 AMP	150	66	Hi-vis orange nylon covered cable**	12	5
os*	GA3100 N	100	30	100 AMP	125	52	Hi-vis orange nylon covered cable**	16	7
	GHC3100 N	100	30	100 AMP	125	52	Hi-vis orange nylon covered cable**	12	5
	*3/32" OD steel air Refer to reelcraft.co				roximate	ely one	ohm per 50 ft. of steel cable. **Nylon covered cable (1/8"	0.D.).	

Models listed with an icon can ship same day upon request when the order is received by 11:30 AM Eastern Time for quantities of 10 or fewer. Indiana Warehouse Indiana & California A California Warehouse Canadian Warehouse Warehouses

Corrosion Resistant Reels | Stainless Steel Series

Stainless Steel Spring Retractable Reels

Air/Water/Oil - 3/8", 1/2", 3/4", 1" I.D.

Reelcraft's stainless steel hose reels are ideal for food processing, pre-rinse, wash down, chemical transfer and industrial-solvent handling. Also suitable for coastal, offshore and on-board ship in marine applications where the harsh environment of salt water spray requires the use of stainless steel hose reels. Swivels include Viton[®] O-rings. Buna seals are available for water applications by adding a -B at the end of the model number.

Note: Standard latch parts are made from aluminium. Series 80000 and D80000 stainless reels have an aluminum fluid path. Stainless latch parts and fluid path are available as a standard option by placing a -S at the end (example: OLS-S). Carbon steel reels with stainless steel fluid path are available as standard.

FEATURES

- ✓ Full-flow stainless steel shaft and swivel assures maximum product delivery. Exception: Series 80000 - only on OLS-S models.
- ✓ Heavy duty brackets eliminate bending due to angular hose pull.
- ✓ Multi-position guide arm permits wall, floor, ceiling, pit or truck mounting.
- ✓ Nylon guide rollers reduce hose drag and abrasion.
- ✓ Pos-i-latch will maintain the desired working length of hose. Mechanism assures a positive latch of the hose.
- ✓ Vibration-proof self-locking fasteners assures assembly integrity.
- ✓ 304L grade of stainless steel.





S	Model without hose	Ship Wei		Ho I.I		Hos O.D	-	Ho: Len		Press	ure	NPT(F) Outlet	NPT(F) Inlet	Size Index	Size Index
	& bumper	lbs	kg	in	mm	in r	nm	ft	m	psi	bar	in	in	Page	#
	Low and Med	lium I	Press	sure F	Reels	Maxir	num	Tem	perat	ure 210) °F (99 °C)			
CA	5600 OLS	22	10	3/8	10	.600	15	35	11	500	35	3/8	3/8	9	2
	5600 OMS	24	11	3/8	10	.710	18	30	9	3000	207	3/8	3/8	9	2
	LC607 OLS*	35	16	3/8	10	.600	15	70	21	300	21	1/4	1/4	refe	er to
	LC800 OLS*	33	15	1/2	13	.750	19	50	15	300	21	1/2	1/2	reelcra	ft.com
QS*	7800 OLS	41	19	1/2	13	.750	19	50	15	500	35	1/2	1/2	10	
	7600 OMS55	42	19	3/8	10	.710	18	66	20	3000	207	3/8	3/8	10	
CA	7800 OMS	43	20	1/2	13	.850	22	50	15	3000	207	1/2	1/2	10	
	82000 OLS	81	37	1/2	13	.750	19	100	30	500	35	1/2	1/2	13	1
	82000 OMS	83	38	1/2	13	.850	22	75	23	1500	104	1/2	1/2	13	1
	83000 OLS	81	37	3/4	19	1.188	30	50	15	500	35	3/4	3/4	13	1
	83000 OMS	83	38	3/4	19	1.188	30	50	15	1250	86	3/4	3/4	13	1
	D83000 OLS	84	38	3/4	19	1.188	30	75	23	500	35	3/4	3/4	13	2
	D84000 OLS	92	42	1	25	1.375	35	50	15	500	35	1	1	13	3
	D9200 OLS	115	52	1/2	13	.750	19	100	30	500	35	1/2	1/2	15	1
	D9300 OLS	116	53	3/4	19	1.188	30	75	23	500	35	3/4	3/4	15	1
	D9400 OLS	117	53	1	25	1.375	35	50	15	500	35	1	1	15	1
	D9200 OMS	118	54	1/2	13	.850	22	75	23	3000	207	1/2	1/2	15	1
	D9300 OMS	118	54	3/4	19	1.188	30	50	15	3000	207	3/4	3/4	15	1
	For all metric thread page 4 for guide an									cate BSPT	thread	s - example	D83000 OL	S70. Refe	rence

	Model without		ping ight	Press	sure	NPT(F) Outlet	NPT(F) Inlet	I.D.	1/4	6	3/8	10	1/2	13	3/4	19	1	25	Size Index #
	Hose	lbs	kg	psi	bar	in	in	0.D.	.530	13	.710	18	.850	22	1.188	30	1.375	35	(see pg. 24)
	Manual Cran	k Mec	lium P	ressure	Reels	Maximum	Temperatu	ire 210) °F (9	9 °C)									
CA	HS18000 M	36	16	3000	207	1/2	1/2		425	130	300	91	200	61					1
	HS28000 M	35	16	3000	207	1/2	1/2	Length	625	191	450	137	300	91					2
	HS19000 M	38	17	3000	207	3/4	3/4	Len	425	130	300	91	200	61	75	23			1
	HS29000 M	36	16	3000	207	3/4	3/4	Hose	625	191	450	137	300	91	125	38			2
	HS37000 L	47	21	500	35	1 (M)	1	н									100	30	refer to reelcraft.com
	Available Options		Bi	ounting rackets ee page 47	C	As	et Hose semblies e page 49	\frown)	Bu	placeme impers e page 49	100		H	eplaceme oses ee page 50				

Models listed with an icon can ship same day upon request when the order is received by 11:30 AM Eastern Time for quantities of 10 or fewer. 🕦 Indiana & California Indiana Warehouse 🐴 California Warehouse 🝁 Canadian Warehouse

Warehouses



Pre-Rinse and Potable Water | Series 4000 / 5000





Spring Retractable Pre-Rinse Reels - 3/8" I.D.

Engineered for use in highly corrosive environments such as restaurants, institutions, and home and garden applications. Reelcraft's pre-rinse reels include a standard lever-operated spray valve. Available in stainless or powder-coat finish. Rated for hot water up to 180 °F (82 °C).

Hot water washdown and food prep

Commercial use, restaurants, schools, home/garden and more

Spring Retractable Potable (Drinking) Water Reel - 1/2" LD.

Designed for potable water systems, the A5835 OLBSW23 is suitable for use as a drinking water system component. Fluid path is stainless steel and CPVC material.

Drinking Water

Boats, RVs, buses and much more

Model with Hose		ping ight	Ho I.	se D.	Ho O.			se Igth	Pres	sure	NPT(F) Reel Inlet	Size Index		
WILLI HUSE	lbs	kg	in	mm	in	mm	ft	m	psi	bar	in	#		
Pre-Rinse Hose Re	els	Maxi	mum	Temp	erature	180 °	F (82	°C)						
4625 OLPSW5	22	10	3/8	10	.640	16	25	8	125	9	3/8	1		
5635 OLPSW5	27	12	3/8	10	.640	16	35	11	125	9	3/8	2		
5635 ELPSW5	37	17	3/8	10	.640	16	35	11	125	9	3/8	3		
Pre-Rinse Stainless Steel Hose Reels Maximum Temperature 180 °F (82 °C)														
5635 OLSSW5	28	13	3/8	10	.640	16	35	11	125	9	3/8	2		
5635 ELSSW5	38	17	3/8	10	.640	16	35	11	125	9	3/8	3		
Potable (Drinking)	Wate	r Hos	e Ree	ls (Garden	hose f	fitting	3/4"	N/H th	reads	(F)			
A5835 OLBSW23*	28	13	1/2	13	.781	20	35	11	150	10	1/2 male	2		
Pressure rating for reel with Reference page 4 for guide			e is 250	psi (17	bar). *M	aximum	operati	ng tem	perature	is 86 °F	(30 °C).			

Mounting

Brackets

See page 47

Available

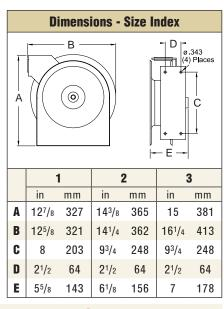
Options

PRE-RINSE REEL FEATURES

- ✓ Lever-operated spray valve is included
- Optional 360° rotating swivel (600248) offers 20° of angular motion
- Push-Lok, field replaceable, \checkmark hose-end fittings
- Reels can be mounted on the wall. \checkmark ceiling, or under a counter, making water conveniently available
- ✓ Latching mechanism holds hose at desired length

POTABLE WATER REEL FEATURES

- Stainless steel, full flow shaft and PVC swivel
- Convenient fast hook-up and disconnect
- Drain and standard female garden \checkmark hose outlet fitting are standard
- Maximum operating temperature 86 °F (30 °C)







Models listed with an icon can ship same day upon request when the order is received by 11:30 AM Eastern Time for quantities of 10 or fewer.

Indiana Warehouse

Inlet Hose

See page 49

🕦 Indiana & California Warehouses

California Warehouse 🝁 Canadian Warehouse

Medium Duty, Durable Reels | Series S

Spring Retractable Composite Reels Air/Water/Chemical Delivery/Welding

1/4", 3/8", 1/2", 5/8" I.D.

Series S reels are economical, lighter weight, easy to handle and meet the demands of a medium-duty industrial grade reel for continuous operation. Made of corrosion-proof, tough polypropylene, extensive tests have shown it to be highly resistant to the vast majority of acids, alkalis and UV rays. The design protects the hose and allows easy cleaning of both hose and reel. Wall, ceiling or floor mount.

A unique combination of composites and metals

The tough composite polypropylene outer case houses solid brass swivel and fluid path, a steel main shaft and high quality spring steel motor.

Corrosion-resistant, durable

The tough composite polypropylene outer case is UV stabilized and resistant to most acids and alkalis with excellent impact resistance. Suitable for general applications and environments where corrosion is an issue.



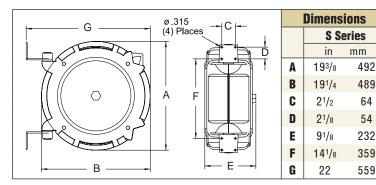
The design of the latching system ensures positive latching in any mounting position.

Unique mounting

The bracket system supplied with the reel allows mounting in any position with the advantage of the swivel feature.

Lighter weight

Pound for pound the Series S offers distinct weight advantages due to the composite case construction.







Applications

- Combination air/water
 - Water service
- Hot water wash
- Chemical delivery
- Oxygen acetylene

	Model with Hose	Ship Wei		Ho I.I		Hos O.D			ise Igth	**N Pres		NPT(M) Hose Outlet	NPT(F) Reel Inlet		
	WILLI HUSE	lbs	kg	in	mm	in	mm	ft	m	psi	bar	in	in		
	Air* & Water*	Hose R	eels	Work	ing Tei	nperatur	e 150 °	°F (65	°C)						
÷ 📖	SGA3650 OLP	21	10	3/8	10	.621	16	50	15	232	16	3/8	3/8		
	SGA3665 OLP	P 25 11 3/8 10		.621	16	65	20	232	16	3/8	3/8				
						.781	20	50	15	232	16	1/2	1/2		
	Water Hose Reel Garden-style hose end. Working Temperature 150 °F (65 °C)														
	SWA3850 OLP 23 10 5/8 16					.750	19	50	15	100	7	3/4 NH	1/2		
	Hot Water Was	h Reel	Wo	rking Temperature 185 °F				5°C).	**Max	imum w	orking	pressure at 86	°F (30 °C)		
	SHA3850 OLP	22	10	1/2	13	.781	20	50	15	240	17	1/2	1/2		
	Chemical Deliv	ery Ho	se Ree	el Wo	orking	Tempera	ture 14	10 °F (60 °C)						
	SCA3850 OLP	22	10	1/2	13	.781	20	50	15	232	16	1/2	1/2		
	Oxygen/Acetyle	ene Hos	se Ree	el Wo	orking	Tempera	ture 15	60 °F (1	65 °C)						
	STW3450 OLP 27 12 1/4 6 .530 13						50	15	300	21	9/16" 18(F) LH-RH	9/16" 18(F) LH-RH			
	STW3450 OLP E dime	nsion = 1	1.25" / 2	286 mm.	*Air hose	e can be use	ed for wa	ter on the	ese mode	ls.					

Available Options









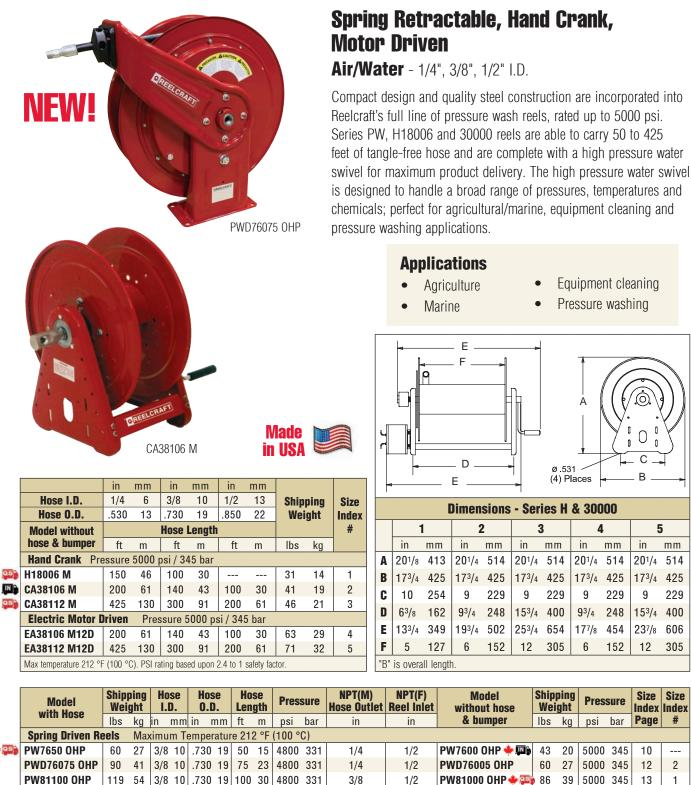


Models listed with an icon can ship same day upon request when the order is received by 11:30 AM Eastern Time for quantities of 10 or fewer. Indiana Warehouse 🕦 Indiana & California California Warehouse 🝁 Canadian Warehouse Warehouses

> Customer Service: 1.855.634.9109 All Other Calls: 1.800.444.3134

64





ø 531

3

mm

514

425

229

400

654

305

Shipping

Weight

lbs

43 20

60 27

kg

in

9

12

(4) Places

4

mm

425

229

248

454

152

Pressure

5000 345

5000 345

psi bar

in

201/4 514

17³/4

9

9³/₄

177/8

6

Equipment cleaning

B

in

20¹/₄ 514

9

15³/4

237/8

12

Size

Index

Page

10

12

5

173/4 425

mm

229

400

606

305

Size

Index

#

2

1

Pressure washing

PW81100 OHP 119 54 3/8 1	0 .730 19 100 30 4800 331	3/8 1/2	PW81000 OHP 🔶 🛺 86 39	9 5000 345	13
PSI rating based upon 2.4 to 1 safety factor. Re	eference page 4 for guide arm positions.				
Available Options		Hose mblies	Replacement Bumpers See page 49	Replacement Hoses See page 50	0

Models listed with an icon can ship same day upon request when the order is received by 11:30 AM Eastern Time for quantities of 10 or fewer.

Indiana Warehouse

🕦 Indiana & California Warehouses

🝁 Canadian Warehouse California Warehouse

Customer Service: 1.855.634.9109 All Other Calls: 1.800.444.3134

General Use Hand Crank Hose Reels | Series C

Light Industrial Hand Crank Hose Reels

Reelcraft's Series C hose reels are designed for lighter-duty applications that require longer lengths of hose. The Series C incorporates a balanced brass swivel, brass inlet, lighter weight components and forward-thinking design. Reels in this family benefit from a tough, corrosion-resistant powder coat paint. All reels feature a drag break to prevent de-spooling when reel is not in use.

Series CU Air/Water - 3/8", 1/2" I.D.

Series CU features our most rigid base design in this series and supports the reel on either side.

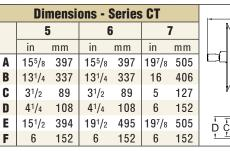
Series CT Air/Water/Pressure Wash - 3/8", 1/2" I.D.

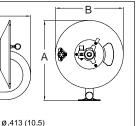
The Series CT frame features a tubular design. The inlet is fed through the center of the tube frame, protecting the inlet hose and creating a cleaner look over all.

Series CM Pressure Wash - 3/8" I.D. Series CM reels offer the greatest amount of flexibility in this series by featuring a modular mounting platform. Reelcraft can configure custom mounts upon request or the customer may choose to supply their own.

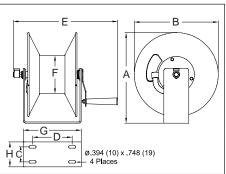
СМ6050НИ

	Dimensions - Series CU														
	1		2	2	3	3	4	Ļ							
	in	mm	in	mm	in	mm	in	mm							
A	11 ¹ /2	292	11 ¹ /2	292	14 ³ /8	365	14 ³ /8	365							
B	10 ¹ /2	267	10 ¹ /2	267	13 ¹ /4	337	13 ¹ /4	337							
C	2	51	2	51	2 ³ /8	60	2 ³ /8	60							
D	6 ⁵ /8	168	11 ¹ /8	283	6 ¹ /4	159	10 ¹ /4	260							
E	16 ³ /4	425	21 ¹ /8	537	16 ³ /4	425	207/8	530							
F	4	102	4	102	6	152	6	152							
G	9 ³ /8 238		13 ⁷ /8	352	9 ¹ / ₄	235	13 ¹ /4	337							
Н	3 ³ /8	86	3 ³ /8	86	4	102	4	102							



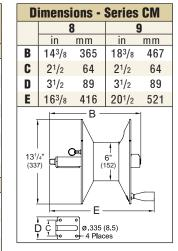


CU6050LN



CT6100HN

	Model w/o hose		ping ight	Ho: I.I		Ho: O.I		Ho: Len		Press	sure	NPT(F) Reel Outlet	NPT(F) Reel Inlet	Size Index
	W/U IIUSC	lbs	kg	in	mm	in	mm	ft	m	psi	bar	in	in	#
	Low Pressu	r <mark>e Air</mark>	/Wate	r Reel	s N	laximu	m tem	peratu	re 15() °F (65	°C)			
os 🛊	CU6050LN	12	5	3/8	10	.600	15	50	15	300	21	3/8	3/8	1
QS)	CU6100LN	16	7	3/8	10	.600	15	100	30	300	21	3/8	3/8	2
	CU8050LN	13	6	1/2	13	.750	19	50	15	300	21	1/2	1/2	3
	CU8100LN	20	9	1/2	13	.750	19	100	30	300	21	1/2	1/2	4
	CT6050LN	13	6	3/8	10	.600	15	50	15	300	21	1/2	1/2	5
	CT6100LN	17 7.5		3/8	10	.600	15	100	30	300	21	1/2	1/2	6
	CT8050LN	13 6		1/2	13	.750	.750 19		15	300	21	1/2	1/2	5
	CT8100LN	17	7.5	1/2	13	.750	19	100	30	300	21	1/2	1/2	6
	High Pressu	re Wa	ash Re	els	Maxi	mum te	emper	ature 2	10 °F	(99 °C)				
şЩ)	CT6050HN	13	6	3/8	10	.730	19	50	15	5000	345	3/8	1/2	5
QS	CT6100HN	17	7.5	3/8	10	.730	19	100	30	5000	345	3/8	1/2	6
	CTJ6200HN	28	13	3/8	10	.730	19	200	61	5000	345	3/8	1/2	7
şЩ)	CM6050HN	14	6.5	3/8	10	.730	19	50	15	5000	345	3/8	1/2 (M)	8
	CM6100HN	18	8	3/8	10	.730	19	100	30	5000	345	3/8	1/2 (M)	9
	Reels are supplied	d withou	ut hose;	assembli	ies will	be quoted	d upon r	equest.						



Models listed with an icon can ship same day upon request when the order is received by 11:30 AM Eastern Time for quantities of 10 or fewer.



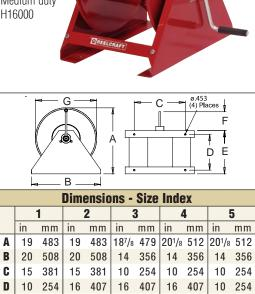
Hand Crank / Motor Driven Reels | Series H / 30000

Medium Duty Hand Crank Reels Series H - Air/Water/Oil/Grease - 3/8", 1/2", 3/4" I.D.

Series H is an economical reel designed for medium duty applications requiring long lengths of hose. It is equally suited for plant or field use such as turf care, pest control, steam cleaning and more. Shipped completely assembled, ready to install.

	Model without		ping ight	Ho I.	se D.	Hos O.D		Ho: Len		Press	sure	NPT(F) Reel Outlet	NPT(F) Reel Inlet	Size Index
	hose	lbs	kg	in	mm	in ı	nm	ft	m	psi	bar	in	in	#
	Low Press	ure /	\ir/W	ater	Hose	e Reels	S M	ax ten	npera	ature 1	50 °F	(65 °C)		
	H16000	32	15	3/8	10	.600	15	300	91	500	35	1/4	3/8	1
	H26000	34	15	3/8	10	.600	15	450	137	500	35	1/4	3/8	2
	H18005	33	15	1/2	13	.750	19	175	53	1000	69	1/2	1/2	5
CA	H18000	34	15	1/2	13	.750	19	200	61	1000	69	1/2	1/2	1
	H28005	34 15		5 1/2 13		.750	19	300	91	1000	69	1/2	1/2	4
	H28000	37	17	1/2	13	.750	19	300	91	1000	69	1/2	1/2	2
	H19000	33	15	3/4	19	1.075	27	105	32	1000	69	3/4	3/4	1
	H29005	36	16	3/4	19	1.075	27	100	30	1000	69	3/4	3/4	3
	H29000	41	19	3/4	19	1.075	27	150	46	1000	69	3/4	3/4	2
	Medium P	ressi	ure O	il Ho	se R	eels	Max	tempe	eratu	re 210	°F (99	9 °C)		
	H16000 M	32	15	3/8	10	.710	18	300	91	3000	207	3/8	3/8	1
CA	H18000 M	34	15	1/2	13	.850	22	200	61	3000	207	1/2	1/2	1
	H19000 M	38	17	3/4	19	1.188	30	80	24	3000	207	3/4	3/4	1
	H29000 M	35	16	3/4	19	1.188	30	150	46	3000	207	3/4	3/4	2
	High Press	sure	Grea	se Ho	ose I	Reels	Max	temp	eratı	ure 210	°F (9	9 °C)		
	H16000 H	35	16	3/8	10	.730	19	250	76	5000	345	3/8	3/8	1
	Reels are suppl extend and pres												n damage fully	y

Medium duty H16000



121/2 318 181/2 470 181/2 470 181/2 470 121/2 318 5³/₄ 146 5³/₄ 146 5³/₄ 146 5³/₄ 146 5³/₄ 146

173/4 451 173/4 451 153/16 386 173/4 451 173/4 451

Made Hand Crank CA32112 L

Hose Installation: The Series 30000 gooseneck is easily removed from the reel for hose attachment. Simply remove the four fasteners attaching gooseneck to reel, connect hose to the gooseneck and re-connect to the reel. NOTE: Do not discard the O-ring; insure that the O-ring is properly fitted into the grooves when replacing the gooseneck.

Heavy Duty Hand Crank and Motor Driven Reels Series 30000 - Air/Water/Oil - 1/4", 1/2", 3/4", 1" I.D.

Reelcraft's Series 30000 reels are designed for rugged, heavy duty applications requiring long lengths of hose and large storage capacity. All-bolted unitized construction with no welds to fatigue, full flow swivel and heavy gauge steel frame, spool and drum ensure longest service life. Series 30000's vibration-proof, self-locking fasteners are ideal for industrial or field use such as turf care or pest control.

✓ Adjustable spool rotation drag that eliminates hose backlash

Е

F G

Drum diameter 8"

- ✓ Nickel-plated swivel with four O-ring options: AFLAS (standard), Buna, Viton® or -EPR* seals *Standard swivel
- Motor mounting at either end of reel
- Optional lock pin to prevent spool rotation when the reel is not in use, S600874



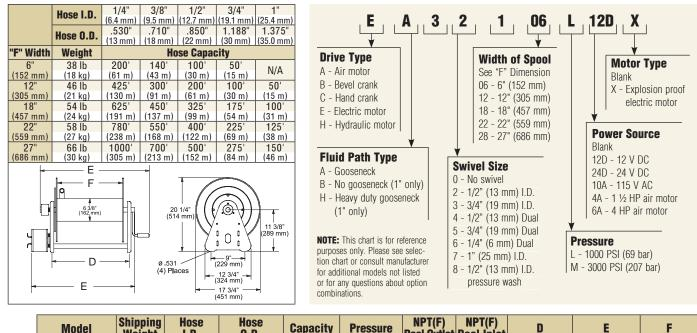
Models listed with an icon can ship same day upon request when the order is received by 11:30 AM Eastern Time for quantities of 10 or fewer. Indiana Warehouse

🕦 Indiana & California Warehouses

California Warehouse

🝁 Canadian Warehouse

Long Hose Lengths | Series 30000



	Model	Weig		I.	D.	0.D		Capa	city	Press	sure	Reel Outlet	Reel Inlet	0		E			F				
	without hose	lbs	kg	in	mm	in r	nm	ft	m	psi	bar	in	in	in	mm	in	mm	in	mm				
[Hand Crank Hos	se Ree	ls T	empera	ature op	perating ra	inge fro	om -20	°F (-2	9 °C) to	+250 °	F (121 °C)											
	CA32106 L	40	18	1/2	13	.750	19	100	30	1000	69	1/2	1/2	9 ³ /4	248	19 ³ /4	502	6	152				
-	CA32112 L	46	21	1/2	13	.750	19	200	61	1000	69	1/2	1/2	15 ³ /4	400	25 ³ /4	654	12	305				
CA	CA32118 L	51	23	1/2	13	.750	19	325	99	1000	69	1/2	1/2	21 ³ /4	552	31 ³ /4	806						
CA	CA32122 L	65	29	1/2	13	.750	19	400	122	1000	69	1/2	1/2	25 ³ /4	654	35 ³ /4	908	22	559				
	CA32128 L	69	31	1/2	13	.750	19	500	152	1000	69	1/2	1/2	30 ³ /4 781		40 ³ /4	1035	27	686				
CA	CA32106 M	42	19	1/2	13	.850	22	100	30	3000	207	1/2	1/2	9 ³ / ₄	248	19 ³ /4	502	6	152				
05	CA32112 M	46	21	1/2	13	.850	22	200	61	3000	207	1/2	1/2	15 ³ /4	400	25 ³ /4	654	12	305				
	CA32118 M	52	24	1/2	13	.850	22	325	99	3000	207	1/2	1/2	21 ³ /4	552	31 ³ /4	806	18	457				
05	CA33106 L	41	19	3/4	19	1.075	27	50	15	1000	69	3/4	3/4	9 ³ /4	248	19 ³ /4	502	6	152				
es os	CA33112 L	46	21	3/4	19	1.075	27	100	30	1000	69	3/4	3/4	15 ³ /4	400	25 ³ /4	654	12	305				
QS	CA33118 L	51	23	3/4	19	1.075	27	175	53	1000	69	3/4	3/4	21 ³ /4	552	31 ³ /4	806	18	457				
	CA33112 M	47	21	3/4	19	1.188	30	100	30	3000	207	3/4	3/4	15 ³ /4	400	25 ³ /4	654	12	305				
	CA33118 M	51	23	3/4	19	1.188	30	175	53	3000	207	3/4	3/4	21 ³ /4	552	31 ³ /4	806	18	457				
	CH37118 L*	64	29	1	25	1.375	35	100	30	1000	69	1	1	21 ³ /4	552	31 ³ /4	806	18	457				
	CH37122 L*	73	33	1	25	1.375	35	125	38	1000	69	1	1	25 ³ /4	654	35 ³ /4	908	22	559				
	CH37128 L*		35	1	25	1.375	35	150	46	1000	69	1	1	30 ³ /4	781	40 ³ /4	1035	27	686				
	Bevel Crank Ho				ature o	perating r		om -20		9 °C) to		°F (121 °C)											
	BA36112 L		26	1/4	6	Twin We	J	250	76	200	14	1/4	1/4	15 ³ /4	400	25 ³ /4	654	12	305				
	BA34112 M	54 24		1/2		Twin Hydraulic			30	3000	207	1/2	1/2	15 ³ /4	400	25 ³ /4	654	12	305				
	Electric Motor										\	C) to +250 °F	· /			·							
	EA32106 L10A	61	28	1/2	13	.750	19	100	30	1000	69	1/2	1/2	9 ³ /4	248	19 ⁵ /8	498	6	152				
CA	EA32112 L12D		29	1/2	13	.750	19	200	61	1000	69	1/2	1/2	15 ³ /4	400	23 ⁷ /8	606	12	305				
	EA32118 L12D	68	31	1/2	13	.750	19	325	99	1000	69	1/2	1/2	21 ³ /4	552	29 ⁵ /8	752	18	457				
	EA33112 L12D	68	31	3/4	19	1.075	27	100	30	1000	69	3/4	3/4	15 ³ /4	400	23 ⁷ /8	606	12	305				
	EA33118 L12D	68	31	3/4	19	1.075	27	175	53	1000	69	3/4	3/4	21 ³ /4	552	29 ⁵ /8	752	18	457				
	EA33112 M12D	71	32	3/4	19	1.188	30	100	30	3000	207	3/4	3/4	15 ³ /4	400	23 ⁷ /8	606	12	305				
	EA33128 M12D	91	41	3/4	19	1.188	30	275	84	3000	207	3/4	3/4	30 ³ /4	781	38 ⁵ /8	981	27	686				
	EA33112 M24D	71	32	3/4	19	1.188	30	100	30	3000	207	3/4	3/4	15 ³ /4	400	23 ⁷ /8	606	12	305				
	EH37118 L12D*		37	1	25	1.375	35	100	30	300	21	1	1	21 ³ /4	552	31	787	18	457				
	Air Motor Drive		_			<u> </u>						ating range fr	(/			°C)						
	AA32112 L4A		28	1/2	13	.750	19	200	61	1000	69	1/2	1/2	15 ³ /4	400	23 ¹ /4	591	12	305				
	AA33106 L4A	59	27	3/4	19	1.075	27	50	15	1000	69	3/4	3/4	9 ³ /4	248	17 ¹ /4	438	6	152				
	AA33112 L6A	68	31	3/4	19	1.075	27	100	30	1000	69	3/4	3/4	15 ³ /4	400	23 ¹ /4	591	12	305				
	All Series 30000 reels thread connections over	are supp er 1/2" ad	lied w	nthout hi suffix n	ose. Ass umber 7	emblies quo) to indicate	BSPT t	n request breads -	. CAUTI example	UN: 10 pr CA33112	event dru M70 *4	um damage, tully All 1" reel models	/ extend and pre s have an 8" (20	ssurize ho 3 mm) di	ose and re ameter dri	wind on th im	ie reel. Foi	all met	/IC				
l		1/2 au	iu uit	ounix III			00111	nouuo	onumpio	0/100112	11110. F		5 navo un o (20	,o minj u									

Many more reel models available in addition to chart. Please contact manufacturer for details.

Note: Weights listed are for crank driven. Add for power driven, electric - all explosion proof 45 lb. (20.41 kg); 12 V DC 1/3 HP 30 lb. (13.61 kg); Air 6 AM 36 lb. (16.33 kg). Capacity chart is reference only.



Hose Reel Cart and Trailer | Series 30000

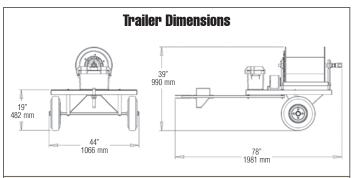
Hose Reel and Trailer



600910

Reelcraft's rugged, self-contained hose reel trailer easily attaches to most off-road vehicles or carts and is pre-drilled 12" or 18" for Series 30000 hose reels. Reels hold up to 100' of 1" I.D. water hose. Makes spot watering easier, quicker and more convenient. Applications include golf courses, athletic fields, sports turfs, grounds maintenance, parks and rec, agriculture and nurseries.

	Hose Reel and Trailer Packages
Package	Items Included
600911	Trailer (600810); Hand rewind hose reel (CB37118 L); 10' lead hose (S600982-10); Roller bracket, top wind (S602133-3)
600910	Trailer (600810); 12 V DC Motor driven hose reel (EB37118 L12D); Switch, complete (S600808); Battery box, battery not included (S600812); Chain guard (S600518); Roller bracket, top wind (S602133-3); Roller bracket, bottom wind (S602132-3); 10' lead hose with 1" I.D. (S600982-10)
600810	Trailer only - does not include hose or reel. Reels designed for trailer include motor driven EB37118 L12D and hand crank CB37118 L. Trailer weight 154 lbs / 70 kg.



Trailer designed for off-road use only, not for passenger transport. Maximum weight capacity 400 pounds. Maximum speed 15 miles per hour. Trailer, reel and accessories sold separately



Additional Series 30000 Accessories

S600812 Battery Box Battery not included. Supplied with mounting

Inside dimensions = 9" height x 14" width x $7^{1}/2^{"}$ depth

600814 Battery Cable Connector Battery not included.

See page 48 for switches, motors and chain guards, page 49 for inlet hoses and page 50 for replacement hoses.

Portable Hose Reel and Cart



	Hose Reel and Cart Packages
Package	Items Included
600965	12" hand crank hose reel (CA32112 L); 12" hand cart with pneumatic tires (600741-1); 10' inlet hose (600962)
600966	12" hand crank hose reel (CA32112 L); 12" hand cart with semi-pneumatic tires (600741-2); 10' inlet hose (600962)
600967	12" hand crank hose reel (CA33112 L); 12" hand cart with pneumatic tires (600741-1); 10' inlet hose (600963)
600968	18" hand crank hose reel (CB37118 L); 18" hand cart with pneumatic tires (600885-1); 10' inlet hose (S600982-10)

Made

Additional Accessories

Battery box (battery not included): S600812 Battery cable connector: 600814 Chain guard: S600518

Hose: 1" ID x 100', 1" NPT x 1" NPSH: S600982-100 Hose: 3/4" ID x 150', 3/4" NPT x 1" NPSH: 601044-150 Inlet hose: 1" ID x 10', 1" NPT x 1" NPSH: S600982-10 Operating switch: S600808

Garden Fitting Conversion Kit

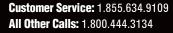
1/2" NPTM x 3/4" NH: 260729 3/4" NPTM x 3/4" NH: 261702

Note: Refer to pages 24 and 25 for Series 30000 hose reel dimensions and specifications.



		Cart	Size					
	Pneumatic	6007	41-1	6008	85-1			
	Semi-Pneumatic	600741-2 600885						
		in	mm	in	mm			
	A		Adjus	table*				
	В	23 ³ /4	603	28 ³ /4	730			
C B B	C	18 ¹ /4	464	181/4	464			
*Handle height of cart is adjustable to 35	9/8", 38 ⁵ /8", 41 ¹ /2"	or 44 ¹ /2"	. Eight	⁵ /16" (811	nm)			

diameter mounting holes.



Reelcraft's Reel Configurator

Large Frame Reels - Series 1200, 2400, 3900 & 3700

1/2" to 2" I.D.; hose lengths to 610' and more

Reelcraft's new reel configurator quickly and accurately quotes large frame reels. Simply answer a few questions about your reel needs and the configurator can instantly quote your reel. It will also create a 3D model from which a sales drawing and bill of material can be generated that can be sent out for your review. The new configurator allows for shorter lead times for large frame reels and increases the accuracy of the available combinations of reel options.

Improved response time

The configurator has greatly improved our response time to the customer. The traditional 2-3 day quote time has been reduced to only 20 minutes.

More accurate quotes

The configurator's rules based system eliminates incompatibilities and increases the accuracy of the available combinations of reel options. It will also create a 3D model from which a sales drawing and bill of material can be generated that can be sent out for your review.

Reduced product lead time

The improved response time and quote procedure have also decreased the product lead time. The standard 4-6 week product lead time can be reduced to a mere 2-3 weeks with most configured products.

Current capacity

The configurator currently covers 85% of the standard large frame reels sold and manufactured by Reelcraft with hose I.D.'s ranging from 1/2" to 2". More sizes will become available as released.

For an accurate quote, please advise:

- 1. Product to be handled such as air, oil, water, etc.
- 4. Desired drive type such as hand crank, electric motor, air motor, etc.
- 2. Maximum operating pressure in PSI.
- 3. Hose inside diameter (I.D.) and length.
- Any special or additional accessories needed.

NOTE: Not all options are available in every combination. All large frame reels are supplied without hose. Reelcraft's configured reels and custom reels are built to order and not returnable.

Custom Capabilities

Don't see what you need? Reelcraft's engineered products group custom builds to your specifications.

- Very few size and weight constraints
- Special finishes / paint options
- Various drive types

- Wide range of pressures
- No minimum quantities



Series 1200 - 1/2", 3/4", 1" I.D.



Series 2400 - 1/2", 3/4", 1" I.D.



Series 3900 - 1", 1¹/4", 1¹/2" I.D.



Series 3700 - 2" I.D.



Large Frame Reels | Nordic Heavy Duty Solutions

Reelcraft's Engineered Product Solutions

Full Flow Design

The goose neck is contoured to match the drum diameter, which allows smooth hose wrapping and unimpeded flow.

Long Service Life

Swivel incorporates a permanently lubricated ball bearing.

Adjustable Hose Tension –

The brake can be adjusted to suit the application requirements.

Trouble-Free Rewinding

Chain and sprocket drive ensures smooth and consistent operation.

D	rive Options	Series	-
E	12 V DC	1200	
NJ	24 V DC	2400	
EP	*12 V DC Exp	3900	
EA	*115 V AC Exp	3700	
EX	*230 V AC Exp		
EJ	*24 V DC Exp		
HD	Hydraulic		
AF	11/2 HP Air		
AR	4 HP Air		
BC	Bevel Crank		
HC	Hand Crank		
S	Storage		
	Cable Reel		
*Ex	p=Explosion proo	f motor	
	Material Option	ns/	
	Drive Size		
	1/2" Pitch Chain	###5	
	5/8" Pitch Chain		
	3/4" Pitch Chain		
	Gear Driven		
	m. Frame/Spool		
	S.S. Frame/Spool		
	S.S. Frame/Spool	##8#	
Sev	ver Cleaning Reel	##15	
	Twin Hose	####T	

Meets or Exceeds Military Vibration for Truck Transport test. MIL-STD-810F 500,000 mile equivalent

Long Service Life

The spool axial is supported by independent self-aligning bearing.

Free Rotation While Pressurized

The swing joint and spindle allows reel to freely rotate while fluid is pressurized.

Precise Rigid Construction

Proprietary unitized tie rods are zinc plated offering greater strength and resistance to vibration and corrosion.

Ultimate Corrosion Resistance

Individually powder coated components insure maximum coverage and resistance to corrosion. Stainless steel fasteners are standard.

15	Series	Head Dia.	-	Drum Length	٦		read ize	Ir	niet/Outlet Thread		hread Style		Fluid Path Material	P	ressure	lı	nlet Style	Fluid Path Location/ Direction				olor ode
	1200	19	ſ	6"-36"	5	D	1/2"	FM	Female In/	NP	NPT	A	Aluminum	LP	0-600	1	Straight	1	Left Hand Top Wind		RF	Red
	2400	21		in 2"	7	5	3/4"				-			1K	600-1000	2	90°	2	Left Hand Bottom Wind		BE	Black
хр	3900	23	L	increments	1	D	1"	FF	Female In/Out	BT	BSPT	S	Stainless	3K	1000-3000	5	1" LPG	3	Right Hand Top Wind	۱	N	Nhite
Ехр	3700	25			12	2	11/4"	MF	Male In/					5K	3001-5000	6	11/2" LPG	4	Right Hand Bottom Wind		G (Grey
Ехр	5900	28			1	5	11/2"	IVIF	Female Out					6K	5001-6000						S	Silver
хр		31			2	D	2"	MM	Male In/Out					10K	10,000							
		36			2	5	21/2"	νм	Grooved fitting					15K	15,000				Additional Options			
		39			3	D	3"	A IAI	In/Male Out									Id	ler			
		46			4	D	4"	VF	Grooved fitting									С	hain Guard			
k								۷F	In/ Female Out									R	oller Bracket (Top)			
<																		R	oller Bracket (Bottom)			

Part No. Example: EP3900-23-28-15FFNPALP21-R00

EP(12VDC Electric Explosion Proof Motor) 3900(Series 3900 Hose Reel) -23(23" Head Dia.) -28(28" Drum Length) -15(1-1/2" Thread Size) FF(Female In/Out Thread Type) NP(NPT Thread Style) A(Aluminum Fluid Path) LP(0-600 PSI) 2(90° Inlet) 1(Left Hand Top Wind Fluid Path Location/Direction) R(Red)

Idler	
Chain Guard	
Roller Bracket (Top)	٦
Roller Bracket (Bottom)	
Inboard Motor	
Brake	
Auxiliary Bevel Crank	٦
Hose Boss (Guide)	
Junction Box	
Explosion Proof Switch	
Solenoid	٦
Circuit Breaker	
Control Valve	

NOTE: Not all options available in every combination. Actual assigned part numbers will vary. Please contact manufacturer for price and availability.

Heavy Duty Large Frame Reels Nordic Series 1200

1" fluid path for 1/2" through 1" I.D. hose

Rewind: Direct crank rewind or chain and sprocket drive powered by A.C. or D.C. electric motor, compressed air motor or hydraulic motor. Crank is not supplied on power rewind models. A pin lock assembly is optional on manual rewind reels. A 3/8" pitch chain is standard.

Inlet: 1/2" up to 1" female/male NPT 90° swivel joint. Straight swivel joint may be specified at extra cost.

The standard color for this series is red.

Gooseneck: 1/2", 3/4", 1" female NPT. Other sizes and/or threads, including garden hose thread, can be furnished when specified.



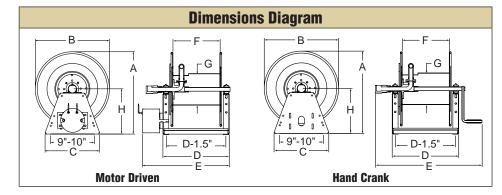
Shown with optional three-way roller bracket.

Nonexplosion-proof motor is standard "E" (pictured). Explosion proof (EP) motor is available upon request.



Built to order, not returnable.

Product temperatures range from -20 °F to +225 °F and standard pressures to 3000 psi. Other temperatures or pressures can be furnished at extra cost; consult manufacturer.



Hose I.D.	in	1/2	3/4	1			• • •							D 1	D ¹ · · · ·					
11000 1101	mm	13	19	25			Spe	CITIC	ation	- HO	se Ca _l	pacit	y and	Keel	Dime	nsior	IS			
Hose O.D.	in mm	0.875 22	1.28 33	1.563 40	KEY: CRK	= hand cran	k; "E" = nor	nexplo	sion-pro	oof elec	tric moto	or; EP =	explosi	ion-proo	of motor	; AIR =	air moter;	BEVEL	= beve	crank
Model		Hose	Length	I	Weight Crank*	Weight Motor*	Weight Bevel*		A	В	C	D	E CRK	Е "E"	E EP	E AIR	E BEVEL	F	G	H
1200-19-6	ft	120	40	35	41 LB	58 LB	48 LB	in	21.1	19	14	11	22	16.5	18.5	16	24	6	8	11.6
	m	37	12	11	19 KG	26 KG	22 KG	mm	536	483	356	279	559	419	470	406	610	152	203	295
1200-19-12	ft	255	95	80	43 LB	60 LB	50 LB	in	21.1	19	14	17	28	22.5	24.5	22	30	12	8	11.6
	m	78	29	24	20 KG	27 KG	23 KG	mm	536	483	356	432	711	572	622	559	762	305	203	295
1200-19-18	ft m	395 120	145 44	125 38	44 LB 20 KG	61 LB 28 KG	51 LB 23 KG	in mm	21.1 536	19 483	14 356	23 584	34 864	28.5 724	30.5 775	28 711	36 914	18 457	8 203	11.6 295
	ft	490	180	160	45 LB	62 LB	52 LB	in	21.1	19	14	27	38	32.5	34.5	32	40	22	8	11.6
1200-19-22	m	149	55	49	20 KG	28 KG	24 KG	mm	536	483	356	686	965	826	876	813	1016	559	203	295
	ft	630	220	190	46 LB	63 LB	53 LB	in	21.1	19	14	33	44	38.5	40.5	38	46	28	8	11.6
1200-19-28	m	192	67	58	21 KG	29 KG	24 KG	mm	536	483	356	33 838	1118	38.5 978	40.5	38 965	1168	711	203	295
	ft	145	70	40	49 LB	66 LB	56 LB	in	25.1	23	15.25	11	22	16.5	18.5	16	24	6	11.25	13.6
1200-23-6	m	44	21	12	22 KG	30 KG	25 KG	mm	638	584	387	279	559	419	470	406	610	152	286	345
4000 00 40	ft	315	160	100	51 LB	68 LB	58 LB	in	25.1	23	15.25	17	28	22.5	24.5	22	30	12	11.25	13.6
1200-23-12	m	96	49	30	23 KG	31 KG	26 KG	mm	638	584	387	432	711	572	622	559	762	305	286	345
1000 00 10	ft	490	250	155	52 LB	69 LB	59 LB	in	25.1	23	15.25	23	34	28.5	30.5	28	36	18	11.25	13.6
1200-23-18	m	149	76	47	24 KG	31 KG	27 KG	mm	638	584	387	584	864	724	775	711	914	457	286	345
1200-23-22	ft	610	300	195	53 LB	70 LB	60 LB	in	25.1	23	15.25	27	38	32.5	34.5	32	40	22	11.25	13.6
1200-23-22	m	186	91	59	24 KG	32 KG	27 KG	mm	638	584	387	686	965	826	876	813	1016	559	286	345
1200-23-28	ft	780	370	240	54 LB	71 LB	61 LB	in	25.1	23	15.25	33	44	38.5	40.5	38	46	28	11.25	13.6
1200-23-20	m	238	113	73	24 KG	32 KG	28 KG	mm	638	584	387	838	1118	978	1029	965	1168	711	286	345

Refer to page 28 to build a representative model number. Final part number assigned upon quote. Refer to chart on page 31 for weight adders.

Reelcraft's reel configurator can quickly and accurately quote standard large frame reels.

Refer to page 27 for more information.



Heavy Duty Large Frame Reels Nordic Series 2400

 $1/2^{"}$, $3/4^{"}$ or 1" fluid path for $1/2^{"}$ through 1" I.D. hose

Rewind: Gear-drive rewind or chain and sprocket drive powered by A.C. or D.C. electric motor, compressed air motor or hydraulic motor.

Inlet: ¹/₂" up to 1" female/male NPT 90° swivel joint. Straight swivel joint may be specified at extra cost.

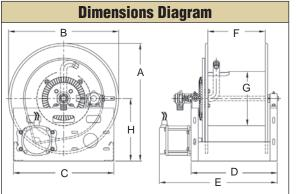
Gooseneck: 1/2" up to 1" female/male NPT. Other sizes and/or threads, including male NST and male garden hose thread, can be furnished when specified.

Product temperatures from -20 °F to +225 °F and standard pressures to 3000 psi. Reels to operate at other temperatures or pressures can be furnished at extra cost, consult manufacturer. The standard color for this series is red or gray. Add 12" to B dimension when crank is in rewind position.



now standard

Shown with optional bevel crank.



Fire Service / Booster Reels

The aluminum Series 2450 reel for booster hose is

corrosion-resistant and weighs up to 50% less than standard steel booster reels. Features include an aluminum spool and frame assembly, plated steel fluid path and plated sprocket and fasteners. No painting or finishing is required.

Built to order, not returnable.



Made

Hose I.D.	in mm	1/2 13	3/4 19	1 25							Hose									
Hose O.D.	in mm	.875 22	1.281 33	1.563 40			KEY:	CRK =	hand cr	ank; EL(C = elec	tric mote	or; HYD	= hydra	ulic mo	tor; AIR	= air mo	otor		
Model	(ot		e Length engths ava	ilable)	Est. Weight		A	B CRK	B ELC	B AIR	B Hyd	C	D	E CRK	E ELC	E AIR	E Hyd	F	G	H
2400-19-16	ft	285	110	60	70 LB	in	22.5	21	21	21	21	21	22	26	29	28	28	16	11.25	13
	m	87	34	18	32 KG	mm	572	533	533	533	533	533	559	660	737	711	711	406	286	330
2400-23-14	ft	390	175	110	74 LB	in	24.5	23	23	23	23	21	20	24	27	26	26	14	11.25	13
	m	119	53	34	34 KG	mm	622	584	584	584	584	533	508	610	686	660	660	356	286	330
2400-23-18	ft	490	250	155	78 LB	in	24.5	23	23	23	23	21	24	28	31	30	30	18	11.25	13
	m	149	76	47	35 KG	mm	622	584	584	584	584	533	610	711	787	762	762	457	286	330
2400-23-20	ft	535	265	170	80 LB	in	24.5	23	23	23	23	21	26	30	33	32	32	20	11.25	13
	m	163	81	52	36 KG	mm	622	584	584	584	584	533	660	762	838	813	813	508	286	330
2400-23-24	ft	660	320	210	84 LB	in	24.5	23	23	23	23	21	30	34	37	36	36	24	11.25	13
	m	201	98	64	38 KG	mm	622	584	584	584	584	533	762	864	940	914	914	610	286	330
2400-25-8	ft	265	135	95	72 LB	in	26.5	25	25	25	25	21	14	18	21	20	20	8	11.25	14
	m	81	41	29	33 KG	mm	673	635	635	635	635	533	356	457	533	508	508	203	286	356
2400-25-14	ft	465	225	150	74 LB	in	26.5	25	25	25	25	21	20	24	27	26	26	14	11.25	14
	m	142	69	46	34 KG	mm	673	635	635	635	635	533	508	610	686	660	660	356	286	356
2400-31-8	ft	465	205	155	74 LB	in	32.5	31	31	31	31	24	14	18	21	20	20	8	11.25	17
	m	142	62	47	34 KG	mm	826	787	787	787	787	610	356	457	533	508	508	203	286	432
2400-31-10	ft	565	240	185	76 LB	in	32.5	31	31	31	31	24	16	20	23	22	22	10	11.25	17
	m	172	73	56	34 KG	mm	826	787	787	787	787	610	406	508	584	559	559	254	286	432
2400-31-16	ft	925	410	305	80 LB	in	32.5	31	31	31	31	24	22	26	29	28	28	16	11.25	17
	m	282	125	93	36 KG	mm	826	787	787	787	787	610	559	660	737	711	711	406	286	432

Refer to page 28 to build a representative model number. Final part number assigned upon guote. Refer to chart on page 31 for weight adders.

Reelcraft's reel configurator can quickly and accurately quote standard large frame reels. Refer to page 27 for more information.

Heavy Duty Large Frame Reels Nordic Series 3900

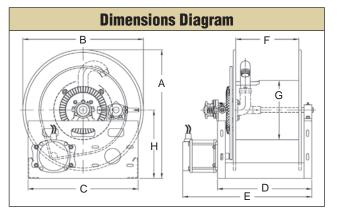
 $1^{1/2}$ " fluid path for 1" through $1^{1/2}$ " I.D. hose

Rewind: Gear-drive rewind or chain and sprocket drive powered by A.C. or D.C. electric motor, compressed air motor or hydraulic motor.

Inlet: 2" straight grooved fitting with 1¹/2" female NPT straight swivel joint is standard. 2" 90° grooved fitting with 1¹/2" NPT female available at extra cost.

Gooseneck: 1", 1¹/₄" and 1¹/₂" female/male NPT outlet. Other sizes and/or threads can be furnished and must be specified.

Add 12" to B dimension when crank is in rewind position. The standard color for this series is red or gray.





Built to order, not returnable.

Standard seals maximum temperature 174 °F (79 °C) and minimum temperature -20 °F (-29 °C). Extreme temperature seals maximum temperature 400 °F (204 °C) and minimum temperature -50 °F (-45 °C) and standard pressures to 600 psi. Other temperatures or pressures can be furnished at extra cost, consult manufacturer.

Note: Weights shown in chart	<u>Prefix</u>	<u>Type</u>	<u>LB / KG</u>
are for crank rewind models.	EP	Electric	42 / 19
Add these amounts and model	А	Air	26 / 12
number prefix for power rewind models.	Η	Hyd	26 / 12

Ho	ose I.D.	in mm	1 25	1 1/4 32	1 3/8 35	1 1/2 38			Snr	ecific	ation	ı - Hr	nse C	anac	itv a	nd Re	eel Di	imen	sinns			
Ho	se 0.D.	in	1.563	1.813	2.000	2.063		KEY									aulic m				r	
		mm	40	46	51	52	Est.			B	B	В	В			E	E	E	E			
ľ	Nodel			Hose Len	gth		Weight		A	CRK	ELC	AIR	HYD	C	D	CRK	ELC	AIR	HYD	F	G	H
3900)-19-16	ft	60	50	50	45	90 LB	in	22.5	21	21	21	21	21	22	26	29	28	28	16	11.25	13
0000	, 10 10	m	18	15	15	14	41 KG	mm	572	533	533	533	533	533	559	660	737	711	711	406	286	330
3900)-19-20	ft m	70 21	65 20	60 18	55 17	93 LB 42 KG	in mm	22.5 572	21 533	21 533	21 533	21 533	21 533	26 660	30 762	33 838	32 813	32 813	20 508	11.25 286	13 330
		ft	100	60	60	50	87 LB	in	24.5	23	23	23	23	21	18	22	25	24	24	12	11.25	13
3900)-23-12	m	30	18	18	15	39 KG	mm	622	584	584	584	584	533	457	559	635	610	610	305	286	330
2000)-23-18	ft	155	90	95	85	93 LB	in	24.5	23	23	23	23	21	24	28	31	30	30	18	11.25	13
3900	J-23-10	m	47	27	29	26	42 KG	mm	622	584	584	584	584	533	610	711	787	762	762	457	286	330
3000)-23-20	ft	170	110	105	95	95 LB	in	24.5	23	23	23	23	21	26	30	33	32	32	20	11.25	13
3300	5-23-20	m	52	34	32	29	42 KG	mm	622	584	584	584	584	533	660	762	838	813	813	508	286	330
3900)-23-26	ft	225	140	135	125	100 LB	in	24.5	23	23	23	23	21	32	36	39	38	38	26	11.25	13
3300	-23-20	m	69	43	41	38	45 KG	mm	622	584	584	584	584	533	813	914	991	965	965	660	286	330
3900)-23-28	ft	240	150	145	135	103 LB	in	24.5	23	23	23	23	21	34	38	41	40	40	28	11.25	13
3300	, 23 20	m	73	46	44	41	47 KG	mm	622	584	584	584	584	533	864	965	1041	1016	1016	711	286	330
3900)-23-36	ft	325	190	185	180	111 LB	in	24.5	23	23	23	23	21	42	46	49	48	48	36	11.25	13
0000	20 00	m	99	58	56	55	50 KG	mm	622	584	584	584	584	533	1067	1168	1245	1219	1219	914	286	330
3900)-25-12	ft	135	90	60	50	89 LB	in	26.5	25	25	25	25	21	18	22	25	24	24	12	11.25	14
		m	41	27	18	15	40 KG	mm	673	635	635	635	635	533	457	559	635	610	610	305	286	356
3900)-25-20	ft	230 70	160 49	105 32	95 29	97 LB	in	26.5	25	25	25	25	21	26	30	33	32	32	20	11.25	14
		m					44 KG	mm	673	635	635	635	635	533	660	762	838	813	813	508	286	356
3900)-31-12	ft	215 66	155 47	125 38	105 32	92 LB 42 KG	in mm	32.5 826	31 787	31 787	31 787	31 787	24 610	18 457	22 559	25 635	24 610	24 610	12 305	11.25 286	17 432
		m ft	305	210	170	150	96 LB	in	32.5	31	31	31	31	24	22	26	29	28	28	16		432
3900)-31-16	m	93	64	52	46	44 KG	mm	32.5 826	787	787	787	787	610	559	660	737	20 711	711	406	11.25 286	432
		ft	365	290	210	190	100 LB	in	32.5	31	31	31	31	24	26	30	33	32	32	20	11.25	17
3900)-31-20	m	111	88	64	58	45 KG	mm	826	787	787	787	787	610	660	762	838	813	813	508	286	432

Refer to page 28 to build a representative model number. Final part number assigned upon quote.

Reelcraft's reel configurator can quickly and accurately quote standard large frame reels.

Refer to page 27 for more information.



Liquid Propane Reels | Nordic Series 3900 LPG / 80000 / D80000

Heavy Duty Large Frame Reels Nordic Series 3900 LPG 1¹/2" or 2" fluid path for 1" through 2" I.D. hose **Rewind:** Gear-drive or chain and sprocket drive powered by explosion proof A.C. or D.C. electric motor, compressed air motor or hydraulic motor. Now available in **Inlet:** Full Circle[®] UL approved swivels polished aluminum available in 1", $1^{1}/2^{"}$ and 2" as standard. Hose Boss (optional accessory) The Hose Boss Rewind Assist consists of a rewind switch mounted in an extended arm with two hose rollers. Assists in Made Inset: Nordic efficiently and safely unwinding and rewinding hose. Series 3900 LPG with optional Hose Boss **Heavy Duty Spring Retractable Reels** Series 80000/D80000 - 1/2", 3/4", 1" I.D. LP82000 OL Choose a reel model from the chart Flange/End Plate Material Hose Boss below, then use the suffix codes below Series 80000 Hose not S Stainess Steel to choose a flange/end plate material. included Carbon steel Ρ Carbon Steel With Full Circle® swivel

Model	Hose	e I.D.	Hose ().D.	Capa	city	Pres	sure	Wei	ight	/	1		B	0	;	I	D	E		F	:
without hose	in	mm	in r	nm	ft	m	psi	bar	lbs	kg	in	mm	in	mm	in	mm	in	mm	in	mm	in	mm
Series 80000 / D8	0000:	Spring	g Driven	Ree	s																	
LP82000 OL0*	1/2	13	.845	21	100	30	300	21	82	37	25 ³ /8	645	24	610	10	254	6	152	15 ³ /8	391	8 ¹ /8	206
LP83000 OL0*	3/4	19	1.188	30	50	15	350	24	82	37	25 ³ /8	645	24	610	10	254	6	152	15 ³ /8	391	8 ¹ /8	206
LPD83000 OL0*	3/4	19	1.188	30	75	23	350	24	77	35	25 ³ /8	645	24	610	10 ¹ /2	267	7 ⁷ /8	200	17 ³ /4	451	10 ³ /8	264
LPD84000 OL0*	1	25	1.500	38	50	15	350	24	77	35	25 ³ /8	645	24	610	10 ¹ /2	267	7 ⁷ /8	200	17 ⁷ /8	454	10 ³ /8	264
*Choose flange/end plate	matoria	I from c	harte above	Rofor	to page	13 for /	dimoneic	on chart														

*Choose flange/end plate material from charts above. Refer to page 13 for dimension chart

Hose I.D.	in mm	1 25	1 1/4 32	1 1/2 38	2 51		Spe	ecificati	on - Hos	se Capa	city and	l Reel D	imensio	ns	
Hose O.D.	in mm	1.563 40	1.813 46	2.063 52	2.563 65		R	efer to ch	art on pa	ge 31 for	Series 39	00 LPG diı	mensions.		
Model		H	lose Len	gth		Est. Weight		A	В	C	D	E	F	G	H
3900-19-20	ft m	70 21	65 20	55 17		103 LB 47 KG	in mm	22.5 572	21 533	21 533	26 660	33 838	20 508	11.25 286	13 330
3900-23-16	ft m	140 43	80 24	75 23		100 LB 45 KG	in mm	24.5 622	23 584	21 533	22 559	29 737	16 406	11.25 286	13 330
3900-23-20	ft m	170 52	110 34	95 29		105 LB 48 KG	in mm	24.5 622	23 584	21 533	26 660	33 838	20 508	11.25 286	13 330
3900-23-24	ft m	210 64	130 40	115 35		110 LB 50 KG	in mm	24.5 622	23 584	21 533	30 762	37 940	24 610	11.25 286	13 330
3900-25-14	ft	150 46	105 32	65 20		102 LB 46 KG	in mm	26.5 673	25 635	21 533	20 508	27 686	14 356	11.25 286	14 356
3900-25-18	ft	210 64	135 41	85 26		105 LB 48 KG	in mm	26.5 673	25 635	21 533	24 610	31 787	18 457	11.25 286	14 356
3900-23-26	ft m			95 29	35 11	112 LB 51 LG	in mm	24.5 622	23 584	21 533	32 813	39 991	26 660	15 381	13 330
3900-31-12	ft m			95 29	55 17	102 LB 46 KG	in mm	32.5 826	31 787	24 610	18 457	25 635	12 305	15 381	17 432
3900-31-22	ft m			185 56	110 34	115 LB 52 KG	in mm	32.5 826	31 787	24 610	28 711	35 889	22 559	15 381	17 432

Refer to page 28 to build a representative model number including LPG swivel. Refer to charts on page 13 and 31 for dimensions.

Built to order, not returnable.

Heavy Duty Large Frame Reels Nordic Series 3700 & 5900

2", 3" or 4" fluid path for $1^{1}/2^{"}$ through 4" I.D. hose

Rewind: Gear-drive crank rewind or chain and sprocket drive powered by A.C. or D.C. electric motor, compressed air motor or hydraulic motor.

Inlet: 2" (Series 3700) / 3" (Series 5900) straight grooved fitting is standard. 4" (Series 5900) 90° grooved fitting and 24" diameter drum is standard. 90° grooved fitting swivel joint available at extra cost.

Gooseneck: 2" (Series 3700) / 3" (Series 5900) / 4" (Series 5900) female NPT. Other sizes and/or threads can be furnished and must be specified.

Series 5900 product temperatures from -50 °F to +400 °F and standard pressures to 300 psi. Series 3700 standard seals maximum temperature 174 °F (79 °C) and minimum temperature -20 °F (-29 °C). Extreme temperature seals maximum temperature 400 °F (204 °C) and minimum temperature -50 °F (-45 °C).

1/2" pitch chain now standard





Nordic Series 3700 Shown with optional bevel crank.

Nordic Series 5900 Shown with optional bevel crank.



Standard pressures to 300 psi. Other temperatures or pressures can be furnished at extra cost, consult manufacturer. The standard color for this series is red or gray. Add 12" to B dimension when crank is in rewind position.

Built to order, not returnable.

Hose I.D.	in mm	1 1/2 38	2 51	2 1/2 64	3 76	4 102											eel D					
Hose O.D.	in mm	2.063 52	2.563 65	3.188 81	3.75 95	4.75 121		KE	Y: CRI	K = har	id cranl	k; ELC	= electr	ric mot	or; HY[) = hyd	raulic r	notor; /	AIR = a	ir moto	r	
Model			Hose	Length	I		Est. Weight		A	B CRK	B ELC	B AIR	B HYD	C	D	E CRK	E ELC	E AIR	E Hyd	F	G	H
3700-23-20	ft m	70 21	25 8				114 LB 52 KG	in mm	24.5 622	23 584	23 584	23 584	23 584	21 533	26 660	30 762	33 838	32 813	32 813	20 508	15 381	13 330
3700-25-20	ft m	70 21	55 17				124 LB 56 KG	in mm	26.5 673	25 635	25 635	25 635	25 635	21 533	26 660	30 762	33 838	32 813	32 813	20 508	15 381	14 356
3700-25-24	ft m	85 26	75 23				128 LB 58 KG	in mm	26.5	25 635	25 635	25 635	25 635	21 533	30 762	34 864	37 940	36 914	36 914	24 610	15 381	14 356
3700-25-32	ft m	115 35	100 30				136 LB 62 KG	in mm	26.5 673	25 635	25 635	25 635	25 635	21 533	38 965	42 1067	45 1143	44 1118	44 1118	32 813	15 381	14 356
3700-31-12	ft m	95 29	55 17				134 LB 61 KG	in mm		31 787	31 787	31 787	31 787	24 610	18 457	22 559	25 635	24 610	24 610	12 305	15 381	17 432
3700-31-20	ft m	170 52	95 29				142 LB 64 KG	in mm	32.5 826	31 787	31 787	31 787	31 787	24 610	26 660	30 762	33 838	32 813	32 813	20 508	15 381	17 432
3700-31-26	ft m	225 69	135 41				148 LB 67 KG	in mm	32.5 826	31 787	31 787	31 787	31 787	24 610	32 813	36 914	39 991	38 965	38 965	26 660	15 381	17 432
3700-39-16	ft m	230 70	165 50				182 LB 83 KG	in mm	40.5 1029	39 991	39 991	39 991	39 991	24 610	22 559	26 660	29 737	28 711	28 711	16 406	15 381	21 533
3700-39-24	ft m	360 110	250 76				190 LB 86 KG	in mm	40.5 1029	39 991	39 991	39 991	39 991	24 610	30 762	34 864	37 940	36 914	36 914	24 610	15 381	21 533
5900-31-16	ft m		60 18	25 8	20 6		140 LB 64 KG	in mm		31 787	31 787	31 787	31 787	24 610	22 559	26 660	29 737	28 711	28 711	16 406	20 508	17 432
5900-31-24	ft m		90 27	35 11	30 9		150 LB 68 KG	in mm		31 787	31 787	31 787	31 787	24 610	30 762	34 864	37 940	36 914	36 914	24 610	20 508	17 432
5900-31-32	ft m		125 38	50 15	40 12		160 LB 73 KG	in mm	32.5 826	31 787	31 787	31 787	31 787	24 610	38 965	42 1067	45 1143	44 1118	44 1118	32 813	20 508	17 432
5900-36-12	ft m		65 20	30 9	35 11		146 LB 66 KG	in mm	37.5 953	36 914	36 914	36 914	36 914	24 610	18 457	22 559	25 635	24 610	24 610	12 305	20 508	21 533
5900-36-16	ft m		100 30	55 17	45 14	15 5	150 LB 68 KG	in mm		36 914	36 914	36 914	36 914	24 610	22 559	26 660	29 737	28 711	28 711	16 406	20 508	21 533
5900-39-12	ft m		95 29	55 17	35 11	25 8	180 LB 82 KG	in mm	40.5 1029	39 991	39 991	39 991	39 991	24 610	18 457	22 559	25 635	24 610	24 610	12 305	20 508	21 533
5900-39-16	ft m		145 44	90 27	45 14	35 11	200 LB 91 KG	in mm	40.5 1029	39 991	39 991	39 991	39 991	24 610	22 559	26 660	29 737	28 711	28 711	16 406	20 508	21 533
5900-39-24	ft m		220 67	125 38	65 20	60 18	210 LB 95 KG	in mm	40.5 1029	39 991	39 991	39 991	39 991	24 610	30 762	34 864	37 940	36 914	36 914	24 610	20 508	21 533

Refer to page 28 to build a representative model number. Final part number assigned upon quote. Refer to chart on page 31 for weight adders.

Reelcraft's reel configurator can quickly and accurately quote standard large frame reels.

Refer to page 27 for more information.



Heavy Duty Large Frame Reels Petroleum Service

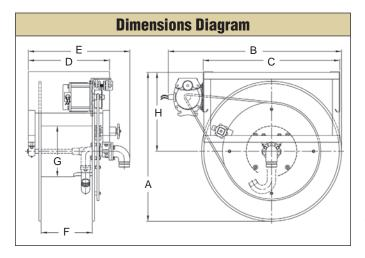
1¹/2" or 2" fluid path for 1¹/4" through 2" I.D. hose

Rewind: Chain and sprocket drive powered by A.C. or D.C. electric motor, compressed air motor or hydraulic motor. 30° manual rewind assembly available at extra cost.

Inlet: 90° 2" grooved fitting is standard. Straight swivel joints may be specified at no extra cost.

Gooseneck: 1¹/4", 1¹/2" or 2" female/male NPT is available. Specify male or female fitting and hose size when ordering.

Brakes and locks: Manual friction brake and air operated caliper brake are standard.







Standard seals maximum temperature 174 °F (79 °C) and minimum temperature -20 °F (-29 °C). Extreme temperature seals maximum temperature 400 °F (204 °C) and minimum temperature -50 °F (-45 °C). Standard pressures to 300 psi. Other temperatures or pressures can be furnished at extra cost; consult manufacturer. The standard color for this series is red or gray.

Hose I.D.	in mm	1 1/4 32	1 3/8 35	1 1/2 38	2 51		Sno	aifiaati	on - Hos	o Cono	oity on	Dool D	imonoid	200	
Hose O.D.	in mm	1.813 46	2.000 51	2.063 52	2.563 65		ohe	GIIIGali	UII - NU:	se vapa	GILY AIIL	I NEEL D	1111611510	JII2	
Model			Hose Len	gth		Est. Weight		A	В	C	D	E	F	G	H
3800-31-10	ft	130	105	85		174 LB	in	33	38.5	30	16	20.25	10	11.25	17.5
	m	40	32	26		79 KG	mm	838	978	762	406	514	254	286	445
3800-31-12	ft	155	125	105		176 LB	in	33	38.5	30	18	22.25	12	11.25	17.5
	m	47	38	32		80 KG	mm	838	978	762	457	565	305	286	445
3800-31-16	ft	210	170	150		180 LB	in	33	38.5	30	22	26.25	16	11.25	17.5
3000-31-10	m	64	52	46		82 KG	mm	838	978	762	559	667	406	286	445
3800-39-7	ft	120	105	105		212 LB	in	41	43.5	32	13	17.25	17	11.25	21.5
2000-22-1	m	37	32	32		96 KG	mm	1041	1105	813	330	438	432	286	546
2000 20 0	ft	160	140	140		214 LB	in	41	43.5	32	15	19.25	9	11.25	21.5
3800-39-9	m	49	43	43		97 KG	mm	1041	1105	813	381	489	229	286	546
0000 00 44	ft	240	175	175		216 LB	in	41	43.5	32	17	21.25	11	11.25	21.5
3800-39-11	m	73	53	53		98 KG	mm	1041	1105	813	432	540	279	286	546
2000 24 42	ft	170	110	110	70	178 LB	in	33	38.5	30	19	24.5	13	15	17.5
3800-31-13	m	52	34	34	21	81 KG	mm	838	978	762	483	622	330	381	445
2000 20 40	ft	230	195	165	110	218 LB	in	41	43.5	32	18	23.5	12	15	21.5
3800-39-12	m	70	59	50	34	99 KG	mm	1041	1105	813	457	597	305	381	546
2000 20 40	ft	305	255	230	165	224 LB	in	41	43.5	32	22	27.5	16	15	21.5
3800-39-16	m	93	78	70	50	102 KG	mm	1041	1105	813	559	699	406	381	546

Refer to page 28 to build a representative model number. Final part number assigned upon quote.

Built to order, not returnable.

Heavy Duty Single Wrap Reels Petroleum / Aviation Fuel Service

 $1^{1}/2^{"}$, 2" or 3" fluid path for $1^{3}/8^{"}$ through 3" I.D. hose

Rewind: Chain and sprocket drive powered by A.C. or D.C. electric motor, compressed air motor or hydraulic motor.

Inlet: 2" grooved fitting is standard for 1" through 2" ID hose. 3" grooved fitting is standard for 2¹/₂" and 3" ID hose. 1¹/₂", 2" and 3" NPT or BSPP available. 90° inlets available.

Gooseneck: 11/2", 2" and 3" NPT or BSPP. Specify male or female threads for gooseneck.

Brakes and locks: Air operated caliper brake and idler assembly is standard. Manual friction brake optional.

Materials: Standard frame and spool assembly are made of heavy duty steel construction. Also available in aluminum. The standard color for this series is red or gray.

Operating pressure: 300 psi maximum. Reels to operate at other pressure ratings available at extra cost. Consult manufacturer.

Operating temperatures: Maximum 400 °F (204 °C) / minimum -50 °F (-46 °C). Reels that are to operate at other temperature ratings are available at extra cost, consult manufacturer.

	•	1 0/0	4 4 /0	0	0 1 /0	0	1				
Hose I.D.	IN	1 3/8	1 1/2	2	2 1/2	3					
11030 1.0.	mm	35	38	51	64	76					
	in	2.000	2.063	2.563	3.063	3.750					
Hose O.D.	mm	51	52	65	81	95					
Model			Hose	Length				A	В	C	H
0000 47	ft	55	50	30	25	20	in	48.5	47	38.5	25
6000-47	m	17	15	9	8	6	mm	1232	1194	978	635
6000-55	ft	80	75	50	40	35	in	55.75	55	38.5	28.25
0000-00	m	24	23	15	12	11	mm	1416	1397	978	718
6000-62	ft	100	100	70	50	50	in	62.75	62	38.5	31.75
0000-02	m	30	30	21	15	15	mm	1594	1575	978	806
6000-68	ft	125	120	85	70	60	in	68.75	68	38.5	34.75
0000-00	m	38	37	26	21	18	mm	1746	1727	978	883
6000-72	ft	150	140	100	80	70	in	72.75	72	38.5	36.75
0000-72	m	46	43	30	24	21	mm	1848	1829	978	933

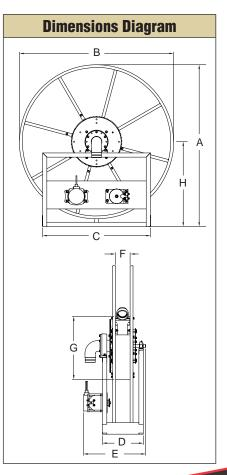
Hose				Dimer	nsions			
I.D.		D		E		F	(3*
1.0.	in	mm	in	mm	in	mm	in	mm
1 3/8"	12	305	18.5	470	2.5	64	18	457
1 1/2"	12	305	18.5	470	2.5	64	18	457
2"	12	305	18.5	470	3.5	89	24	610
2 1/2"	13	330	19.5	495	3.5	89	24	610
3"	14	356	20.5	521	4.5	114	24	610

*Drum diameter conforms to API 1529 Appendix A.

Model numbers are representative. Final part number assigned upon quote.

Built to order, not returnable.





Light/Medium Duty Cord Reels

Reelcraft's new line of light and medium duty cord reels are designed for less strenuous applications in which a capable and long-lasting reel is required. The reels accommodate lengths of 16/3, 14/3, 12/3, and 10/3 diameter cable.

			Dime	ension	is - Si	ize In	dex	
		1		2	2	3	3	4
		in	mm	in	mm	in	mm	in mm
	A	117/8	302	151/4	387	13 ³ /4	349	17 ³ /4 451
	В	9 ¹ / ₄	235	11 ¹ /2	292	11	279	17 ¹ /4 438
	C	3 ³ /4	95	5	127	83/4	222	11 ¹ /8 283
	D	23/4	98	9 ³ /16	233	1/4"	mount	ing holos
	E	2	51	3	76	1		ing holes. re to be
	F	17/8	48	5 ¹ /2	139	-		nore than
	G	⁷ /16	11	⁹ /16	14	1	overhea nanufa	id, consult
G F H	H	N/	Ά	1 ⁵ /8	41		nanuna	

Series LD Cord Reels

Designed for overhead mounting, these reels are compact, feature a powder coated steel housing, adjustable cable stop and a resettable circuit breaker.

Model	Cord	Cord Specifications							Amps	Weight		Size Index
with Cord	Ending	AWG	mm	# Cond	ft	m	Туре	Vonto	h2	lbs	kg	#
LD2040 163 2*	Style 2	16	1.33	3	40	12	SJTW	120	0.3	11	5	1
LD2030 163 9	Style 9	16	1.33	3	30	9	SJTW	125	10	8	4	1
LD2030 143 9	Style 9	14	2.08	3	30	9	SJTW	125	13	9	4	1
*Requires a minimum of 5' hanging cable (outside reel). Designed for ceiling mount. 2' pigtail with 3 prong plug included.												ncluded.

Series LG Cord Reels

The medium duty Series LG cord reels are constructed from high-impact resistant composite materials to be lighter and compact. They may be mounted overhead, on a wall or detatched from the mounting bracket completely. They also feature an adjustable cable stop and a circuit breaker that can be reset.

	Model			Cord	Volte	olts Amps	Weight		Size Index				
	with Cord	Ending	AWG	mm	# Cond	ft	m	Туре	Voita	mpa	lbs	kg	#
QS	LG3050 163 8*	Style 8	16	1.33	3	50	15	SJTW	120	10	13	6	2
	LG3050 143 9	Style 9	14	2.08	3	50	15	SJTW	125	13	14	6	2
OS	LG3040 123 9	Style 9	12	3.32	3	40	12	SJTW	125	15	14	6	2
	*Requires a minimum of five feet hanging cable (outside reel). 3' pigtail with 3 prong plug included.												

Series LH Hand Crank Reels

Designed with the contractor in mind, Series LH medium duty hand crank reels are portable and deliver power where and when it is necessary. They feature four circuit breaker protected outlets and a corrosion resistant powder coating.

	Model	Cord Ending	Cord Specifications							s Amps	Weight		Size Index
	with Cord*		AWG	mm	# Cond	ft	m	Туре	VOILS	лшрэ	lbs	kg	#
QS	LH2080 143	4 Outlets	14	2.08	3	80	24	SJTW	125	10	15	7	3
	LH3100*	4 Outlets	10	5.37	3	100	30	STW	125	15	13	6	4
	*Does not include cord												

Light cord reels are UL listed for the United States. Power cord reels and hand crank reels are UL listed for United States and Canada

Products on this page are warranted for 1 year.

Models listed with an icon can ship same day upon request when the order is received by 11:30 AM Eastern Time for quantities of 10 or fewer. 🕦 Indiana & California California Warehouse 🝁 Canadian Warehouse

Warehouses

Indiana Warehouse



Customer Service: 1.855.634.9109 All Other Calls: 1.800.444.3134

I

Power and Light Cord Reels | Series L4000 / L5000 / L7000 / L 70000

QREELCRAF

Better by Design

Adjustable Bumper Stop

Allows any desired length of cord to be maintained outside the reel.

Corrosion-Resistant

Steel components are individually powder coated to virtually eliminate corrosion.

Reelcraft offers many styles of outlets and lamps ————

- Single receptacle
- Duplex outlet box
- Triple tap
- R.V. plug
- Fluorescent
- Incandescent
- LED
- Flying lead

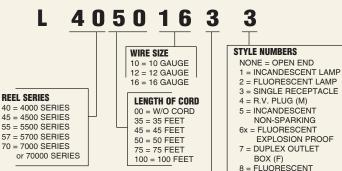
Easy to Mount -

FOR REFERENCE

ONLY

Attaches to most structurally sound surfaces. Edges are curved for safety. **Note:** Swing brackets should be used if cords are pulled at more than 45°, see page 47.





NO. OF CONDUCTORS 2 = TWO CONDUCTOR 3 = THREE CONDUCTOR

4 = FOUR CONDUCTOR

9 = TRI TAP 10 = LED LAMP X = FLYING LEAD

WITH OUTLET

- All models supplied with cord are complete with a 5 foot pigtail and three-prong plug (flying lead reels supplied with conduit box)
- Adjustable cord stop supplied on models with cord

Adjustable Guide Arm

Multiple guide arm positions for versatile uses and easier field adjustment.

Enclosed Drive Spring

Drive mechanism is enclosed for protection against the environment.

Long Life Drive Spring

Declutching arbor virtually eliminates possibility of spring damage due to reverse winding of reel spool.



Structural Strength Robotically welded heavy gauge steel frame.



Model Number Significance

This chart is for reference purposes only. Reels cannot be ordered by selecting from this chart. Please refer to selection charts on pages 38-39 or consult manufacturer for any questions about option combinations.

Model	Outside	C	ord Spe	ecificatio	ns
mouch	Diameter of Cord	AWG	mm²	# Cond.	Туре
600193	.320"530"	16	1.33	3	SJO
1-HR1004-A	.438"624"	12	3.32	3	SJ0
600267	.645"	10	5.37	3	S0
1-HR1004	.625"749"	12	3.32	3	SO
3-HR1004-3	1.06" - 1.30"	6	8.00	3	S0

Power and Light Cord Reels | Series L 4000 / L 5000 / L 7000 / L 70000

		Model	Cord Ending AV		Cor	d Spec	ific	atio	15	Volts	Amne	Ship Wei	ping ght	Size Index
		with Cord	Ending	AWG	G mm²	# Cond.	ft	m	Туре	VUILS	wiiih2	lbs		#
	QS	L 4035 163 3	Single Receptacle	16	1.33	3	35	11	SJTOW	125	13	25	11	1
	os)	L 4050 163 3	Single Receptacle	16	1.33	3	50	15	SJTOW	125	13	26	12	1
	🔶 QS	L 4545 123 3	Single Receptacle	12	3.32	3	45	14	SJEOOW	125	15	27	12	1
	QS	L 5550 123 3	Single Receptacle	12	3.32	3	50	15	SJEOOW	125	15	44	20	3
		L 70075 123 3	Single Receptacle		3.32	3		23	SEOOW	125	15	70		5
	QS	L 70100 123 3	Single Receptacle		3.32	3		30	SEOOW	125	15	74		5
	QS	L 4545 123 3A	Single Receptacle		3.32	3			SJEOOW		20		13	1
	QS	L 5550 123 3A	Single Receptacle		3.32	3			SJEOOW		20	44		3
_ 70100 123 3A	_	L 70075 123 3A	Single Receptacle		3.32	3		23	SEOOW	125	20	70	32	5
	QS	L 70100 123 3A	Single Receptacle		3.32	3		30	SEOOW	125	20	74		5
		L 4545 123 3B	Twist Lock Connector		3.32	3			SJEOOW		20	28		1
Made Made		L 5550 123 3B	Twist Lock Connector		3.32	3		15	SJEOOW		20	44		3
		L 70075 123 3B	Twist Lock Connector	12		3		23	SEOOW	125	20	70		5
			Twist Lock Connector			3	100		SEOOW	125	20	74	34	5
		L 5750 103 4	R.V. Plug		5.37	3	50		SOOW	125	30	50		4
	os 🔪	L 4545 123 7	Duplex Outlet Box w/GFCI (F)*	12	3.32	3	45	14	SJEOOW	125	15	29	13	1
	QS	L 5550 123 7	Duplex Outlet Box w/GFCI (F)*	12	3.32	3	50	15	SEOOW	125	15	45	20	3
A CONTRACT OF A CONTRACT.		L 70075 123 7	Duplex Outlet Box w/GFCI (F)*	12	3.32	3	75	23	SEOOW	125	15	72	33	5
	QS	L 70100 123 7	Duplex Outlet Box w/GFCI (F)*	12	3.32	3	100	30	SEOOW	125	15	76	34	5
		L 4545 123 7A	Duplex Outlet Box w/GFCI (F)*	12	3.32	3	45	14	SJEOOW	125	20	29	13	1
		L 70075 123 7A	Duplex Outlet Box w/GFCI (F)*		3.32	3	75	23	SEOOW	125	20	72	33	5
	QS	L 70100 123 7A	Duplex Outlet Box w/GFCI (F)*		3.32	3		30	SEOOW	125	20	76		5
		L 4545 123 7B	Duplex Outlet Box	12		3			SJEOOW		20	29		1
SP.		L 4050 163 9	Triple Tap		1.33	3			SJEOOW		13	26		1
	QS \	L 4545 123 9	Triple Tap		3.32	3			SJEOOW		15	28		1
(UL) LISTED US L 4545 123 9G		L 70075 123 9	Triple Tap		3.32	3		23	SEOOW		15	71	32	5
0		L 70100 123 9	Triple Tap		3.32	3		30	SEOOW	125	15	75	34	5
Cord Options		L 4545 123 9G	Triple Tap w/GFCI(F)		3.32	3			SJEOOW		15	29		1
-	1		Triple Tap w/GFCI(F)		3.32	3	75		SEOOW	125	15	72		5
#3 - Single Receptacle			Triple Tap w/GFCI(F)			3	100		SEOOW	125	15	76		5
Single 15 AMP with clamp type strain relief for both 16 AWG and 12 AWG cord. NEMA 5-15R		is designed to protect for overloads; this is the	ther tight applications of from line-to-ground shock ha e function of the fuse or circu s are pulled at more than 45°	izards. uit brea	The Gro aker. Ref	und Faul erence pa	lt Circ	uit Int	errupter doe	s not pr	otect aga	inst s	hort ċi	rcuits
+3A - Single Receptacle			s are pariou at more than 43	, 300	payo 71.									

Flying Lead Model with	Model		Co	r d Spe	cifica	atio	ns	Volts/	Volts/	Ship Weig		Size Index
Cord	No Cord	AWG	i mm²	# Cond	ft	m	Туре	Amps	Amps	lbs	kg	#
L 4050 163 X	L 4000	16	1.33	3	50	15	SJEOOW	125/13	220/6.5	22	10	1
	L 4100	16	1.33	4	40	12	SJEOOW	125/13	220/6.5	22	10	1
L 4545 123 X	L 4500 🎹	12	3.32	3	45	14	SJEOOW	125 / 20	220/10	22	10	1
	L 5000	10	5.27	3	35	11	SO	125 / 30	220/15	29	13	2
	L 5400	12	3.32	3	35	11	SJEOOW	125/13	220/6.5	25	11	2
L 5550 123 X	L 5500	12	3.32	3	50	15	SEOOW	125/20	220/10	35	16	3
L 70075 123 X	L 70075	12	3.32	3	75	23	SEOOW	125/20	220/10	69	31	6
L 70100 123 X	L 70100	12	3.32	3	100	30	SEOOW	125/20	220/10	73	33	6
L 5550 124 X		12	3.32	4	50	15	SEOOW		600/16	44	20	3
L 70100 124 X	L 70100 124	12	3.32	4	100	30	SEOOW		600/16	75	34	6
L 5750 103 X	L 5700	10	5.27	3	50	15	SEOOW	125/30	220/15	37	17	4
	L 7000 💵	6	13.3	4	35	11	SOOW		220/45	41	19	**
L 7050 104 X		10	5.27	4	50	15	SEOOW		600/20	65	29	**
For indoor non-we out cord. **Refer to i								It 60 HZ sing	le phase. *W	eight o	f mode	el with-

Single 20 AMP. NEMA 5-20R **#3B - Twist Lock Connector** Single 20 AMP with twist lock connector. NEMA L5-20R #4 - R.V. Plug Male rubber plug used with recreational vehicles (RV's).

#7/7A/7B - Duplex Outlet Box Duplex outlet box with flip-top lid. GFCI protection on #7 and 7A. #9/9G - Triple Tap Molded triple tap. GFCI protection

on #9G only. X - Flying Lead Bare cord or cable endings and

conduit box.

Power and Light Cord Reels | Series L 4000 / L 5000 / L 7000 / L 70000

	Model	Cord		Cor	d Spec	ifica	atior	IS	Volts	Amps	Ship Wei		Size Index
	with Cord	Ending	AWG	i mm²	# Cond	ft	m	Туре	10100	ranpo	lbs	kg	#
	L 4035 163 1	*Incandescent	16	1.33	3	35	11	SJTOW	125	13	23	10	1
+ CA	L 4050 163 1	*Incandescent	16	1.33	3	50	15	SJTOW	125	13	27	12	1
	L 4035 A 163 5**	*Incandescent	16	1.33	3	35	11	SJEOOW	125	13	25	11	1
	L 4050 A 163 5**	*Incandescent	16	1.33	3	50	15	SJEOOW	125	13	28	13	1
	L 5245 A 163 6X**	Fluorescent	16	1.33	3	45	14	SEOOW	125	0.3	39	18	2
	L 4035 162 2	Fluorescent	16	1.33	2	35	11	SJTOW	125	0.3	25	11	1
	L 4050 162 2	Fluorescent	16	1.33	2	50	15	SJTOW	125	0.3	26	12	1
	L 4035 163 8	Fluorescent Light and Outlet	16	1.33	3	35	11	SJTO	125	10	25	11	1
	L 4050 163 8	Fluorescent Light and Outlet	16	1.33	3	50	15	SJTO	125	10	27	12	1
	L 4035 163 10	LED	16	1.33	3	35	11	SJTOW	125	13	26	12	1
	L 4050 163 10	LED	16	1.33	3	50	15	SJTOW	125	13	28	13	1
	For indoor non-weathe	r tight application	s only	. *Incand	lescent b	ulb 75	5 watt	max Series	4000	and 1.50)00 mc	dels I	II listed

at 125 Volt 60 HZ single phase. **Models equipped with automatic on/off switch that activates power. **NOTE:** Swing brackets should be used if cords are pulled at more than 45°. Reference page 4 for guide arm positions.

- ✓ Compact for critical space requirements
- ✓ Durable abrasion and corrosion resistant bakedon powder coat finish
- ✓ All models supplied with cord are complete with a 5 foot pigtail and threeprong plug (except flying lead reels)
- ✓ Wall, ceiling or bench mount
- ✓ Adjustable cord stop
- ✓ Engineered for industrial use



	σοι.α ομειομε	
	 #1 - Incandescent Light Single receptacle tool tap Push-through switch, metal grounded guard 	
	 #2 - Fluorescent Light Durable shock absorbing lamp holder Shatter-resistant tube with switch 	
	 #5 - Incandescent Light Rubber handle with vinyl-coated cage w/o switch or receptacle Automatic on/off switch at reel guide arm Complies with NEC #511-3, f., portable lighting equipment; meets OSHA requirements 	Ø.516 (4) Places
	 #6 - Fluorescent Light Explosion proof 13 watt fluorescent hand lamp Automatic on/off switch at reel guide arm Suitable for Class 1, group C and D locations Note: Reel is not explosion-proof. 	
	 #8 - Fluorescent Light 120 V - 15 Amp receptacle in-line on lamp handle Scratch guard protects lamp cover 	
	 #10 - LED Light Two ultra high intensity 4-watt LEDs; single 3-watt end spot light Polycarbonate shatter-resistant light tube In-line tool tap, NEMA 5-15R configuration maximum 12 Amp draw 	(4) PLACES
Available Options	Mounting Brackets See page 47	Replace Bumper

Cord Ontions

	D	imensi	ions -	Size In	dex
		Ę	5	(6
		in	mm	in	mm
	A	20 ¹ /4	514	20 ¹ /4	514
B	B	19 ³ /4	502	19 ³ /4	502
516 - C Places	C	7 ¹³ /16	198	7 ¹³ /16	198
	D	37/8	98	37/8	98
	F	113/4	298	12 ¹ /2	318
	-				

			Din	nensio	ons -	Size I	ndex		
		1		2	2	3	3	4	L .
		in	mm	in	mm	in	mm	in	mm
	A	12 ⁷ /8	327	14 ³ /8	365	175/8	448	175/8	448
B	B	12 ⁵ /8	321	14 ¹ /4	362	16 ³ /4	425	16 ³ /4	425
	C	8	203	9 ³ / ₄	248	9 ³ / ₄	248	9 ³ /4	248
	D	2 ¹ /2	64	2 ¹ / ₂	64	2 ¹ / ₂	64	2 ¹ / ₂	64
	Е	9 ³ /8	239	10 ¹ /2	267	10 ¹ / ₂	267	12 ¹ /2	318
	F	1 ³ /4	44	21/8	54	21/8	54	21/8	54









Models listed with an icon can ship same day upon request when the order is received by 11:30 AM Eastern Time for quantities of 10 or fewer.

Indiana Warehouse

🕦 Indiana & California Warehouses

California Warehouse

🝁 Canadian Warehouse



Large Frame Cable Reels | Nordic Series CR

High Capacity Cable Reels Nordic Series CR2400/CR3100 for 3-conductor service



Series CR2400 - Direct crank rewind or chain and sprocket drive powered by A.C. or D.C. electric motor or compressed air motor. An adjustable spring drag device is used to brake the reel.

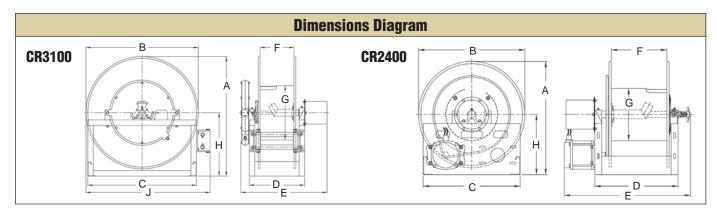
Series CR3100 - Powered by a rugged spring protected by a tamperproof housing, a rachet mechanism locks on payout of cable, but is easily disengaged with a pull to provide rewind.

Cable rollers: Series CR3100 models supplied with a 4-way roller guide assembly. Roller guide supplied with Series CR2400 models at extra cost. Roller position must be specified. If not specified, bottom wind will be supplied. Can be supplied or installed, consult manufacturer.

Note: A cable stop should be used to prevent damage to rollers and to permit adjustment of free cable length.



Many more sizes, from standard components, available on request. Consult manufacturer.



Gauge / No. of Conductors		16/3	14/3	12/3	10/3	8/3				Sp	pecif	icati	ons -	Cabl	e Ca	pacit	y an	d Ree	el Din	nensi	ons	
Cable O.D.	in mm	.375 10	.530 13	.580 15	.705 18	.750 19	1.000 25	1.250 32	1.500 38			"E	" dime	nsion b	ased o	n three	condu	ctor slip	o ring			
Model				Cal	ole Le	ngth				Est. Weight		A	В	B PWR	C	D	E	E PWR	F	G	H	J
Spring Driven Re	els																					
CR3100-23-4	ft	85	85	100	100	90				92 LB	in	24.5	23		21	9	18		4	15	13	26
013100-23-4	m	26	26	30	30	27				42 KG	mm	622	584		533	229	457		102	381	330	660
CR3100-25-4	ft	95	100	100	100	100				97 LB	in	26.5	25		21	9	18		4	15	14	27
0113100-23-4	m	29	30	30	30	30				44 KG	mm	673	635		533	229	457		102	381	356	686
CR3100-31-4	ft	120	120	130	130	130				118 LB	in	33	31		30	9.25	19		4	20	17.5	34.5
GN3100-31-4	m	37	37	40	40	40				54 KG	mm	838	787		762	235	483		102	508	445	876
Hand Crank / Mo	tor D	riven	Reels																			
CR2400-23-12	ft	1900	930	775	520	430	240	155	105	72 LB	in	24.5	23	23	21	18	29	29	12	11.25	13	
GN2400-23-12	m	579	283	236	158	131	73	47	32	33 KG	mm	622	584	584	533	457	737	737	305	286	330	
CR2400-31-8	ft	2700	1350	1100	750	660	360	185	135	79 LB	in	32.5	31	31	24	14	25	25	8	11.25	17	
0112400-31-0	m	823	411	335	229	201	110	56	41	36 KG	mm	826	787	787	610	356	635	635	203	286	432	

Model numbers are representative. Final part number assigned upon quote.

Built to order, not returnable.

Heavy Duty Cord and Cable Storage Reels

Hand Crank, Bevel Crank & Motor Driven

Keep long lengths of expensive electrical cord off the ground and out of harm's way with Reelcraft's expanded Series 30000 line, which includes cable storage reels and live power cord. The reels are designed to handle long lengths of 10/3, 12/3 and 16/3 cable.

Reelcraft's Series 30000 storage reels and live power cord reels are constructed of heavy gauge steel and are assembled with vibrationproof, self-locking fasteners to ensure assembly integrity. They undergo a five-stage cleaning process and are individually powder-coated for the highest quality, corrosion-resistant paint adhesion. Suited for indoor, non weather-tight applications only.

Cord/Cable Storage Reels

Cord and cable storage reels are used for storage, unwinding, and winding of conductive cord/cable. The reel is not intended to be live and the power source must be disconnected while reeling/de-reeling to avoid twisting the wires. Series 30000 cable storage reels are available in hand crank only.

Live Power Cord Reels

Live power cord reels have collector rings that allow the reel to wind/unwind the cord/cable with live current without twisting the wires. Live reels offer the advantage of using a reel as an effective piece of operating equipment rather than a simple device for the storage of cable or cord. Series 30000 live power cord reels are available in direct hand crank, bevel gear crank or electric motor-driven rewind.

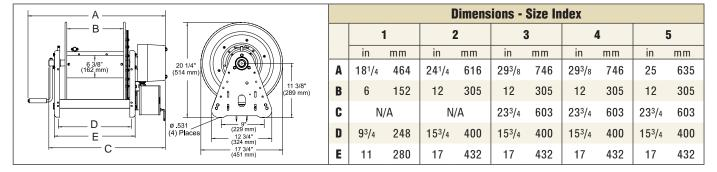


Cable not included



LE312 123 12D





Model without Cable	Drive Type		Cord S	specificat	ions		Volts	Amps	Ship Wei		Size Index
		AWG	mm²	# Cond.	ft	m			lbs	kg	#
CA30106-CS*	Hand Crank	10 12 16	5.211 3.131 1.0524	333	140 175 425	43 53 130	This real storage of intended	only. Not	37	17	1
CA30112-CS*	Hand Crank	10 12 16	5.211 3.131 1.0524	3 3 3	280 350 850	86 106 260	This real storage of intended	only. Not	46	21	2
LB312 123	Bevel Crank	12	3.131	3	200	61	600	25	51	23	3
LB312 103	Bevel Crank	10	5.211	3	200	61	600	30	52	24	3
LC312 123	Hand Crank	12	3.131	3	200	61	600	25	50	23	4
LC312 103	Hand Crank	10	5.211	3	200	61	600	30	51	23	4
LE312 123 12D	Motor Driven**	12	3.131	3	200	61	600	25	68	31	5
LE312 103 12D	Motor Driven**	10	5.211	3	200	61	600	30	69	31	5

types other than SO, SOW, or SJO. Reel suited for indoor, non-weather tight applications only. *Power source must be disconnected while reeling/de-reeling. Through shaft on cable storage reels facilitates cable sizes up to .969" O.D. for other sizes, consult manufacturer. **All motor driven models are 12 V DC nonexplosion proof. Other motor options available upon request.

Models listed with an icon can ship same day upon request when the order is received by 11:30 AM Eastern Time for quantities of 10 or fewer. 🕦 Indiana & California Indiana Warehouse 🐴 California Warehouse



Warehouses

🝁 Canadian Warehouse

Available Options





Switches & Motors See page 48

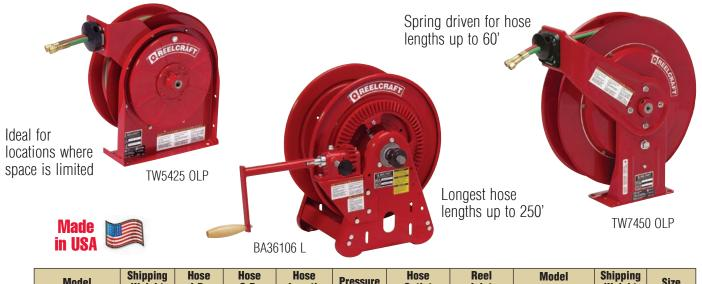


Replacement **Bumpers** See page 49





Complete Welding Series | Series TW / STW / BA



	Model with Hose		ight	1.0).	0.0).	Len	gth	Pres	sure	Outlet	Inlet	without hose	Wei		Size Index #
	WILLI HUSE	lbs	kg	in ı	mm	in r	nm	ft	m	psi	bar	in	in	& bumper	lbs	kg	muex #
	Oxygen / Acetyle	ne (on	nly) Ho	ose Re	els												
CA	TW5425 OLP	26	12	1/4	6	.530	13	25	8	200	14	9/16 - 18(F)	1/4 NPT(F)	TW5400 OLP	21	10	1
	STW3450 OLP	29	13	1/4	6	.530	13	50	15	300	21	9/16 - 18(F)	9/16 - 18(M)				See pg. 21
os 🌢	TW7450 OLP	50	23	1/4	6	.530	13	50	15	200	14	9/16 - 18(F)	1/4 NPT(F)	TW7400 OLP 🞮	42	19	2
	TW7460 OLP	55	25	1/4	6	.530	13	60	18	200	14	9/16 - 18(F)	1/4 NPT(F)	TW7400 OLP 🕵	42	19	2
	Series 30000 Han	d Crar	ık	1/4	6	.530	13	125	38	200	14	9/16 - 18(M)	1/4 NPT(F)	BA36106 L	50	23	4
	Series 30000 Han	d Crar	ık	1/4	6	.530	13	250	76	200	14	9/16 - 18(M)	1/4 NPT(F)	BA36112 L	57	26	5
	Welding Gas - Ox	ygen /	/ Acet	ylene	, Maj	pp, Pro	pane	e, Natu	ral an	d Fuel	Gas	(T-Grade) Hose	e Reels				
	TW5425 OLPT	26	12	1/4	6	.530	13	25	8	200	14	9/16 - 18(F)	1/4 NPT(F)	TW5400 OLPT	22	10	1
QS*	TW7450 OLPT	50	23	1/4	6	.530	13	50	15	200	14	9/16 - 18(F)	1/4 NPT(F)	TW7400 OLPT	43	20	2
	TW7460 OLPT	55	25	1/4	6	.530	13	60	18	200	14	9/16 - 18(F)	1/4 NPT(F)	TW7400 OLPT	43	20	2
🔹 💁	TW84100 OLPT	101	46	1/4	6	.530	13	100	30	200	14	9/16 - 18(F)	9/16 - 18(M)	TW84000 OLPT	81	37	3
QS.	TW86075 OLPT	99	45	3/8	10	.625	16	75	23	200	14	9/16 - 18(F)	9/16 - 18(M)	TW86000 OLPT	86	39	3
	Acetylene and fuel gas (r	ed) inlet	1/4" FP	PT / oxyc	ien (gr	een) inlet	1/4" F	PT. 9/16-	-18 mod	els abov	e are B	size. Acetylene/fuel	gas side has a LH	thread and the oxygen si	de has a	RH thr	ead. Models

supplied less hose have male outlets. Maximum temperature 150 °F (65 °C). Reference page 4 for guide arm positions.

Inlet Hose Assemblies

Part	Hose I.I).	Le	ngth	End Fittings	Pres	sure	Wei	ght	
Number	in mr	n	ft	m	in	psi	bar	lbs	kg	
Twin Weldin	ig Oxygen	/ace	etyle	ne only	(RM grade)					
S600100-2	1/4 dual	6	2	.61	9/16-18 LH/RH(F)	200	14	.70	.32	
S600100-4	1/4 dual	6	4	1.22	9/16-18 LH/RH(F)	200	14	1.12	.51	
S600100-6	1/4 dual	6	6	1.83	9/16-18 LH/RH(F)	200	14	1.90	.86	
Twin Weldin	ig Mapp, j	orop	ane	, natura	al and fuel gas (T-gra	ade)				
S601031-2	1/4 dual	6	2	.61	9/16-18 LH/RH(F)	200	14	.70	.32	
S601031-4	1/4 dual	6	4	1.22	9/16-18 LH/RH(F)	200	14	1.12	.51	
S601031-6	1/4 dual	6	6	1.83	9/16-18 LH/RH(F)	200	14	1.90	.86	
	Hose Inlet Connecting Sittings - Antional									

	Ho	se Inlet Connecting Fittings - Optional					
Mod	el No.	Inlet Connection Fittings					
90°	S300090	ACETYLENE B size 9/16 - 18 LH (M) x 1/4" NPT (M)					
90	S300091	OXYGEN B size 9/16 - 18 RH (M) x 1/4" NPT (M)					
	261371	OXYGEN B size 9/16 - 18 RH (M) x 3/8" NPT (M)					
Straight 261372 ACETYLENE/fuel gas - B size 9/16 - 18 LH (M) x 3/8" NPT (M)							
Hose supplied on oxygen/acetylene reels is twin-Siamese type meeting R.M.A. and C.G.A. type V.D., grade RM specifications.							

Hose Assemblies

Part Number). & .D.	Len	gth	Pres	sure	End Fittings	Wei	ght
	in	mm	ft	m	psi	bar	in	lbs	kg
Twin Weldi	ng O	xygen,	/acety	lene	only (RM g	rade) - LH	/RH(F)	
601032-25	1/4	6	25	8	200	14	9/16-18	6.5	3.0
601032-50	1/4	6	50	15	200	14	9/16-18	12.1	5.5
601032-60	1/4	6	60	18	200	14	9/16-18	13.3	6.0
601032-100	1/4	6	100	30	200	14	9/16-18	24.2	11.0
Twin Weldi	ng M	lapp, p	ropane	e, nat	ural ar	nd fue	l gas (T-gra	ide) - LH	/RH(F)
601031-25	1/4	6	25	8	200	14	9/16-18	6.5	3.0
601031-50	1/4	6	50	15	200	14	9/16-18	12.1	5.5
601031-60	1/4	6	60	18	200	14	9/16-18	14.4	6.50
601031-100	1/4	6	100	30	200	14	9/16-18	24.2	11.0
Caution: Be sure Misapplication can maximum tempera	result	in serio	Jus opé	erator	injury. I	lote:	Advise produ		andled,

NOTE: Reels without hose, Series TW5400 OLP(T), TW7400 OLP(T), TW84000 OLPT and TW86000 OLPT are U/L listed #70H2.

Models listed with an icon can ship same day upon request when the order is received by 11:30 AM Eastern Time for quantities of 10 or fewer. 🕦 Indiana & California SA) California Warehouse

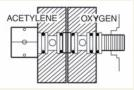
Indiana Warehouse

Warehouses

Complete Welding Series | Series TW / STW / BA

Features

- ✓ Designed to improve safety in the work area with an increase in productivity and efficiency
- ✓ Full flow shaft swivels
- ✓ Independent dual swivel body manufactured from aluminum and hard-coated for wear resistance assures positive separation of gases due to its unique design
- ✓ Double-sealed, O-rings prevent leakage
- ✓ Swivel body and inlet are both permanently identified with machined groves on the acetylene side to assure proper installation
- ✓ Durable abrasion and corrosion resistant baked-on red powder-coated finish
- ✓ Reel frame, spool and drum are fabricated of heavy gauge steel
- ✓ Temperature operating range: 20 °F / -29 °C to +250 °F / +120 °C



Dual swivel is an exclusive Reelcraft design

Independent dual swivel body

manufactured from aluminum and hard coated for wear resistance. Assures positive separation of gases due to its unique design.

Double-sealed, special molded O-rings prevent leakage. Swivel body and inlet are both permanently identified with machined grooves on the acetylene side to assure proper installation. Available with TW5000 and TW7000 series reels. Lighter weight for hose lengths up to 50'

> STW3450 OLP *See page 21 for additional details. Made in Australia





"T" Grade Fuel Gas Reels

"T" grade hose reels are used for a wide variety of gases such as mapp gas, propane gas, natural gas and fuel gases. When ordering any welding hose reels you must specify the type of gas being used. To order "T" grade reels, add a suffix "T" to the TW models. Example - TW5425 OLPT.

		Serie	s 500)0 / 7 () 000	8000	0	r/
		1		2	2	3	3	'
		in	mm	in	mm	in	mm	
	A	14 ³ /8	365	201/4	514	25 ³ /8	645	6 5/8 170 m
	В	125/8	321	19 ³ /4	502	24	610	6/1
B	C	9 ³ /4	248	77/8	200	10	254	
	D	2 ¹ / ₂	64	37/8	98	6	152	D
	Ε	6	152	7 ³ /8	187	12 ¹ /4	311	
reels have four ⁵ /1	6" (8	mm) dia	ameter i	mountin	g holes			

A B B C C D C C C C C C C C C C C C C C C

	Sei	ries 31	0000	
	4	1	Ę	5
	in	mm	in	mm
A	155/8	397	215/8	550
B	6	152	12	305
C	9 ³ /4	248	15 ³ /4	400
D	11	280	17	432
Overa		n with cr	nounting ank hand	

removed is 17³/4" (451 mm).

Available B Options S

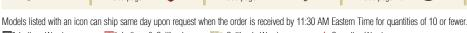




Replacement Bumpers See page 49







Indiana Warehouse

ø 516 (4) Places

Series 5000 r

Indiana & California
 Warehouses

🕬 California Warehouse

🛶 Canadian Warehouse



Welding Cable Reels | Series CEA / WC

Shown with

included)

electrode, clamp

and cable (not



CEA30006

Hand Crank / Spring Retractable Cable Welding Reels Series CEA / WC

Made

- Designed to improve safety in the work area with an increase in efficiency and productivity
- Cable reels have a current path through a continuous 400 or 700 AMP, 90 V DC (maximum) rated enclosed slip ring

WC7000

- Welding cable reels store work lead or electrode lead, up to #2/0, safely and effectively when not in use. Each lead requires a separate reel. When welding also refer to ANSI/Asc Z 49.1
- · Stores cable when not in use, eliminating tangled, kinked welding cables
- Maintains proper bend radius of cables, providing longer cable life
- Keeps work area and vehicles better organized, resulting in better space utilization

Features - Hand Crank Reels

- ✓ All-bolted heavy gauge steel construction provides long life and ease of use and maintenance.
- \checkmark Manual drum lock prevents spool from turning when not in use preventing unwanted pay out of cable.

	Di	mensi	ons - S	Size Ir	ıdex
		1	I	2	2
		in	mm	in	mm
	A	20 ¹ /4	514	25 ³ /8	645
	В	19 ³ /4	502	24	610
	C	77/8	200	10	254
	D	37/8	98	6	152
	Ε	13 ¹ /4	337	15 ⁵ /8	397

Caution:

WC80001

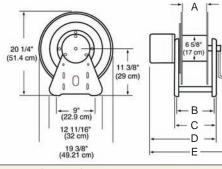
If cable reels are to be used for extended periods of time. unwind all cable from reel to prevent heat build-up. For indoor non weather-tight applications only.

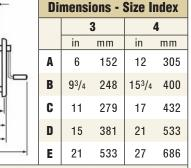
Available Options





Ν





Four 1/2" (12.7 mm) diameter mounting holes.

	Model				(able	Size						Ship	nina	Size
	without cable &	#2 (34	mm²)	#1 (42	mm²)	#1 (54n	/0 nm²)	#2 (67 n	·	#3 (85n	8/0 nm²)	Amps	Wei		Index #
	bumper	ft	m	ft	m	ft	m	ft	m	ft	m		lbs	kg	
QS	CEA30006	300	91	250	76	200	61	150	46			400	46	21	3
	CEA30012	500*	152	500*	152	400	122	300	91			400	54	24	4
QS	WC7000			50	15	50	15	50	15			400	58	26	1
	WC80001			75	23	75	23	75	23			400	102	46	2
	WC80002			100	30							400	104	47	2
EW	WCH80001									75	23	700	102	46	2
	*May exceed ma Reference page			0		or mos	t weldir	ig appli	cations	NOTE	: Each	cable requ	uires sep	parate r	eel.

Models listed with an icon can ship same day upon request when the order is received by 11:30 AM Eastern Time for quantities of 10 or fewer. Indiana Warehouse 🝁 Canadian Warehouse 🕦 Indiana & California California Warehouse

Warehouses

Customer Service: 1.855.634.9109

All Other Calls: 1.800.444.3134

Multiple Configurations | Safe-T-Reel Series

Hand Crank Reels Up to 150' fuel gas Up to 200' 12/3 cable

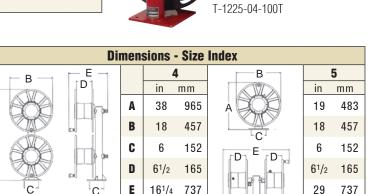


Ideal for applications where space, weight and flexibility are key, these reels are designed for manual winding of air/water/fuel gases hose, electric cord and welding cable. Versatile in function, select configurations to suit specific needs. Safe-T-Reels offer trouble-free management of large capacities of hose or cord.

Model without cable	AMP	Reel Capacity		Cable		Shipping Weight		Size Index
		ft	m	AWG	Cond	lbs	kg	#
Single Power Cal	ble - 3	Cond	ucto	r				
T-1535-003	30	150	45	8	3	18.5	5	1
T-1535-083-100*	33	100	30	8	3	50	23	1
T-1535-103-200*	24	200	61	10	3	81	37	1
T-1535-123-100*	25	100	30	12	3	46	21	1
T-1535-123-200*	20	200	61	12	3	71	32	1
*Includes cable.								

	Model without hose		ose D.	Ho: O.I		Re Capa		Pres	sure		ping ight	Size Index
	without hose	in	mm	in	mm	ft	m	psi	bar	lbs	kg	#
	Single Spool Air/\	Nater	Hose	Reels	Max	imum	Temp	erature	150 °F	(65 °(C)	
	T-1115-08	1/2	13	.844	21	150	46	300	21	18	8	1
	T-1116-08	1/2	13	.844	21	250	76	300	21	22	10	3
	T-1117-12	3/4	19	1.188	30	50	15	250	17	18	8	1
	T-1118-12	3/4	19	1.188	30	75	23	250	17	22	10	3
	Single Spool Oxy	jen/A	cetyle	ne T-Gi	ade S	eals	Maxi	mum T	empera	ature 1	50 °F	(65 °C)
4	T-1225-04	1/4	6	.530	13	150	45	200	14	19	9	2
	T-1225-04-100T*	1/4	6	.530	13	100	30	200	14	44	20	2
	T-1226-06	3/8	10	.625	16	100	30	200	14	19	9	2
	*Includes hose.											

	Model without	AMP	Re Capa		Ship Wei		Size Index
	cable		ft	m	lbs	kg	#
	Single Weldir	ng Cable	600 V	/, 2/0 C	able		
	T-1460-0	250	200	61	32	15	2
	Dual Side-by-	Side We	elding (Cable (2) 600	V, 2/0	Cable
CA	T-2462-0	250	200	61	51	23	5
	Dual Stacked	Weldin	g Cabl	e (2) 6	00 V, 2	/0 Cab	le
QS	T-2464-0	250	200	61	62	28	4
	Dual Side-by-	Side Po	wer Ca	ble/Ai	r Hose		
	T-2735-2-0*	35	200 150	61 45	40	18	5
	*Air hose side has *	1/2" (12.7m	nm) inlet.				



737

16¹/4

Caution: Compressed air hoses should not be converted to oxygen service. Compressed air hoses are often contaminated with an oil coating, which can react explosively when oxygen is introduced. Oxygen/Acetylene cannot be combined with welding cable or power cord. Note: Models listed are without hose and/or cable except where listed. Weights listed above are actual product weight without packaging materials. Safe-T-Reels are available with cable or hose and in various combinations. Please consult Reelcraft customer service for additional information.

С

С

Four 1/2" (12.7 mm) diameter mounting holes.

Models listed with an icon can ship same day upon request when the order is received by 11:30 AM Eastern Time for quantities of 10 or fewer.

Indiana Warehouse

🕦 Indiana & California Warehouses

California Warehouse

🝁 Canadian Warehouse

Dimensions - Size Index E 1 2 3 D in mm in mm in mm A 19 483 19 483 483 19 В 18 457 457 457 18 18 C 6 152 6 152 6 152 D 6¹/₂ 165 165 121/2 165 **6**¹/2 15³/4 401 E. 16¹/₄ 412 21³/₄ 552 С Four 1/2" (12.7 mm) diameter mounting holes.





Stacked combinations T-2464-0

Customer Service: 1.855.634.9109 All Other Calls: 1.800.444.3134

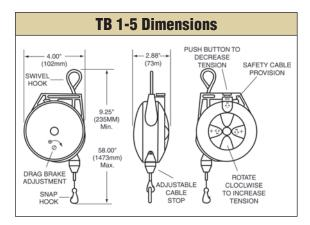


29

737

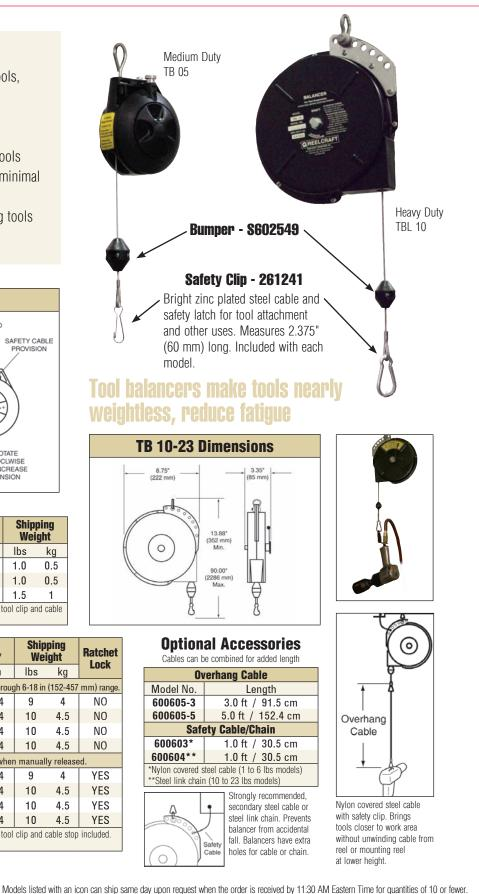
Top Five Benefits

- 1. Balances the weight of assembly tools, making them nearly weightless
- 2. Reduces operator fatigue
- 3. Improves safety and ergonomics
- Increases productivity by keeping tools positioned for immediate use with minimal operator motion
- 5. Reduces tool damage by preventing tools from being accidentally dropped



Model	Min - Max Load				Ship Wei	
	lbs	kg	ft	m	lbs	kg
TB 01	0.0 - 1.5	0.0 - 0.7	6	1.8	1.0	0.5
TB 03	1.5 - 3.0	0.7 - 1.4	6	1.8	1.0	0.5
TB 05	3.0 - 5.0	1.4 - 2.3	6	1.8	1.5	1
	iths listed are "a ed. Maximum te				ool clip ai	nd cable

	Model		• Max ad		able igth*	Ship Wei		Ratchet Lock
		lbs	kg	ft	m	lbs	kg	LUCK
	Constant	Pull Reels	• may be adjusted	l to bala	nce throug	jh 6-18 in	(152-457	mm) range.
şW)	TB 10	5.0 - 10	2.3 - 4.5	8	2.4	9	4	NO
şW)	TB 12	8.0 - 12	3.6 - 5.4	8	2.4	10	4.5	NO
şW)	TB 15	10 - 15	4.5 - 6.8	8	2.4	10	4.5	NO
	TB 23	16 - 23	7.2 - 10.4	8	2.4	10	4.5	NO
	Reels wit	h Ratchet L	. ock - retract to	ool upw	ard wher	n manual	ly release	ed.
	TBL 10	5.0 - 10	2.3 - 4.5	8	2.4	9	4	YES
	TBL 12	8.0 - 12	3.6 - 5.4	8	2.4	10	4.5	YES
	TBL 15	10 - 15	4.5 - 6.8	8	2.4	10	4.5	YES
	TBL 23	16 - 23	7.2 - 10.4	8	2.4	10	4.5	YES
		ns listed are "act mperature 150 °l	ive" or "working" F (65 °C).	cable. S	Safety tool	clip and o	cable stop	included.



Indiana Warehouse

Indiana & California Warehouses California Warehouse

ehouse 🛛 👾 Canadian Warehouse

B

N/A

N/A

2.375 60.4

2.0625 27

25.4

.203" (4) Places

> .250" (4) Places

Note: A hose bumper should be used with the four-way roller hose guide

assemblies to prevent damage to rollers and nozzles. See chart on page 49.

in mm

1

Model

HR1057

HR1059

HR1145

S270109

600168

HR1057 / HR1059



HR1145



S270109 / 600168

Additional Accessories

	340° Pivot Base	For Reel Series	Part #				
	Aligns reel to the direction of hose or cord run. May be mounted with	RT / 4000 / 5000 / 5005 / 7000	600608				
600608	reel upright or hanging. Weight 10 Ibs (5 kg). Note: Use if hoses or	80000 / D80000 / 30006	600801				
	cords are pulled at more than 45°.	30012	600801-12				
600992	Wall-Mounted Universal	For Reel Series	Part #				
000992	Swing Bracket Bracket will pivot approximately	RT	600992				
	180°. All steel construction with a	4000 / 5000	600993				
	durable baked on powder coat finish. Weight 6 lbs (3 kg).	RT / 4000 / 5000 / 5005 / 7000	600626				
600626	Note: Use if hoses or cords are pulled at more than 45°. Note: Not for overhead mounting.	80000 / D80000 / DP5000 / DP7000	600980				
600295	Top Mounting Channels and Beam Clamps 600370 Top channel and beam clamps - for one reel 600295 Top channel and beam clamps - for two reels For mounting Series 7000 reels to an I-beam or overhead support. Mounting channels can be mounted end to end to mount three or more reels. To permit the mounting of Reelcraft Series RT, 4000, 5000, 5005 and electric cord reels on mounting channel, an adaptor assembly must be used (#600230).						
600230	600230 Adaptor Assembly Used with top channels and beam c	lamps only.					

Roller Guide Assemblies

Dimensions

D

3.125 79.4

79.4

69.9

204

130

.312" (4) Place #600168

(4) Place #\$27010

in mm

3.125

2.75

8

5.125

E

1.6875 42.9

42.9

54.1

127

102

c

in mm

1.6875

2.125

5

4

C

79.4

79.4

95.3

305

130

in mm

3.125

3.125

3.75

12

5.125



Spools and blocks are chrome-plated to resist corrosion and abrasion. Rollers speed handling and reduce wear on hose. All painted parts are finished with durable abrasion resistant baked-on powder coat. Delrin bearing surfaces give a quiet operation with minimum wear and all features combine to give trouble-free maximum service life.

For the special UHMW composite rollers, add a "U" at the end of the part number. (Example: S600693-1U)



F

1.6875 42.9

1.6875 42.9

79.4

267

102

in mm

3.125

10.5

4

0

b

	e Reel ol Size	Bottom Wind Roller bracket assembly	Top Wind Roller bracket assembly	Multi Position Roller bracket assembly						
in	mm	model number	model number							
Serie	Series 30000 - Four Way Rollers									
6	152	S600693-1	S600692-1	S600533-1						
12	305	S600693-2	S600692-2	S600533-2						
18	457	S600693-3	S600692-3	S600533-3						
22	559	S600693-4	S600692-4	S600533-4						
28	711	S600693-5	S600692-5	S600533-5						
Serie	es 3000	0 - Three Way	Rollers							
6	152	S602132-1	S602133-1							
12	305	S602132-2	S602133-2							
18	457	S602132-3	S602133-3							
22	559	S602132-4	S602133-4							
28	711	S602132-5	S602133-5							
Bottom wind and top wind may be used with all models except bevel crank. Multi position may not be used on models with a chain guard or Series 37000 reels.										

Roller Hose Guide Assemblies

Hose O.D.

in (mm)

.603 (16) - .906 (23)

.250 (6.4) - .625 (15.9)

.603 (16) - .906 (23)

.900 (23) - 2.00 (50.8)

.900 (23) - 1.38 (35)

These four-way roller guide assemblies are

for use with reels on cabinet door openings

and for similar locations where sharp edges

may cut or damage the hose. The four-way design permits pulling or retracting hose at

any angle. Model S270109 has nylon rollers

mounted on an 11 gauge steel frame with

pre-drilled mounting holes.

Weight

.34 .15

5.39 2.44

1.75 .34

lbs kg

.25 .12

.25 .12

4

mm

22.3

15.9

50.8

133.4

44.5

in

0.875

0.625

2

5.25

1.75



Reel Accessories | Switches / Motors

Operating Switches

Part No.	Specification	Use with
		motor
Push Butt	on Switch	
S600870	115/230 V AC, 10 AMP fuse	S260430
600811	12/24 V DC, up to 1/3 HP, breaker and relay	S260409, 260450
S600808	600811 switch with bracket, 12/24 V DC	S260409, 260450
600869	12/24 V DC, up to 2/3 HP	S260583, S260626
260424	Momentary contact with rubber cap, 12/24 V DC, non-explosion proof	Any DC motor
260425	Momentary contact, class 1 group D, for 115/230 V AC rewind motor. May also be used with solenoid for 12 or 24 V DC.	Any explo- sion proof motor
Speed Co	ntrol Switch	
600871	115/230 V AC, 10 AMP	S260430
600866	12/24 V DC	S260409, S260583, 260450, S260626
Push Butt	on Switch with Speed C	Control
S600872	115/230 V AC, 10 AMP fuse, adjustable speed control	S260430
600873	115/230 V AC, 10 AMP fuse, forward/reverse adjustable speed control	
600867	DC, 25 AMP, up to 1/3 HP	S260409
600868	DC, 40 AMP circuit breaker, up to 2/3 HP	S260583

Switch Accessories

Part No.	Specification	
Circuit B	eaker	
S260422	40 AMP, use with DC electric rewind motors, manual reset button must be pressed firmly to reset	S260422
Starting S	olenoid	S260426
S260426	12 V DC for activation of motor	4 4
370018	24 V DC for activation of motor	
Mounting	Bracket	000500
260532	Combination for circuit breaker, solenoid and starting switch	260532
Junction	Box	6 9
370200	For explosion proof motor	370200

Rewind Motors

Reels are equipped with electric or compressed air motors to drive chain and sprocket rewind mechanisms.

Part No.	Specification
Electric N	Aotors
S260409	Reversible type, 12 V DC 1/3 HP
260450	Reversible type, 24 V DC 1/4 HP
Explosion	Proof Electric Motors
S260430	Reversible type, single phase, explosion proof, Class 1 Group D Division 1, 115 V AC 0.40 HP. An explosion proof, Class I Group D junction box is available for wiring A.C. motors - #370200
S260626	24 V DC 2/3 HP. Electric motor reversible type. Explosion proof.
S260583	12 V DC 2/3 HP. Electric motor reversible type. Explosion proof.
Hydraulic	Motor
370066	1021 RPM, 668 lb-in, 2400 psi, 2.2 in ³ intermittent 1800 psi continuous.
Air Motor	S
260428	4 AM delivers up to 1 ¹ /2 HP, 1/4" NPTF (F) inlet.
260429	6 AM delivers up to 4 HP, 1/2" NPTF (F) inlet.

Additional Accessories

Part No.	Specification	
Chain Shr	ouds	
S600518	Optional chain shroud for Series 30000 and Series 1200 reels.	
S261746	Optional chain shroud for Series 2400, 3700 and 3900 reels.	S261746
Control V	alves	
260454	Pneumatic on/off flow control valve assembly, 1/4" NPTF (F) inlet and outlet to be used with 4 AM compressed air motors. We also recommend using a filter, regulator, and lubricator with compressed air motors.	260454
260455	Same as above with 3/8" NPTF (F) inlet and outlet, to be used with 6 AM motors.	260455

*Reference reelcraft.com for detailed specifications.

Reel Accessories | Bumpers / Inlet Assemblies

Adjustable Hose Bumpers

Adjustable hose bumpers are solid molded rubber assuring a long life and nonslip grip. Hose bumpers allow the desired length of hose to be permanently stored outside the reel. Hose bumpers are included on the reels purchased with hose. Reels purchased without hose do not include the hose bumper. When ordering, advise the part number, reel model and the hose I.D. and O.D. **NOTE: To order hose bumper with stainless steel hardware, change part number prefix from HR to HS.**

with stanness steer hardware, change part humber prenx nom mit to no.											
For Dool Corioo	Part	Hose O.D. (dia A)	Hose	I.D.	Dia. B	-С-Е	Dia	. D	We	ight	B B
For Reel Series	Number	in (mm)	in	mm	in	mm	in	mm	lbs	kg	
4000 / 5000 / RT400 / 3100 6000 / L4500 / L5000 / DP	1-HR1004-A	.438 (11)625 (16)	1/4	6	21/2	64	1 ¹ /4	32	.24	.10	← c =>
4000 / 5000 / D8000 / RT400 RT600 / 6000	1-HR1004	.625 (16)749 (19)	3/8	10	21/2	64	1 1/4	32	.25	.11	
7000 / 80000 / E8000 / 3100 RT800 / 5000 / D80000 / DP	1-HR1004-3	.625 (16)749 (19)	3/8	10	3	73	1 ¹ /4	32	.24	.10	
5000 / A5005 / 7000 / 80000 D8000 / E8000 / RT800 / DP	2-HR1004-3	.750 (19) - 1.05 (27)	1/2 or 3/8	13 or 10	3	73	1 ¹ /4	32	.23	.10	
7000 / 8000 / D8000 / 80000 GC7000 / F7000 / F80000 / L7000 / DGM	3-HR1004-3	1.06 (27) - 1.38 (35)	3/4	19	3	73	1 ¹ /4	32	.32	14	8-HR1004-3
TW5000 / TW7000 / 3100T TW80000 /TWD80000	8-HR1004-3	.530 (13) twin	1/4 twin	6	3	73	1 ¹ /4	32	.24	.10	
TH80000 / TW80000 / 3100T TH7000 / TW8000	600521	.680 (17) twin	3/8 twin	10	31/2	89	2	51	.45	.20	6.
3100T / 4800T / TH80000	600522	.810 (21) twin	1/2 twin	13	3 ¹ /2	89	2	51	.49	.22	
D9000 / E9000 / 3100 / 4800	2-HR1005	.750 (19) - 1.05 (27)	1/2	13	3 ¹ /2	89	2 ⁷ /8	73	.95	.43	
D9000 / E9000 / FE9000 / 3100 / 4800 / SD	3-HR1005	1.06 (27) - 1.38 (35)	3/4	19	31/2	89	2 ⁷ /8	73	.95	.43	
D80000 / D8000 / D9000 / E9000 / FD9000 / FE9000 / 3100 / 4800 / SD	4-HR1005	1.39 (35) - 1.55 (39)	1	25	31/2	89	27/8	73	.81	.36	4-HR1005
FE9500 / FF9500 / 4800	S600547-1	1.55 (39) - 1.75 (44)	1 ¹ /4	32	33/4	95	2 ⁷ /8	73	.70	.31	
FE9600 / FF9600 / 4800	S600547-2	1.75 (44) - 2.03 (52)	1 ¹ /2	38	33/4	95	2 ⁷ /8	73	.57	.25	

Inlet Hose Assemblies

A flexible hose connection must be used between the hose reel inlet and the source of supply to prevent possible misalignment and binding or warranty is void. Please furnish the following information when ordering: Part number, product and pressure to be handled. Other sizes available as well. **NOTE:** Swivel fittings are recommended to protect hose during installation.

other elected arallal											
Part	Hose	e I.D.	Hose	0.D.	Le	ngth	End Fittings	Pres	sure	Wei	ight
Number	in	mm	in	mm	ft	m	in	psi	bar	lbs	kg
Low Pressure	Air and w	vater - PV	C nylon b	oraid							
S601024-2	3/8	10	.600	15	2	.61	3/8 x 3/8 NPT(M)	300	21	.54	.24
S601020-2	1/2	13	.750	19	2	.61	1/2 x 1/2 NPT(M)	300	21	.70	.32
S601026-2	3/4	19	1.075	27	2	.61	3/4 x 3/4 NPT(M)	250	17	1.50	.68
S601034-3	3/4	19	1.075	27	3	.91	3/4 x 3/4 NPT(M)	250	17	1.72	.78
S601026-7	3/4	19	1.075	27	7	2.13	3/4 x 3/4 NPT(M)	250	17	3.00	1.36
S601027-2	1	27	1.375	35	2	.61	3/4 x 1 NPT(M)	250	17	1.72	.78
S601027-5	1	27	1.375	35	5	1.52	1 x 1 NPT(M)	250	17	3.25	1.47
Medium Pressu	ire Oil a	ind petrol	eum fluid	s - 100 F	R1T on	e wire br	aid				
S32-260043	3/8	10	.710	18	2	.61	3/8 x 3/8 NPT(M)	2250	155	1.00	.45
S17-260043	1/2	13	.850	22	2	.61	1/2 x 1/2 NPT(M)	2000	138	.91	.41
S39-260043	1/2	13	.850	22	5	1.52	1/2 x 1/2 NPT(M)	2000	138	2.00	.91
High Pressure	Chassis	grease - [.]	100 R2T 1	two wire	braid						
S17-260044	1/4	6	0.580	15	2	.61	1/4 x 1/4 NPT(M)	5000	345	.75	.34
S14-260044	3/8	10	0.730	19	2	.61	3/8 x 1/2 NPT(M)	4000	276	.83	.38



2-HR1004-3

600521

S17-260043



Replacement Hose Assemblies Partial List

Devt	ID	0 0	Lonath	Drocourc	End Eittinge	Wet
Part Number	I.D.	0.D.	Length		End Fittings	Wgt.
	in	in	ft	psi	in - NPT(M)	lbs
Low Pressure					np 150 °F (65 °	
S601001-20	1/4	.475	20	300	1/4 x 1/4	2.60
S601001-25	1/4	.475	25	300	1/4 x 1/4	3.00
S601001-35	1/4	.475	35	300	1/4 x 1/4	3.20
S601001-50	1/4	.475	50	300	1/4 x 1/4	5.00
S601013-15	3/8	.600	15	300	1/4 x 1/4	3.10
S601013-25	3/8	.600	25	300	1/4 x 1/4	4.50
S601013-35	3/8	.600	35	300	1/4 x 1/4	4.70
S601013-50	3/8	.600	50	300	1/4 x 1/4	6.00
S601013-100	3/8	.600	100	300	1/4 x 1/4	11.00
S601014-40	3/8	.600	40	300	1/4 x 1/2	6.00
S601017-50	3/8	.600	50	300	1/4 x 1/2	6.00
S601017-70	3/8	.600	70	300	1/4 x 1/2	7.90
S601014-100	3/8	.600	100	300	1/4 x 1/2	15.00
S601015-15	3/8	.600	15	300	3/8 x 1/2	3.00
S601015-50	3/8	.600	50	300	3/8 x 1/2	6.50
S601015-75	3/8	.600	75	300	3/8 x 1/2	8.00
S601015-100	3/8	.600	100	300	3/8 x 1/2	14.00
S601021-30	1/2	.750	30	300	3/8 x 1/2	6.30
S601021-35	1/2	.750	35	300	3/8 x 1/2	7.40
S601021-50	1/2	.750	50	300	3/8 x 1/2	10.50
S601022-35	1/2	.750	35	300	1/2 x 1/2	6.50
S601022-50	1/2	.750	50	300	1/2 x 1/2	10.50
S601035-75	1/2	.750	75	300	1/2 x 1/2	13.70
S601022-100	1/2	.750	100	300	1/2 x 1/2	18.00
S601026-20	3/4	1.075	20	250	3/4 x 3/4	5.90
S601026-25	3/4	1.075	25	250	3/4 x 3/4	7.70
S601026-30	3/4	1.075	30	250	3/4 x 3/4	9.00
S601026-40	3/4	1.075	40	250	3/4 x 3/4	12.00
S601026-50	3/4	1.075	50	250	3/4 x 3/4	15.00
S601026-75	3/4	1.075	75	250	3/4 x 3/4	18.75
S601026-100	3/4	1.075	100	250	3/4 x 3/4	22.60
S601026-150	3/4	1.075	150	250	3/4 x 3/4	37.00
S601026-200	3/4	1.075	200	250	3/4 x 3/4	58.00
S601027-30	1	1.375	30	250	3/4 x 1	13.50
S601027-40	1	1.375	40	250	3/4 x 1	17.70
S601027-45	1	1.375	45	250	3/4 x 1	20.00
S601027-50	1	1.375	50	250	3/4 x 1	21.80
Low Pressure	Fuel - 4					
S600160-1	3/4	1.188	25		3/4 x 3/4	17.50
S600160-4	3/4	1.188	35		3/4 x 3/4	24.50
S600160-2	3/4	1.188	50		3/4 x 3/4	35.00
S600160-3	3/4	1.188	75		3/4 x 3/4	52.50
S600451-2	1	1.500	2		1 x 1	1.70
S600451-35	1	1.500	35		1 x 1	30.00
S600451-50	1	1.500	50		1 x 1	42.00
Caution: Be sure wo				ot exceed abov		

Part	I.D.	0.D.	Length	Pressure	End Fittings	Wgt.
Number	in	in	ft	psi	in - NPT(M)	lbs
Medium Pres	siire	Oil/petro	leum flui	ds - 100 R1	T one wire braid	
	-		p 210 °F	· · · · · ·		7.00
S43-260043	1/4	.530	50	2750	1/4 x 1/4	7.90
S13-260043	1/4	.530	20	2750	1/4 x 3/8	3.20
S14-260043	1/4	.530	25	2750	1/4 x 3/8	4.00
S20-260043	1/4	.530	30	2750	1/4 x 3/8	4.70
S33-260043	1/4	.530	35	2750 2250	1/4 x 3/8	5.20
S15-260043 S12-260043	3/8 3/8	.710 .710	20 25	2250	3/8 x 3/8 3/8 x 3/8	4.90 6.00
S12-200043	3/8	.710	30	2250	3/8 x 3/8	7.10
S44-260043	3/8	.710	35	2250	3/8 x 3/8	8.00
S46-260043	3/8	.710	50	2250	3/8 x 3/8	10.20
S3-260043	3/8	.710	30	2250	3/8 x 1/2	11.70
S4-260043	3/8	.710	40	2250	3/8 x 1/2	9.60
S5-260043	3/8	.710	50	2250	3/8 x 1/2	10.40
S40-260043	1/2	.850	16	3250	1/2 x 1/2	7.40
S21-260043	1/2	.850	25	3250	1/2 x 1/2 1/2 x 1/2	8.40
S6-260043	1/2	.850	30	3250	1/2 x 1/2	8.90
S37-260043	1/2	.850	35	3250	1/2 x 1/2	9.00
S22-260043	1/2	.850	40	3250	3/8 x 1/2	22.00
S7-260043	1/2	.850	40	3250	1/2 x 1/2	11.70
S8-260043	1/2	.850	50	3250	1/2 x 1/2	14.10
S24-260043	1/2	.850	75	3250	1/2 x 1/2	22.00
S26-260043	3/4	1.120	30	1250	3/4 x 3/4	13.00
S27-260043	3/4	1.120	50	1250	3/4 x 3/4	22.20
S28-260043	3/4	1.120	75	1250	3/4 x 3/4	30.00
High Pressure		s grease -	100 R2T	2 wire braid.	Max temp 210 °F	(99 °C)
S6-260044	1/4	0.580	20	5000	1/4 x 1/4	5.20
S10-260044	1/4	0.580	25	5000	1/4 x 1/4	6.40
S7-260044	1/4	0.580	30	5000	1/4 x 1/4	7.70
S20-260044	1/4	0.580	35	5000	1/4 x 1/4	9.00
S8-260044	1/4	0.580	40	5000	1/4 x 3/8	10.20
S9-260044	1/4	0.580	50	5000	1/4 x 3/8	12.70
S13-260044	3/8	0.730	25	4800	1/4 x 1/4	9.70
S25-260044	3/8	0.730	25	4800	3/8 x 3/8	9.70
S3-260044	3/8	0.730	30	4800	1/4 x 3/8	10.72
S24-260044	3/8	0.730	35	4800	3/8 x 3/8	12.40
S26-260044	3/8	0.730	35	4800	3/8 x 1/2	12.40
S4-260044	3/8	0.730	40	4800	1/4 x 3/8	15.40
S5-260044	3/8	0.730	50	4800	1/4 x 3/8	19.20
S27-260044	3/8	0.730	50	4800	3/8 x 3/8	20.70
S19-260044	3/8	0.730	50	4800	3/8 x 1/2	20.90
S23-260044	3/8	0.730	75	4800	3/8 x 3/8	25.00
S18-260044	3/8	0.730	75	4800	3/8 x 1/2	26.60
S22-260044	3/8	0.730	100	4800	3/8 x 3/8	33.00
Caution: Be sure w					ive ratings. Misappl nandled, maximum	ication

can result in serious operator injury. **Note:** Advise product to be handled, maximum temperature and pressure fitting size or sizes when ordering.

Caution: Be sure working pressure required does not exceed above ratings. Misapplication can result in serious operator injury. **Note:** Advise product to be handled, maximum temperature and pressure fitting size or sizes when ordering.

Same Day Quick Ship Reels

The models listed below can be shipped same day upon request when the order is received by 11:30am Eastern Time (or 11:00am Toronto time for Canada) for quantities of 10 or fewer. Applied to North American orders only. Further restrictions may apply.

Г

Page	Model	CA	IN	CN	Size	Length
	Water Hose Reel	s				
9	4420 OLP	X	Х		1/4"	20'
8	RT425-OLP		Х		1/4"	25'
9	4425 OLP	Х	Х	Х	1/4"	25'
	AV5425 ELP		Х		1/4"	25'
8	RT435-0LP	X	Х	X	1/4"	35'
9	4400 OLP*		Х	X	1/4"	35'
9	4435 OLP	Х	Х	Х	1/4"	35'
8	RT450-OLP	Х	Х	X	1/4"	50'
9	5400 OLP*		Х	X	1/4"	50'
9	5450 OLP	X	X	X	1/4"	50'
	5450 OLPSW	V	Х		1/4"	50'
8	RT625-OLP	X	X	v	3/8"	25'
9	4600 OLP* 4625 OLP	X	X	X	3/8" 3/8"	25' 25'
8	4625 OLP RT635-OLP	X	X	X	3/8"	25 35'
9	5600 OLP*	X	~	^	3/8"	35'
9	5635 OLP	X	Х	Х	3/8"	35'
8	RT605-0LP*	X	X	~	3/8"	50'
8	RT650-OLP	X	X	Х	3/8"	50'
21	SGA3650 OLP		Х	X	3/8"	50'
9	5605 OLP*	Х	Х	X	3/8"	50'
9	5650 OLP	Х	Х	Х	3/8"	50'
10	7650 OLP	Х	Х	Х	3/8"	50'
11	DP5650 OLP	X	Х		3/8"	50'
11	DP7650 OLP	Х	Х		3/8"	50'
10	7600 OLP*	X	Х	X	3/8"	70'
10	7670 OLP	Х	Х		3/8"	70'
12	HD76075 OLP	Х	Х		3/8"	75'
12	HD76100 OLP	X	Х		3/8"	100'
13	81100 OLP	X	Х	X	3/8"	100'
8	RT825-OLP	X	X	V	1/2"	25'
9 8	A5825 OLP RT835-OLP	XX	X X	X	1/2" 1/2"	25' 35'
9	A5835 OLP	X	X		1/2"	35'
8	RT850-OLP	X	X	Х	1/2"	50'
9	A5850 OLP	X	X	X	1/2"	50'
10	7800 OLP*	X	X	X	1/2"	50'
10	7850 OLP	X	Х	X	1/2"	50'
10	7850 OLP121	Х	Х		1/2"	50'
10	7850 OLPSW57	Х	Х	Х	1/2"	50'
11	DP7850 OLP	X	Х	X	1/2"	50'
12	HD78050 OLP	X	Х		1/2"	50'
21	SGA3850 OLP		Х		1/2"	50'
12	HD78075 OLP		Х		1/2"	75'
13	82075 OLP	X	Х		1/2"	75'
13	82000 OLP*	X	X	X	1/2"	100'
13	82100 OLP	X	Х	Х	1/2"	100'
25	EA32112 L12D*	~	v		1/2"	200' 50'
21	SWA3850 OLP 7900 OLP*		X		5/8" 3/4"	25'
10 10	7900 OLP 7925 OLP	х	X		3/4 3/4"	25 25'
13	83000 OLP*		X	Х	3/4	50'
13	83050 OLP	Х	X	X	3/4"	50'
13	D83075 OLP	X	X		3/4"	75'
13	D84000 OLP*			Х	1"	50'
13	D84050 OLP	Х	Х	X	1"	50'
	ng Retractable Oi			leels		
9	5600 OMP*	Х			3/8"	30'
10	7600 OMP*			Х	3/8"	50'
10	7800 OMP*	Х	Х	Х	1/2"	50'
10	7850 OMP	Х	Х	Х	1/2"	50'
11	DP7850 OMP	Х	Х		1/2"	50'
12	HD78050 OMP	V	Х		1/2"	50'
13	82000 OMP*	X	V		1/2"	75'
13	82075 OMP	X	Х		1/2"	75'

	Model	CA	IN	CN	Size	Length
	ng Retractable Gr		Ho	se R		
10	7450 OHP	Х			1/4"	50'
10	7600 OHP*	Х			3/8"	50'
10	7650 OHP	Х	Х		3/8"	50'
11	DP7650 OHP	Х			3/8"	50'
13	81000 OHP*	Х			3/8"	100'
Spri	ng Retractable Fu		ose	Ree		
	UR7850 OLB	Х			1/2"	50'
	UR7850 OLB70	X			1/2"	50'
	UR7925 OLB	X			3/4"	25'
18	F7900 OLP*	X	Х		3/4"	25'
18	F7925 OLP	X	X		3/4"	25'
18	F83000 OLP*	X	~		3/4"	50'
18	F83050 OLP	X			3/4"	50'
-						
18	FD83000 OLP*	X	V	v	3/4"	75'
18	FD84000 OLP*	Х	Х	Х	1"	50'
18	FD84050 OLP	Х	Х		1"	50'
18	FD9400 OLPBW*	Х			1"	50'
18	FD9450 OLPBW	Х			1"	50'
18	FF9500 OLPBW*	Х			1 1/4"	50'
18	FF9600 OLPBW*	Х	Х		1 1/2"	50'
Stat	ic Discharge / Gro	undi	ng l	Reel		
18	G 3050	Х	X	Х		50'
18	G 3050 Y		Х			50'
18	G 3050 N	Х	Х			50'
18	GA3100 N	X	X	Х		100'
18	GHC3100 N	~	X	~		100'
	nless Steel Hose F				L	100
			5		2/0"	251
19	5600 OLS*	Х	V		3/8"	35'
19	LC607 OLS*		Х		3/8"	70'
19	LC800 OLS*		Х		1/2"	50'
19	7800 OLS*	Х	Х		1/2"	50'
19	HS18000 M*	Х			1/2"	200'
19	7800 OMS*	Х			1/2"	50'
Han	d Crank Pressure	Nas	<u>h Ho</u>	ose	Reels	
23	CT6050HN*		Х		3/8"	50'
23	CM6050HN*		Х		3/8"	50'
23	CT6100HN*	Х	Х		3/8"	100'
23	CM6100HN*		Х		3/8"	100'
22	H18006 M*	Х	Х		3/8"	100'
22	CA38106 M*		Х		3/8"	140'
23	CTJ6200HN*		Х		3/8"	200'
22	CA38112 M*	Х	X		3/8"	300'
	d Crank Air / Wate			Pool		500
	CU6050LN*	Х	X	X	3/8"	50'
23 23		^		^		
	CT6050LN*	v	X		3/8"	50'
23	CU6100LN*	Х	X		3/8"	100
23	CT6100LN*				3/8"	100'
04						
24	H16000*		Х		3/8"	300'
23	H16000* CU8050LN*		X X		3/8" 1/2"	50'
23 23	H16000* CU8050LN* CT8050LN*		X X X		3/8" 1/2" 1/2"	50' 50'
23 23 23	H16000* CU8050LN* CT8050LN* CU8100LN*		X X X X		3/8" 1/2" 1/2" 1/2"	50' 50' 100'
23 23 23 23	H16000* CU8050LN* CT8050LN* CU8100LN* CT8100LN*		X X X		3/8" 1/2" 1/2" 1/2" 1/2"	50' 50' 100' 100'
23 23 23 23 23 24	H16000* CU8050LN* CT8050LN* CU8100LN* CT8100LN* H18000*	X	X X X X X		3/8" 1/2" 1/2" 1/2"	50' 50' 100'
23 23 23 23	H16000* CU8050LN* CT8050LN* CU8100LN* CT8100LN* H18000* CA32106 L*	Х	X X X X X X	X	3/8" 1/2" 1/2" 1/2" 1/2" 1/2" 1/2"	50' 50' 100' 100'
23 23 23 23 23 24	H16000* CU8050LN* CT8050LN* CU8100LN* CT8100LN* H18000* CA32106 L* CA32112 L*		X X X X X	Х	3/8" 1/2" 1/2" 1/2" 1/2" 1/2"	50' 50' 100' 100' 200'
23 23 23 23 23 24 25	H16000* CU8050LN* CT8050LN* CU8100LN* CT8100LN* H18000* CA32106 L*	Х	X X X X X X		3/8" 1/2" 1/2" 1/2" 1/2" 1/2" 1/2"	50' 50' 100' 100' 200' 100'
23 23 23 23 24 25 25	H16000* CU8050LN* CT8050LN* CU8100LN* CT8100LN* H18000* CA32106 L* CA32112 L*	X X	X X X X X X	Х	3/8" 1/2" 1/2" 1/2" 1/2" 1/2" 1/2" 1/2" 1/2	50' 50' 100' 200' 100' 200' 200'
23 23 23 23 24 25 25 25 25 25	H16000* CU8050LN* CT8050LN* CU8100LN* CT8100LN* H18000* CA32106 L* CA32112 L* CA32118 L* CA32122 L*	X X X X	X X X X X X X	X X	3/8" 1/2" 1/2" 1/2" 1/2" 1/2" 1/2" 1/2" 1/2	50' 50' 100' 200' 100' 200' 325' 400'
23 23 23 24 25 25 25 25 25 25 25	H16000* CU8050LN* CT8050LN* CU8100LN* CT8100LN* CT8100LN* CA32106 L* CA32112 L* CA32112 L* CA32112 L* CA32122 L* CA33106 L*	X X X	x x x x x x x x x x x x x x x x x x x	Х	3/8" 1/2" 1/2" 1/2" 1/2" 1/2" 1/2" 1/2" 1/2	50' 50' 100' 200' 100' 200' 325' 400' 50'
23 23 23 24 25 25 25 25 25 25 25 24	H16000* CU8050LN* CT8050LN* CU8100LN* CT8100LN* CA32106 L* CA32112 L* CA32112 L* CA32118 L* CA32122 L* CA33106 L* H19000*	X X X X X	X X X X X X X X X X X X X X X X X X X	X X X	3/8" 1/2" 1/2" 1/2" 1/2" 1/2" 1/2" 1/2" 1/2	50' 50' 100' 200' 100' 200' 325' 400' 50' 90'
23 23 23 24 25 25 25 25 25 25 25 24 25	H16000* CU8050LN* CT8050LN* CT8100LN* CA32106 L* CA32112 L* CA32118 L* CA32122 L* CA33106 L* H19000* CA33112 L*	X X X X X X X	X X X X X X X X X X X X X X X X X	X X	3/8" 1/2" 1/2" 1/2" 1/2" 1/2" 1/2" 1/2" 1/2	50' 50' 100' 200' 100' 200' 325' 400' 50' 90' 100'
23 23 23 24 25 25 25 25 25 25 25 25 25 25 25 25 25	H16000* CU8050LN* CT8050LN* CT8100LN* CT8100LN* H18000* CA32106 L* CA32112 L* CA32118 L* CA32122 L* CA33106 L* H19000* CA33112 L* CA33112 L*	X X X X X X X X	X X X X X X X X X X X X X X X X X X X	X X X X	3/8" 1/2" 1/2" 1/2" 1/2" 1/2" 1/2" 1/2" 1/2	50' 50' 100' 200' 200' 325' 400' 50' 90' 100' 175'
23 23 23 24 25 25 25 25 25 25 25 25 25 25 25 25 25	H16000* CU8050LN* CT8050LN* CU8100LN* CT8100LN* H18000* CA32106 L* CA32112 L* CA32112 L* CA32122 L* CA32122 L* CA33106 L* H19000* CA33112 L* CA33112 L* CA33118 L*	X X X X X X X X X X X X	X X X X X X X X X X X X X X X X X X X	X X X X X	3/8" 1/2" 1/2" 1/2" 1/2" 1/2" 1/2" 1/2" 1/2	50' 50' 100' 200' 200' 325' 400' 50' 90' 100' 175' 100'
23 23 23 24 25 25 25 25 25 25 25 25 25 25 25 25 25	H16000* CU8050LN* CT8050LN* CT8100LN* CT8100LN* H18000* CA32106 L* CA32112 L* CA32118 L* CA32122 L* CA33106 L* H19000* CA33112 L* CA33112 L*	X X X X X X X X X X X X	X X X X X X X X X X X X X X X X X X X	X X X X X	3/8" 1/2" 1/2" 1/2" 1/2" 1/2" 1/2" 1/2" 1/2	50' 50' 100' 200' 200' 325' 400' 50' 90' 100' 175' 100'

-	Model	CA	IN	CN	Size	Length
	ng Retractable Pro	essu				
22	PW7600 OHP*		Х	Х	3/8"	50'
22	PW7650 OHP	X	X	Х	3/8"	50'
22	PW81000 OHP*	X	X	Х	3/8"	100'
24	d Crank Oil Hose F H18000 M*	X	S	1	1/2"	200'
24	CA32106 M*	X			1/2"	100'
25	CA32112 M*	X	Х	Х	1/2"	200'
	er & Light Cord R		Λ		1/2	200
36	LD2040 163 2		Х		16/3	40'
36	LD2030 163 9		Х		16/3	30'
36	LD2030 143 9		Х		14/3	30'
36	LG3050 163 8	Х	Х		16/3	50'
36	LG3050 143 9		Х		14/3	50'
36	LG3040 123 9	X	X	Х	12/3	40'
36	LH2080 143	Х	X		14/3	80'
36	LH3100*	v	Х	v	10/3	100'
39	L 4050 163 1 L 4035 163 3	X X	v	Х	16/3	50' 35'
38 38	L 4035 163 3 L 4050 163 3	X	XX	х	16/3 16/3	35 50'
38	L 4545 123 3	X	X	X	12/3	45'
38	L 5550 123 3	X	X	~	12/3	50'
38	L 70100 123 3	X	X		12/3	100'
38	L 4545 123 3A	Х	Х		12/3	45'
38	L 5550 123 3A	Х	Х		12/3	50'
38	L 70100 123 3A	Х	Х		12/3	100'
38	L 4545 123 7	Х	Х	Х	12/3	45'
38	L 5550 123 7	Х	X		12/3	50'
38	L 70100 123 7	Х	X		12/3	100'
38 38	L 4545 123 7A L 70100 123 7A	Х	X		12/3 12/3	45' 100'
38	L 4545 123 7B	^	X		12/3	45'
38	L 4050 163 9		X		16/3	50'
38	L 4545 123 9	Х	X		12/3	45'
38	L 4545 123 9G		Х		12/3	45'
39	L 4050 163 10		Х		16/3	50'
38	L 4545 123 X		Х		12/3	45'
38	L 4500*		Х		12/3	45'
38	L 7000*		Х		6/4	35'
	Welding Hose Re					
42	TW5425 OLP	Х	V		1/4"	25'
42	TW5425 OLPT		X		1/4"	25'
42 42	STW3450 OLP	v	Х		1/4"	50'
42 42	TW7400 OLP* TW7450 OLP	X X	Х	Х	1/4" 1/4"	60' 50'
42	TW7450 OLP	X	x	^	1/4	50'
42	TW84100 OLPT	X	X	Х	1/4"	100'
42	TW86075 OLPT	X	X		3/8"	75'
45	T-1225-04*	X			1/4"	100'
	ding Cable Reels					
44	CEA30006*	Х	Х		#2/0	150'
44	CEA30012*		Х		#2/0	300'
45	T-2462-0*	Х			#2/0	150'
45	T-2464-0*	X	X		#2/0	150'
44	WC7000*	Х	Х		#2/0	50'
	Balancers		V		0.15lb-	6'
46 46	TB 01 TB 03		X X		0~1.5 lbs 1.5~3 lbs	6'
40	TB 05		X		3~5 lbs	6'
40	TB 10		X		5~10 lbs	8'
40	TB 12		X		3~10 lbs 8~12 lbs	8'
46	TB 15		X		10~15 lbs	8'
46	TB 23		X		16~23 lbs	8'
46	TBL 10		Х		5~10 lbs	8'
46	TBL 12		Х		8~12 lbs	8'
46	TBL 15		Х		10~15 lbs	8'
46	TBL 23		Х		16~23 lbs	8'

*Without hose or cable IN: Indiana Warehouse **CA:** California Warehouse **CN:** Canadian Warehouse



North America and Corporate Headquarters

2842 E. Business Hwy 30 Columbia City, IN 46725 **Customer Service:** 855-634-9109 Ph: 800-444-3134 • Fax: 800-444-4587 Ph: 260-248-8188 • Fax: 260-248-2605 reelcraft@reelcraft.com www.reelcraft.com

Latin America and the Middle East

Thompson International, Inc. P.O. Box 12958, Ft. Wayne, IN 46866 Ph: 260-489-1685 • Fax: 260-489-0203 info@t-i-i.com www.reelcraft.com/latinamerica

Pacific Rim

P.O. Box 53776, Clark Freeport Zone Philippines 2023 Ph: +63 (45) 625-6624 Fax: +63 (45) 321-0643 rap@comclark.com **www.reelcraft.com/asia**

Europe

Unit 17 • Cronin Courtyard Weldon South Industrial Estate Corby • Northamptonshire NN18 8AG United Kingdom Ph: +44 (0) 1536 406999 Fax: +44 (0) 1536 406777 europe@reelcraft.com www.reelcraft.com/europe

China

Reelcraft Changzhou Co., Ltd. Building C, No. 229 HeHai West Road Changzhou, Jiangsu, China 213022 Ph: +86 (519) 8512 2391 ext. 8002 Fax: +86 (519) 8512 9309 rco@reelcraftchina.com www.reelcraftchina.com

Australia

PO Box 6463 BC, Blacktown NSW 2148, Australia Ph: +61 (2) 9621 8988 Fax: +61 (2) 9621 7688 sales@recoila.com **www.reelcraft.com**



Form **# 917-1097** 8/2016

